Connecticut Vaccination Summary

Ridgefield COVID-19 Task Force



Data downloaded from https://covid.cdc.gov/covid-data-tracker/#vaccinations

Thursday, June 17, 2021

Connecticut and US Vaccination Summary

Connecticut (as of Thursday June 17, 2021)	Cumulative	Daily
Doses Delivered	4,655,855	4,291
Doses Administered	4,276,700	14,995
Percent of Age 18+ Population Who Have Completed Vaccination	69.7%	
Connecticut Rank Among 50 States and DC	4	
Percent of Age 18+ Population Who Have Initiated Vaccination	77.7%	
Connecticut Rank Among 50 States and DC	4	
United States (as of Thursday June 17, 2021)	Cumulative	Daily
Doses Delivered	377,215,060	626,314
Doses Administered	314,969,386	1,325,967
Percent of Age 18+ Population Who Have Completed Vaccination	55.2%	

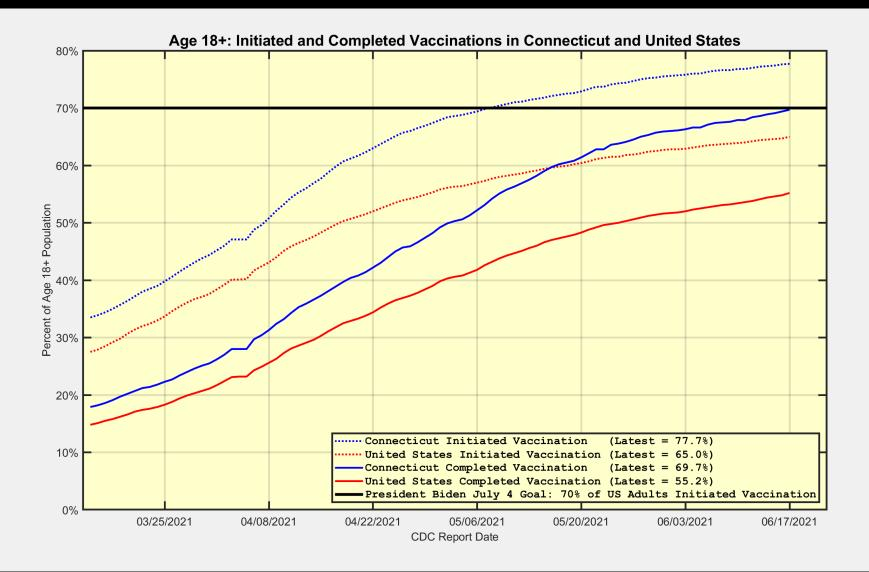
President Biden has set a goal for 70% of the US Age 18+ population to have Initiated Vaccination by July 4.

65.0%

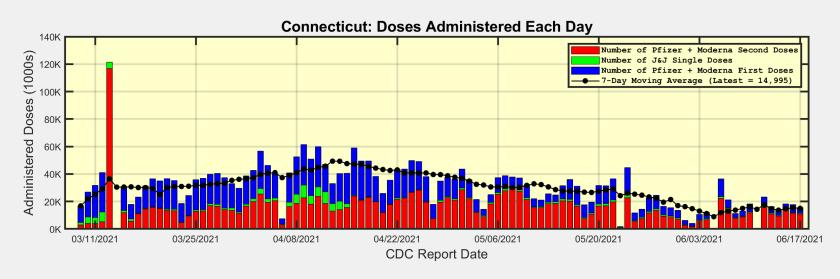
Percent of Age 18+ Population Who Have Initiated Vaccination

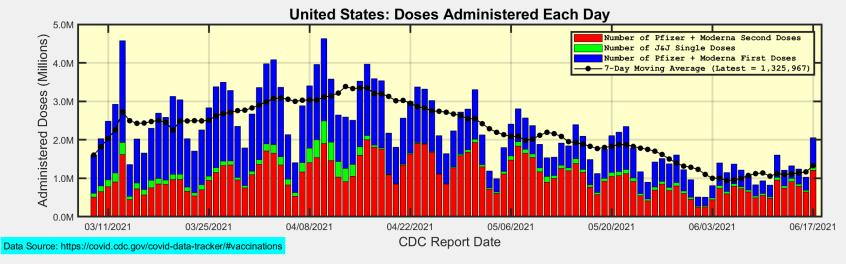


Connecticut and US: Age 18+ Initiated and Completed Vaccinations



Number of Doses Administered Each Day







Connecticut: First Doses are generally decreasing. Most people are returning for Second Doses.

