Ridgefield COVID Summary

Ridgefield COVID-19 Task Force



Data downloaded from https://data.ct.gov/browse?category=Health+and+Human+Services https://covid.cdc.gov/covid-data-tracker/#vaccinations

Friday, September 09, 2022

Ridgefield Summary

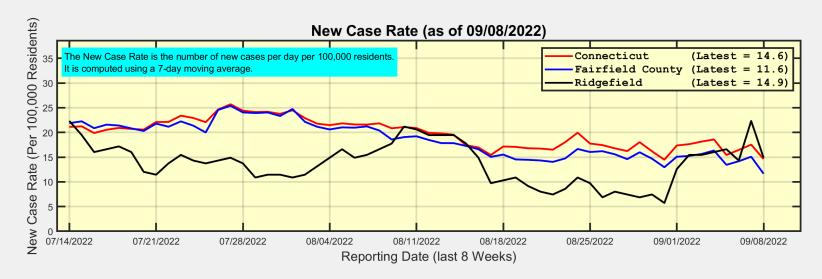
Ridgefield	Thursday 09/08/2022	Wednesday 09/07/2022
Number of New Cases Reported	2	16
New Case Rate (per 100,000 Residents)	14.9	22.3
New Test Rate (per 100,000 Residents)	75.6	96.2
Test Positivity	19.7%	23.2%
Fairfield County	Thursday 09/08/2022	Wednesday 09/07/2022
Number of New Cases Reported	124	177
New Case Rate (per 100,000 Residents)	11.6	15.1
New Test Rate (per 100,000 Residents)	138.1	144.1
Test Positivity	8.4%	10.5%
Currently Hospitalized	81	86
Data Source: https://data.ct.gov. This report reflects data reported to the State through Thursday 09/08/2022.		

The New Case Rate, New Test Rate, and Test Positivity are computed using 7-day moving averages.

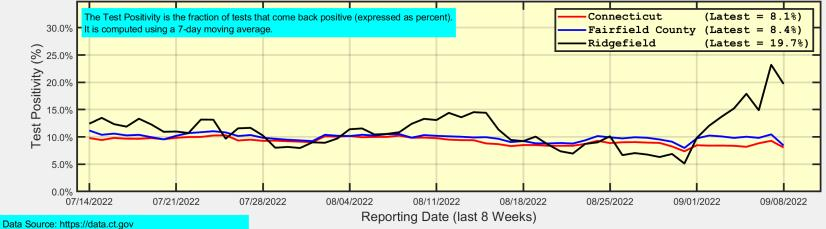
These data do not include Covid-19 tests administered at home and hence under-estimate the actual number of cases.



New Case Rates and Test Positivity for Connecticut, Fairfield County, and Ridgefield

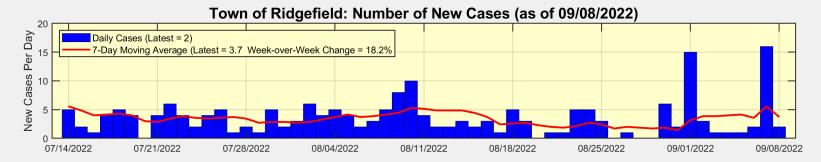


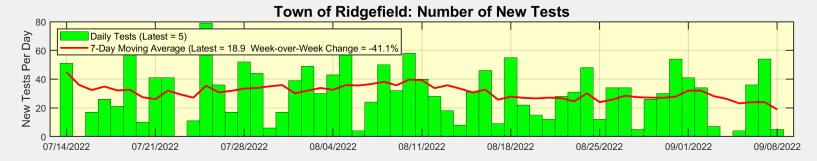
Test Positivity (as of 09/08/2022)



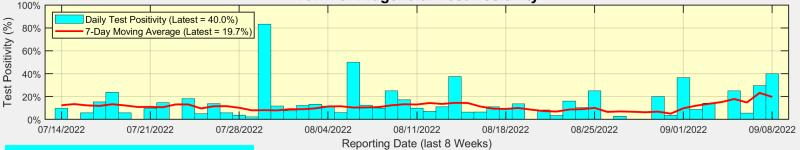


New Cases, New Tests, and Test Positivity for Ridgefield





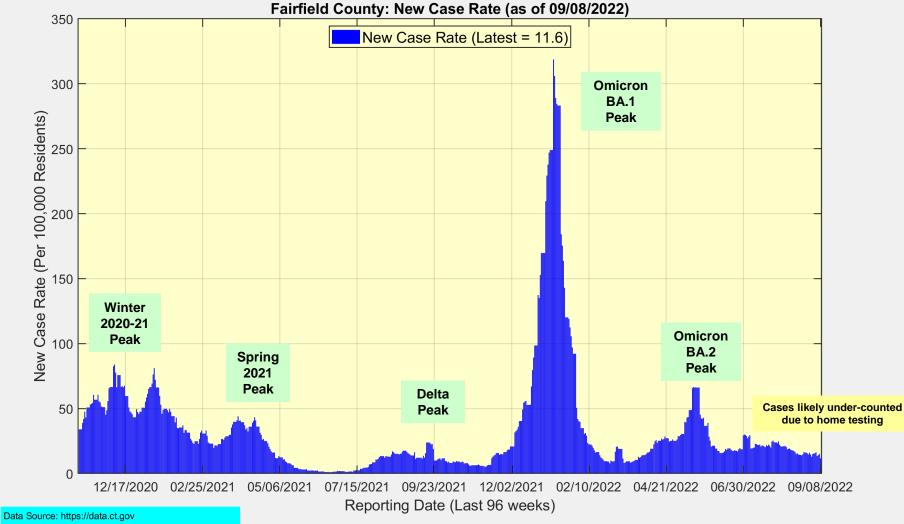
Town of Ridgefield: Test Positivity



Data Source: https://data.ct.gov Analysis by Rick Lawrence (Ridgefield COVID Task Force)

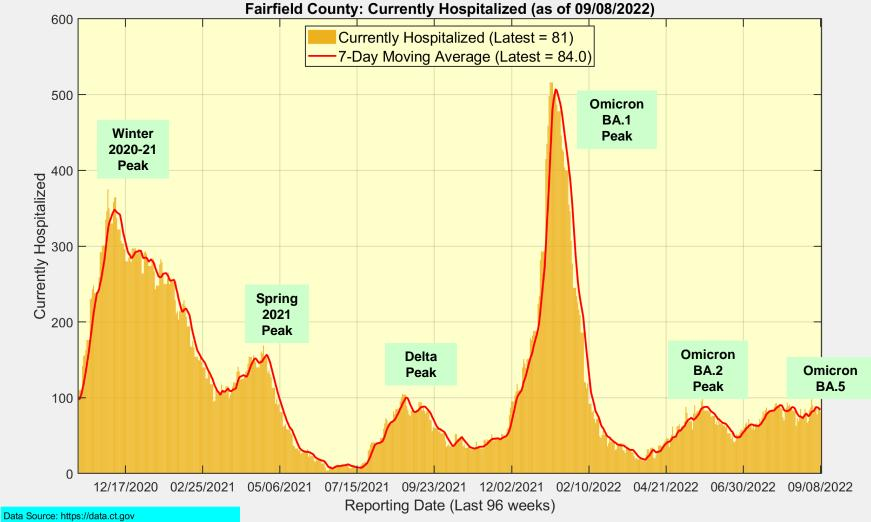


Fairfield County: New Case Rate



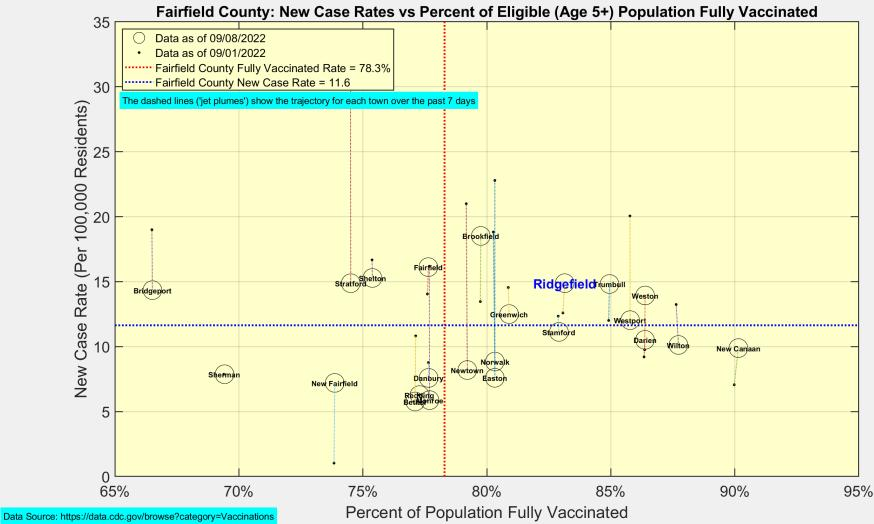


Fairfield County: Currently Hospitalized



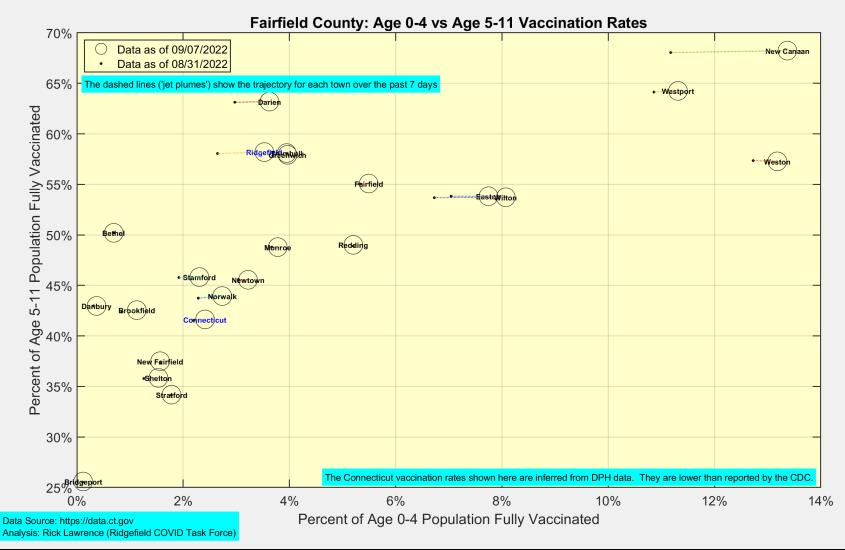


New Case Rates vs Vaccination Rates for Towns in Fairfield County





Child Vaccination Rates for Towns in Fairfield County





Latest Vaccination Rates for Ridgefield Residents

