Ridgefield COVID Summary

Ridgefield COVID-19 Task Force



Data downloaded from https://data.ct.gov/browse?category=Health+and+Human+Services https://covid.cdc.gov/covid-data-tracker/#vaccinations

Thursday, September 08, 2022

Ridgefield Summary

Ridgefield	Wednesday 09/07/2022	Tuesday 09/06/2022
Number of New Cases Reported	16	2
New Case Rate (per 100,000 Residents)	22.3	14.3
New Test Rate (per 100,000 Residents)	96.2	96.2
Test Positivity	23.2%	14.9%
Fairfield Country	Wednesday 00/07/2022	Tuesday 00/06/2022
Fairfield County	Wednesday 09/07/2022	Tuesday 09/06/2022
Number of New Cases Reported	177	187
-		
Number of New Cases Reported	177	187
Number of New Cases Reported New Case Rate (per 100,000 Residents)	177 15.1	187 14.2
Number of New Cases Reported New Case Rate (per 100,000 Residents) New Test Rate (per 100,000 Residents)	177 15.1 144.1	187 14.2 144.4

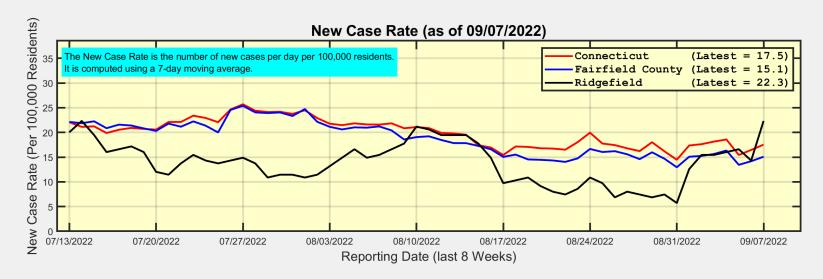
Data Source: https://data.ct.gov. This report reflects data reported to the State through Wednesday 09/07/2022.

The New Case Rate, New Test Rate, and Test Positivity are computed using 7-day moving averages.

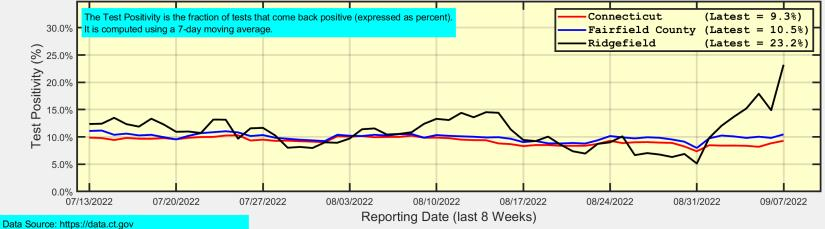
These data do not include Covid-19 tests administered at home and hence under-estimate the actual number of cases.



New Case Rates and Test Positivity for Connecticut, Fairfield County, and Ridgefield

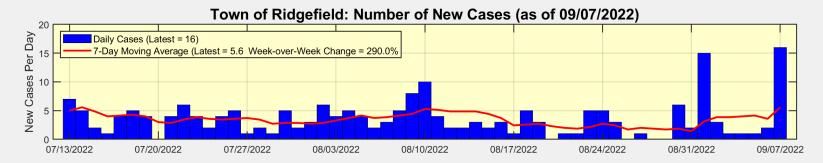


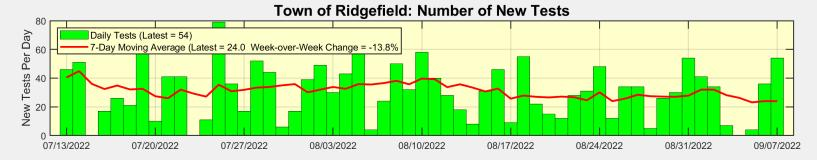
Test Positivity (as of 09/07/2022)



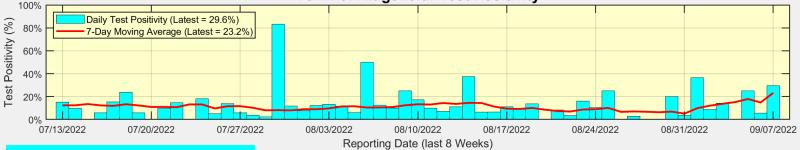


New Cases, New Tests, and Test Positivity for Ridgefield





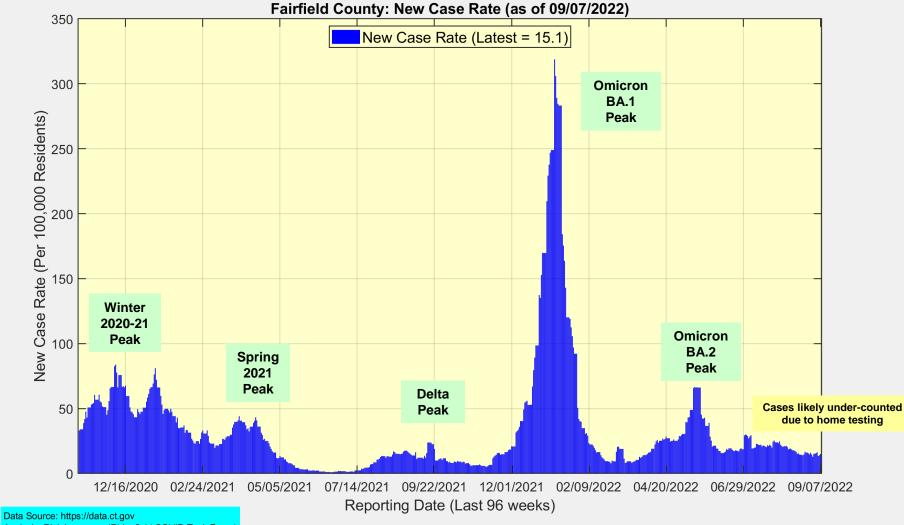




Data Source: https://data.ct.gov Analysis by Rick Lawrence (Ridgefield COVID Task Force)

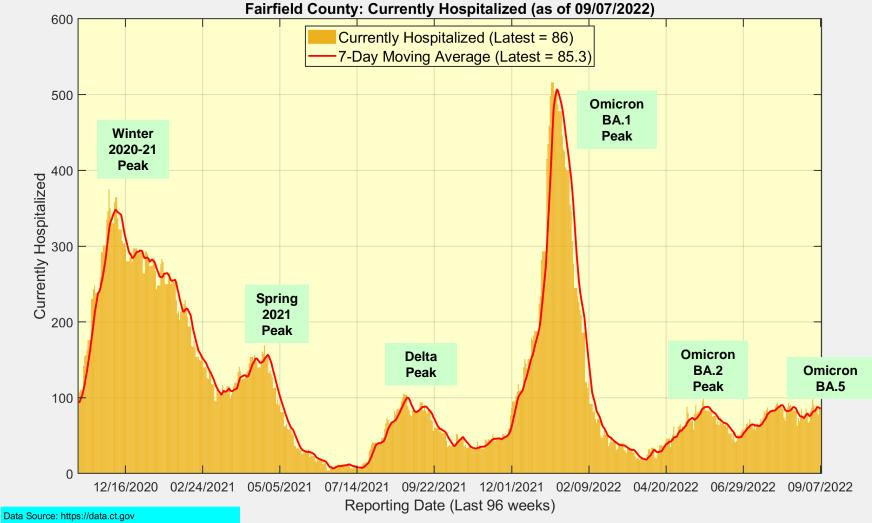


Fairfield County: New Case Rate



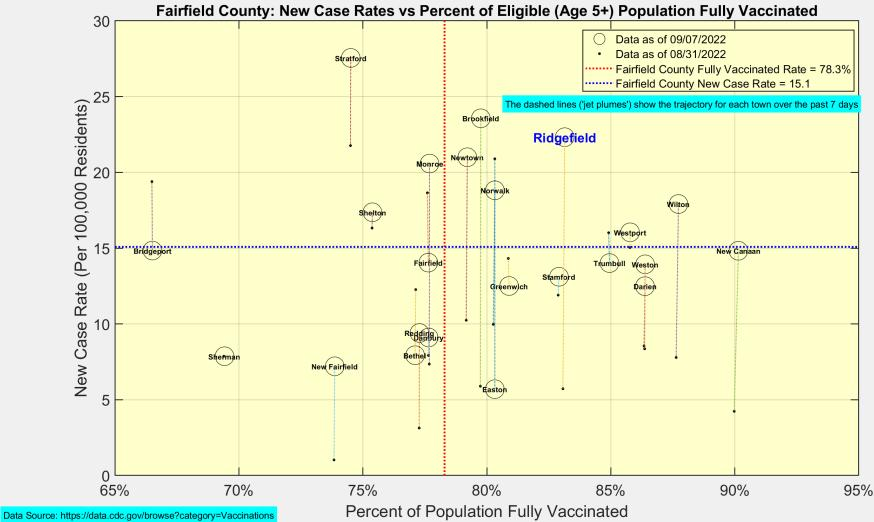


Fairfield County: Currently Hospitalized



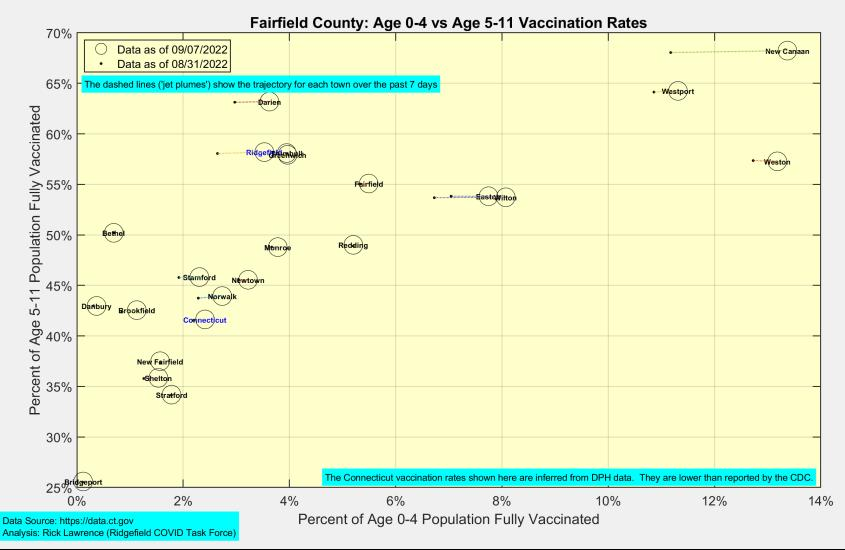


New Case Rates vs Vaccination Rates for Towns in Fairfield County





Child Vaccination Rates for Towns in Fairfield County





Latest Vaccination Rates for Ridgefield Residents

