# **Ridgefield COVID Summary**

#### **Ridgefield COVID-19 Task Force**



#### **Data downloaded from**

https://data.ct.gov/browse?category=Health+and+Human+Services https://covid.cdc.gov/covid-data-tracker/#vaccinations

Wednesday, September 07, 2022

#### **Ridgefield Summary**

| Ridgefield   | Tuesday 09/06/2022        | Monday 09/05/2022       |
|--|---------------------------|-------------------------|
| Number of New Cases Reported                                       | 2                         | 1                       |
| New Case Rate (per 100,000 Residents)                              | 14.3                      | 16.6                    |
| New Test Rate (per 100,000 Residents)                              | 96.2                      | 92.7                    |
| Test Positivity  | 14.9%                     | 17.9%                   |
|  |                           |                         |
|  |                           |                         |
| Fairfield County   | Tuesday 09/06/2022        | Monday 09/05/2022       |
| Fairfield County  Number of New Cases Reported                     | Tuesday 09/06/2022<br>187 | Monday 09/05/2022<br>54 |
| •  | ,                         | , , ,                   |
| Number of New Cases Reported                                       | 187                       | 54                      |
| Number of New Cases Reported New Case Rate (per 100,000 Residents) | 187<br>14.2               | 54<br>13.4              |

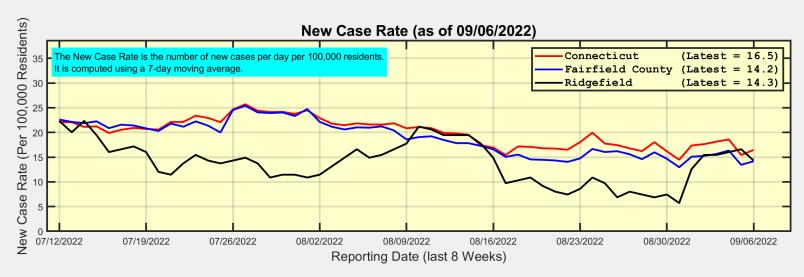
Data Source: https://data.ct.gov. This report reflects data reported to the State through Tuesday 09/06/2022.

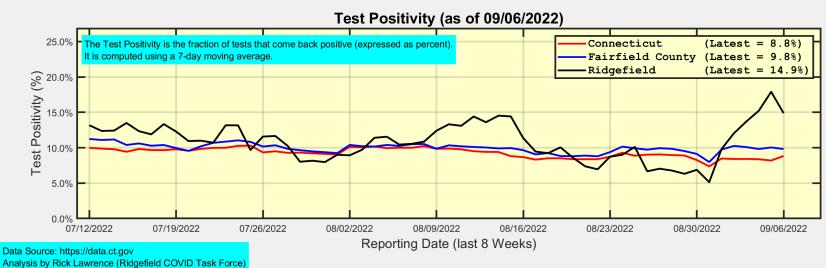
The New Case Rate, New Test Rate, and Test Positivity are computed using 7-day moving averages.

These data do not include Covid-19 tests administered at home and hence under-estimate the actual number of cases.

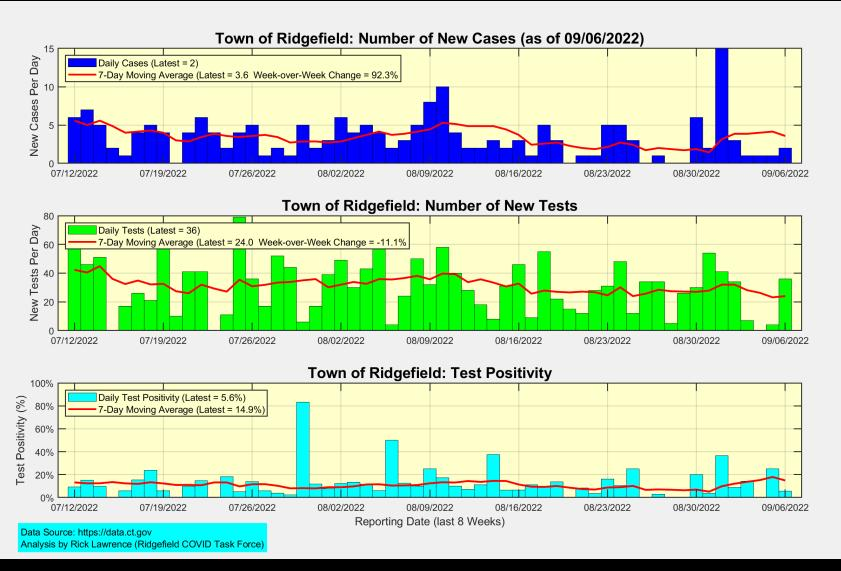


## New Case Rates and Test Positivity for Connecticut, Fairfield County, and Ridgefield



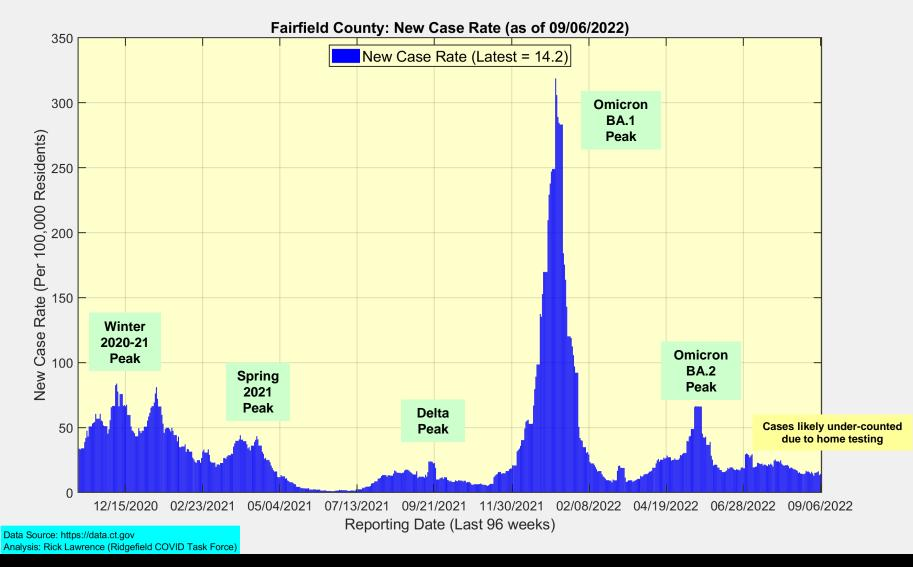


### New Cases, New Tests, and Test Positivity for Ridgefield



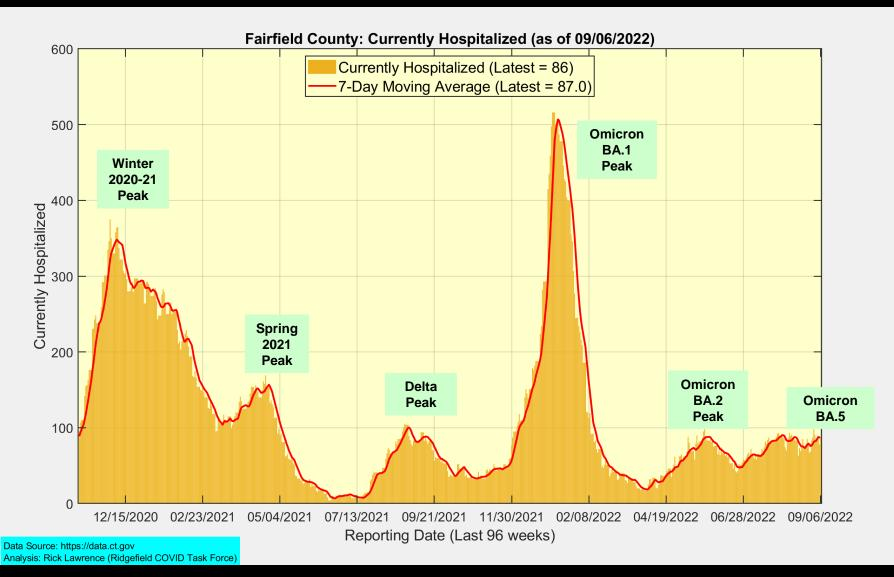


# **Fairfield County: New Case Rate**



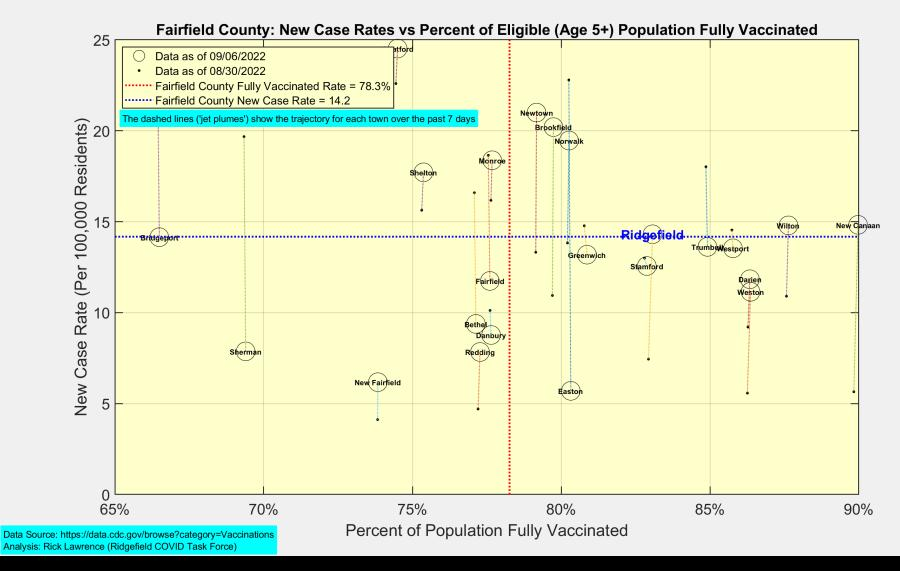


# **Fairfield County: Currently Hospitalized**



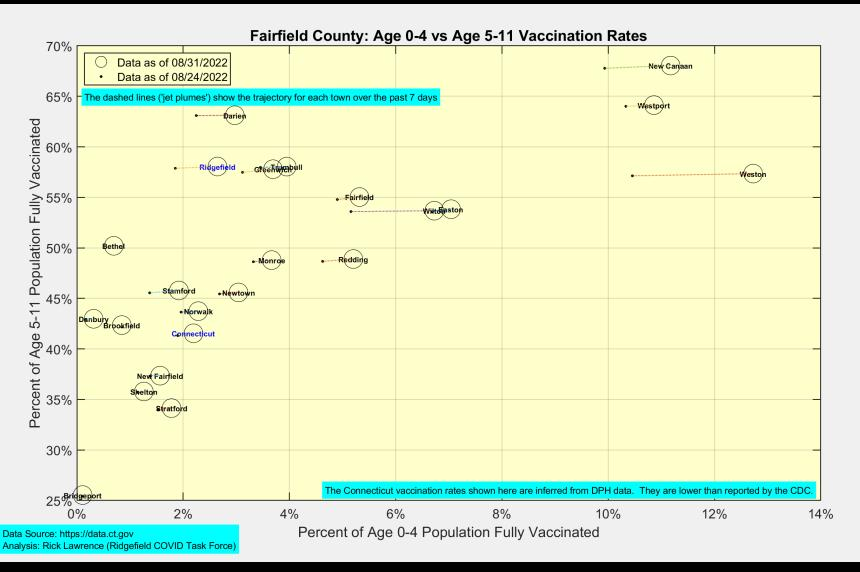


# **New Case Rates vs Vaccination Rates for Towns in Fairfield County**



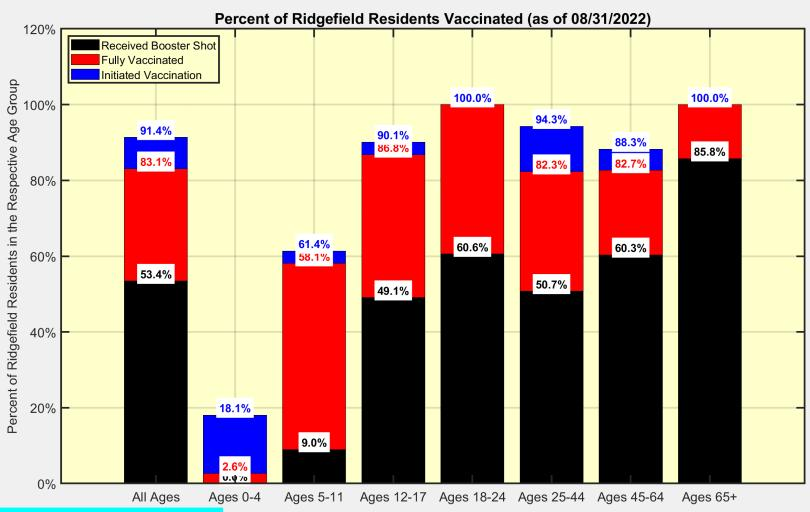


# **Child Vaccination Rates for Towns in Fairfield County**





# **Latest Vaccination Rates for Ridgefield Residents**



Data Source: https://data.ct.gov Analysis: Rick Lawrence (Ridgefield COVID Task Force)

