Ridgefield COVID Summary

Ridgefield COVID-19 Task Force



Data downloaded from https://data.ct.gov/browse?category=Health+and+Human+Services https://covid.cdc.gov/covid-data-tracker/#vaccinations

Tuesday, September 06, 2022

Ridgefield Summary

Ridgefield	Monday 09/05/2022	Sunday 09/04/2022
Number of New Cases Reported	1	1
New Case Rate (per 100,000 Residents)	16.6	16.0
New Test Rate (per 100,000 Residents)	92.7	105.3
Test Positivity	17.9%	15.2%
Fairfield County	Monday 09/05/2022	Sunday 09/04/2022
Fairfield County Number of New Cases Reported	Monday 09/05/2022 54	Sunday 09/04/2022 64
Number of New Cases Reported	54	64
Number of New Cases Reported New Case Rate (per 100,000 Residents)	54 13.4	64 16.3
Number of New Cases Reported New Case Rate (per 100,000 Residents) New Test Rate (per 100,000 Residents)	54 13.4 134.0	64 16.3 166.4

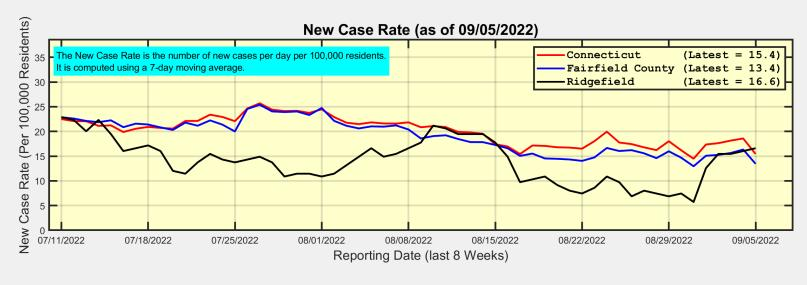
Data Source: https://data.ct.gov. This report reflects data reported to the State through Monday 09/05/2022.

The New Case Rate, New Test Rate, and Test Positivity are computed using 7-day moving averages.

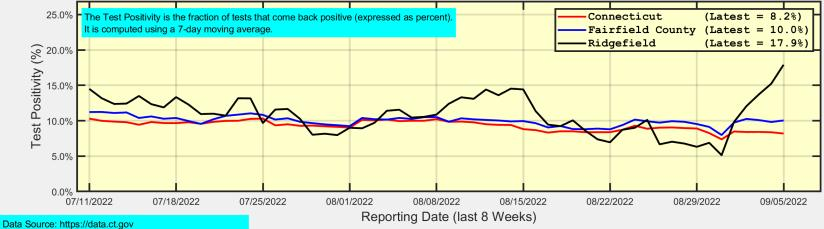
These data do not include Covid-19 tests administered at home and hence under-estimate the actual number of cases.



New Case Rates and Test Positivity for Connecticut, Fairfield County, and Ridgefield

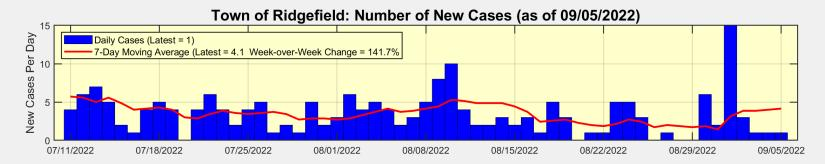


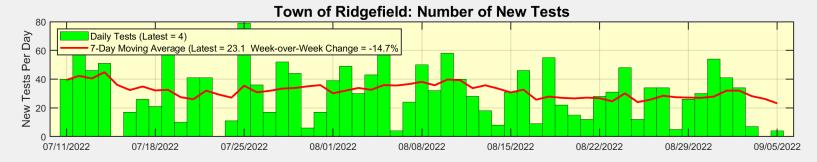
Test Positivity (as of 09/05/2022)



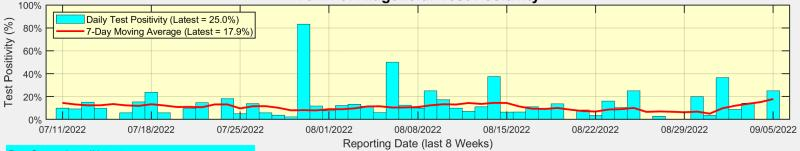


New Cases, New Tests, and Test Positivity for Ridgefield





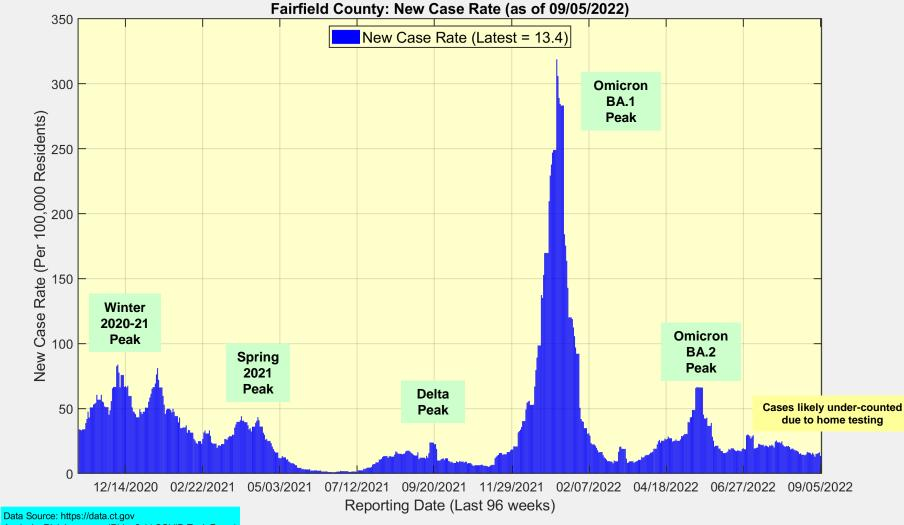




Data Source: https://data.ct.gov Analysis by Rick Lawrence (Ridgefield COVID Task Force)

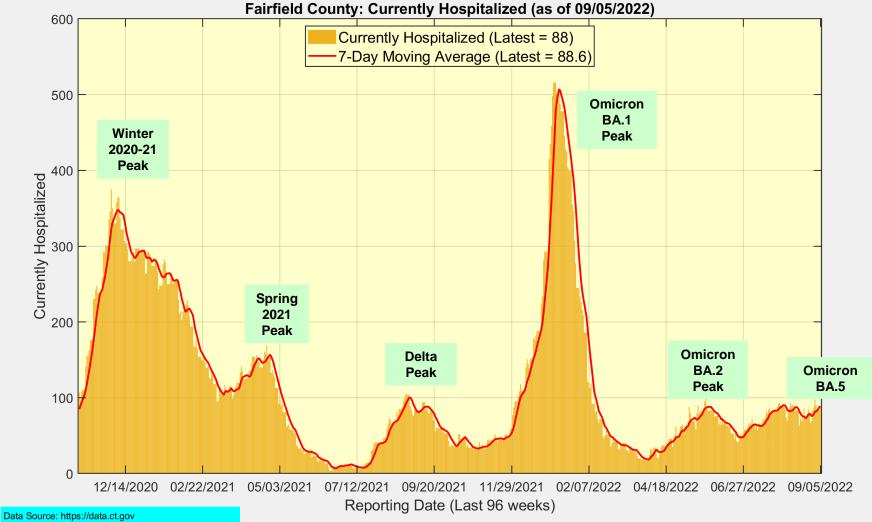


Fairfield County: New Case Rate



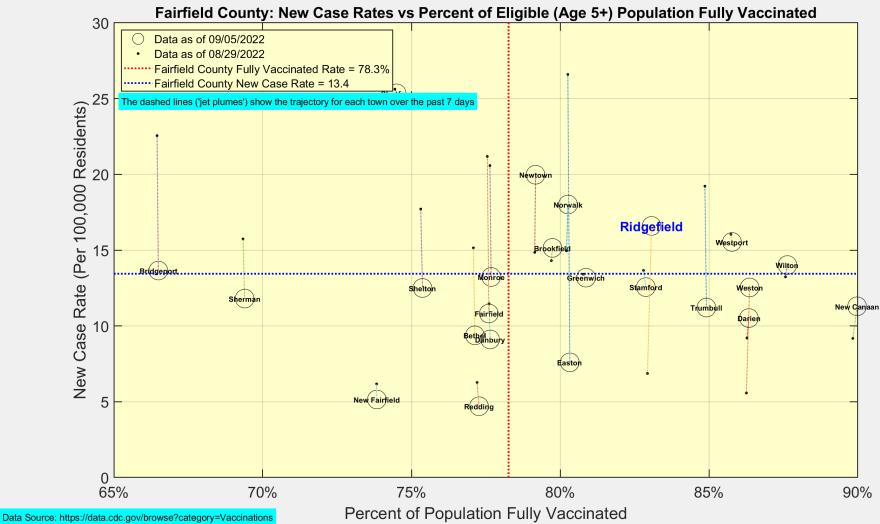


Fairfield County: Currently Hospitalized



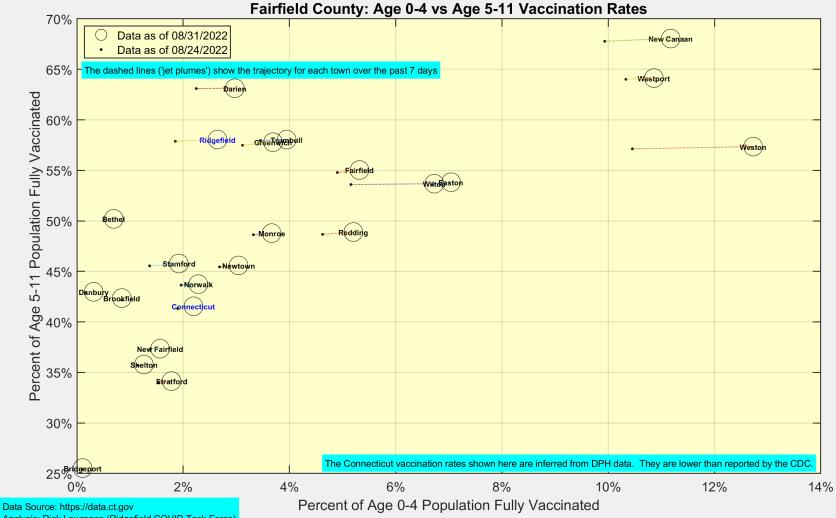


New Case Rates vs Vaccination Rates for Towns in Fairfield County





Child Vaccination Rates for Towns in Fairfield County





Latest Vaccination Rates for Ridgefield Residents

