Ridgefield COVID Summary

Ridgefield COVID-19 Task Force



Data downloaded from

https://data.ct.gov/browse?category=Health+and+Human+Services https://covid.cdc.gov/covid-data-tracker/#vaccinations

Friday, September 30, 2022

Ridgefield Summary

Ridgefield	Thursday 09/29/2022	Wednesday 09/28/2022
Number of New Cases Reported	1	6
New Case Rate (per 100,000 Residents)	10.9	10.9
New Test Rate (per 100,000 Residents)	131.1	124.2
Test Positivity	8.3%	8.8%
Fairfield County	Thursday 09/29/2022	Wednesday 09/28/2022
Fairfield County Number of New Cases Reported	Thursday 09/29/2022 165	Wednesday 09/28/2022 164
,	•	, , ,
Number of New Cases Reported	165	164
Number of New Cases Reported New Case Rate (per 100,000 Residents)	165 15.7	164 16.0

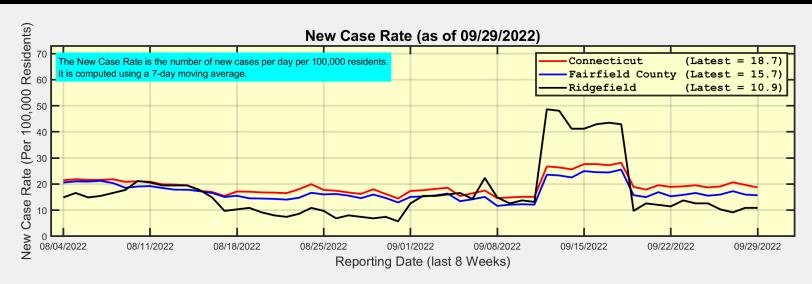
Data Source: https://data.ct.gov. This report reflects data reported to the State through Thursday 09/29/2022.

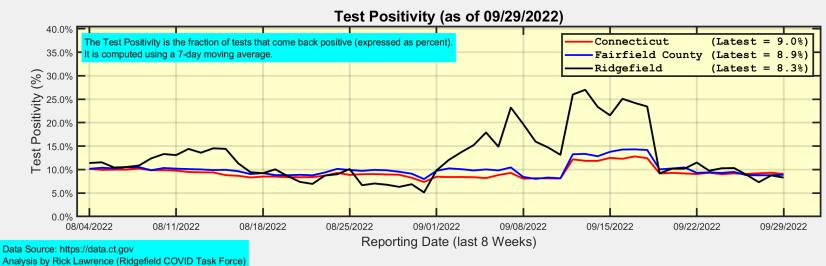
The New Case Rate, New Test Rate, and Test Positivity are computed using 7-day moving averages.

These data do not include Covid-19 tests administered at home and hence under-estimate the actual number of cases.



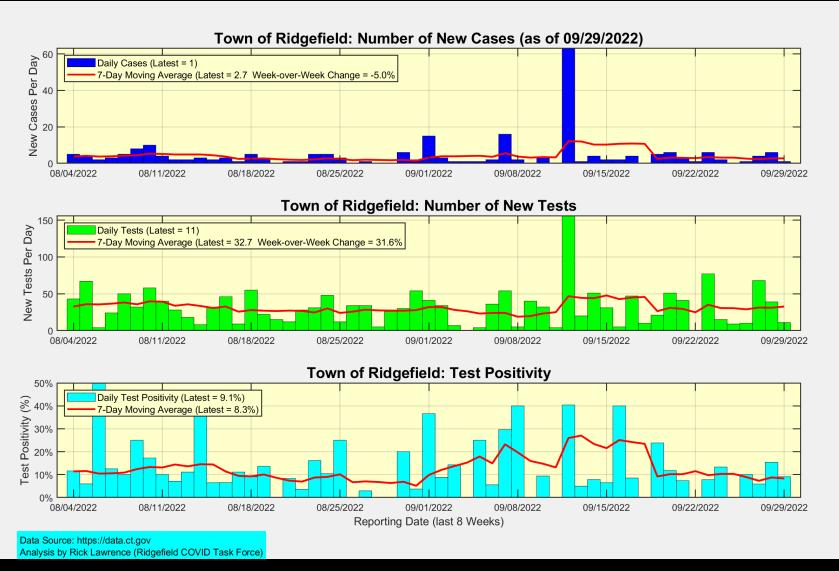
New Case Rates and Test Positivity for Connecticut, Fairfield County, and Ridgefield





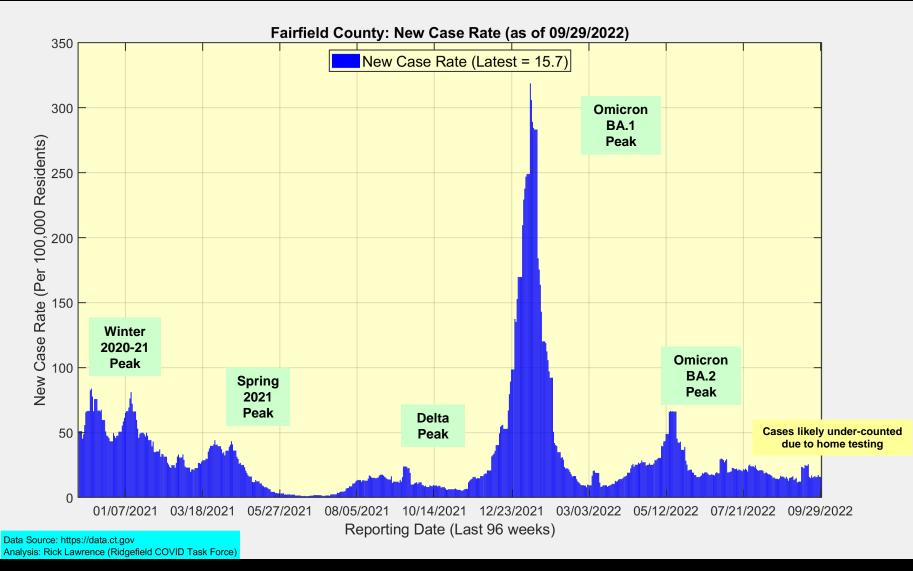


New Cases, New Tests, and Test Positivity for Ridgefield

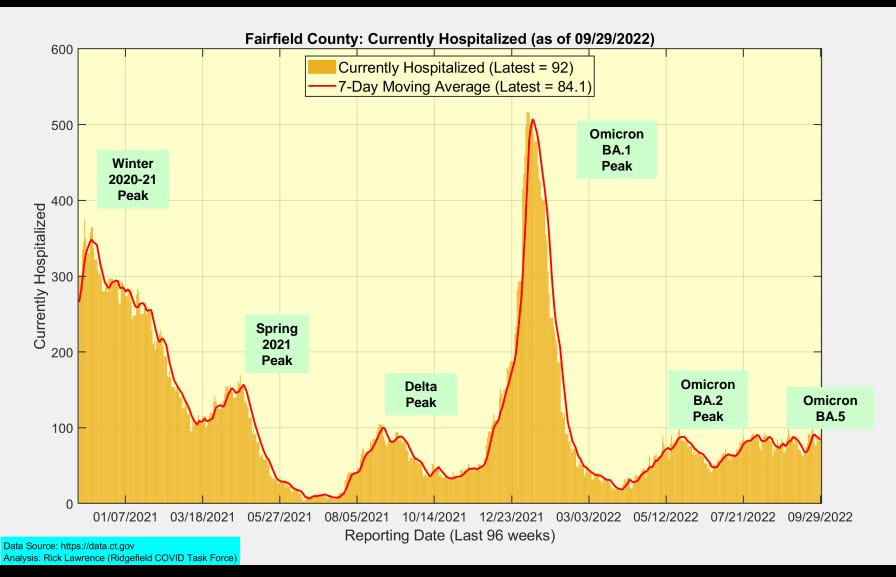




Fairfield County: New Case Rate

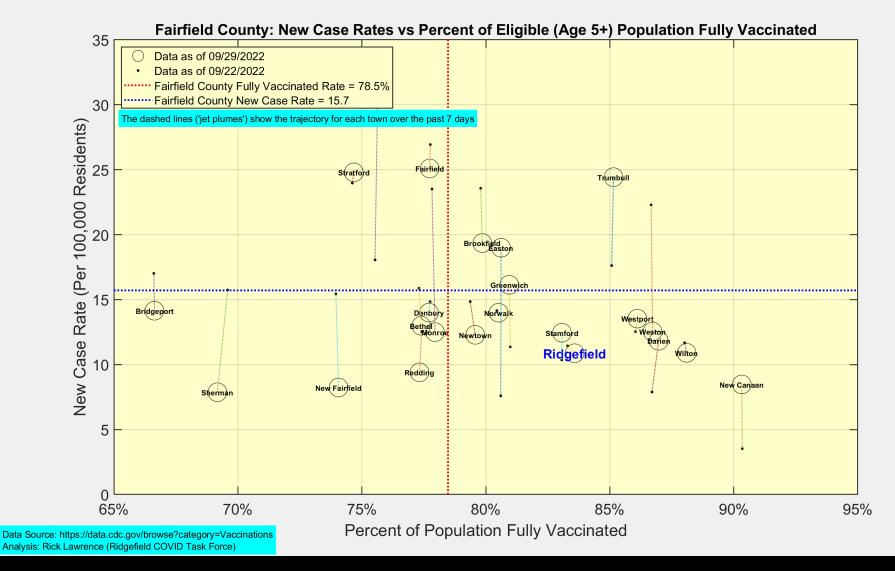


Fairfield County: Currently Hospitalized



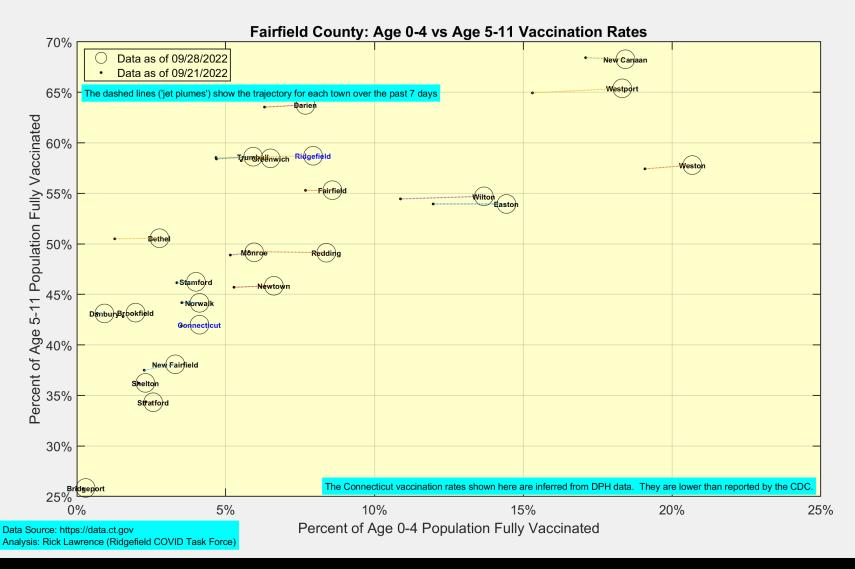


New Case Rates vs Vaccination Rates for Towns in Fairfield County



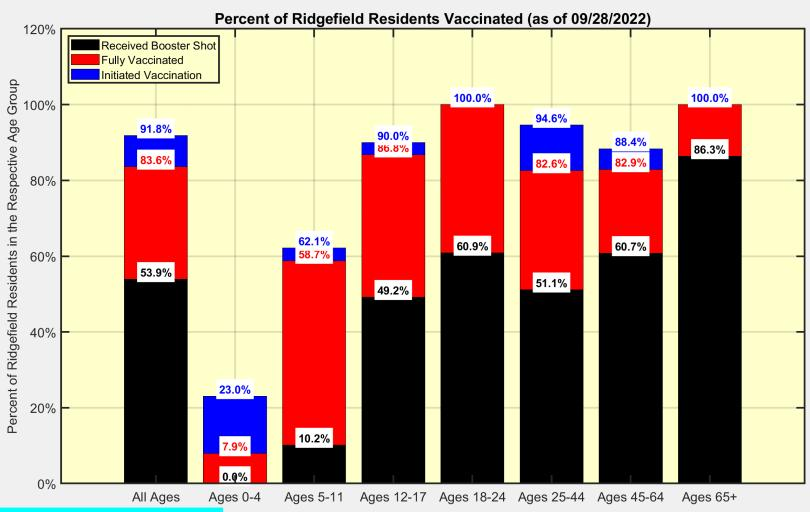


Child Vaccination Rates for Towns in Fairfield County





Latest Vaccination Rates for Ridgefield Residents



Data Source: https://data.ct.gov Analysis: Rick Lawrence (Ridgefield COVID Task Force)

