# **Ridgefield COVID Summary**

#### **Ridgefield COVID-19 Task Force**



#### **Data downloaded from**

https://data.ct.gov/browse?category=Health+and+Human+Services https://covid.cdc.gov/covid-data-tracker/#vaccinations

Thursday, September 29, 2022

#### **Ridgefield Summary**

Ridgefield	Wednesday 09/28/2022	Tuesday 09/27/2022
Number of New Cases Reported	6	4
New Case Rate (per 100,000 Residents)	10.9	9.2
New Test Rate (per 100,000 Residents)	124.2	125.3
Test Positivity	8.8%	7.3%
Fairfield County	Wednesday 09/28/2022	Tuesday 09/27/2022
Fairfield County  Number of New Cases Reported	Wednesday 09/28/2022 164	Tuesday 09/27/2022 205
	• • •	•
Number of New Cases Reported	164	205
Number of New Cases Reported New Case Rate (per 100,000 Residents)	164 16.0	205 17.3

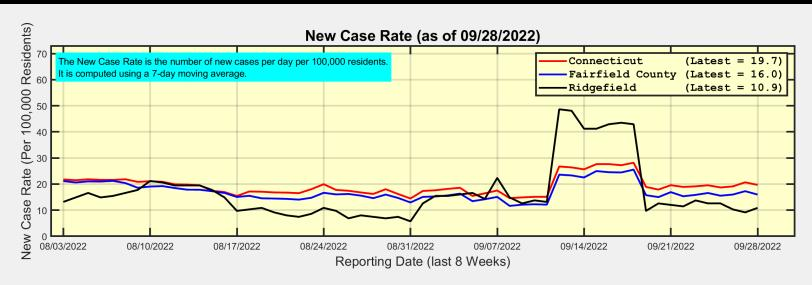
Data Source: https://data.ct.gov. This report reflects data reported to the State through Wednesday 09/28/2022.

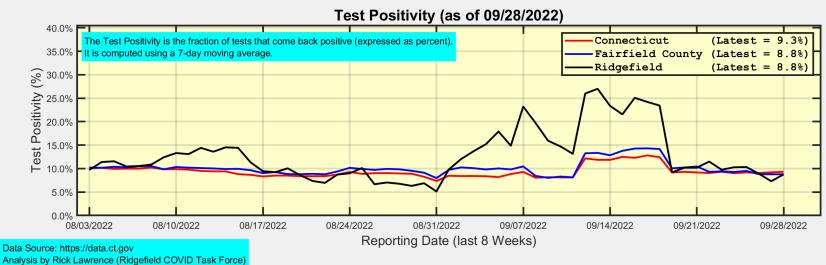
The New Case Rate, New Test Rate, and Test Positivity are computed using 7-day moving averages.

These data do not include Covid-19 tests administered at home and hence under-estimate the actual number of cases.



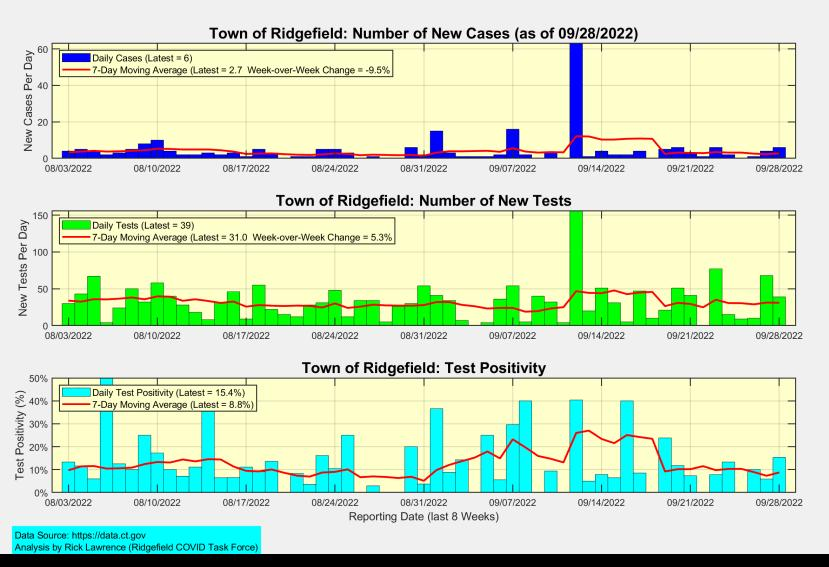
## New Case Rates and Test Positivity for Connecticut, Fairfield County, and Ridgefield





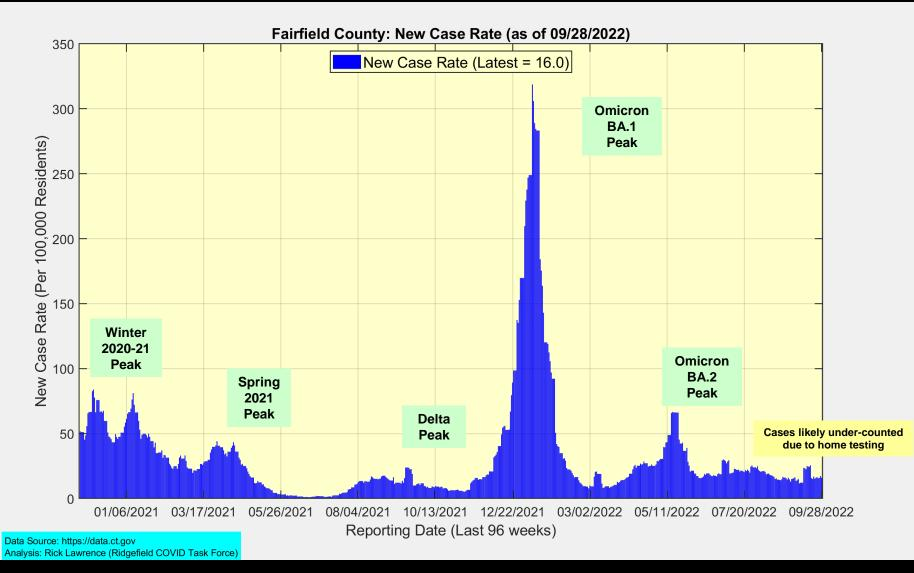


### New Cases, New Tests, and Test Positivity for Ridgefield

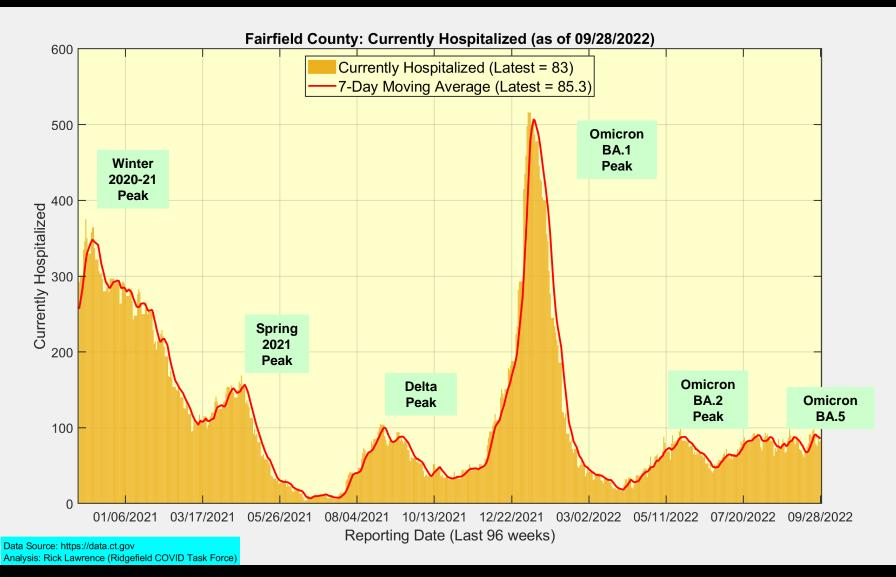




# **Fairfield County: New Case Rate**

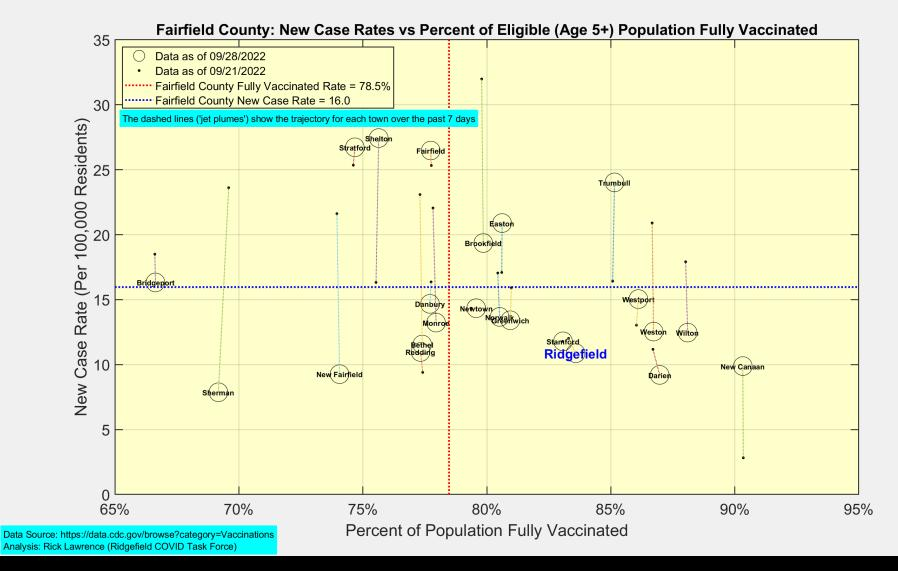


# **Fairfield County: Currently Hospitalized**



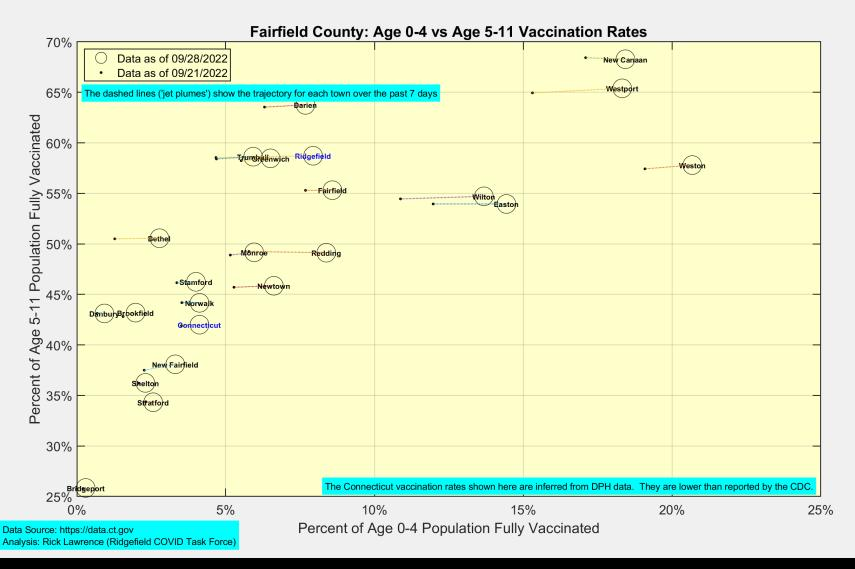


# **New Case Rates vs Vaccination Rates for Towns in Fairfield County**



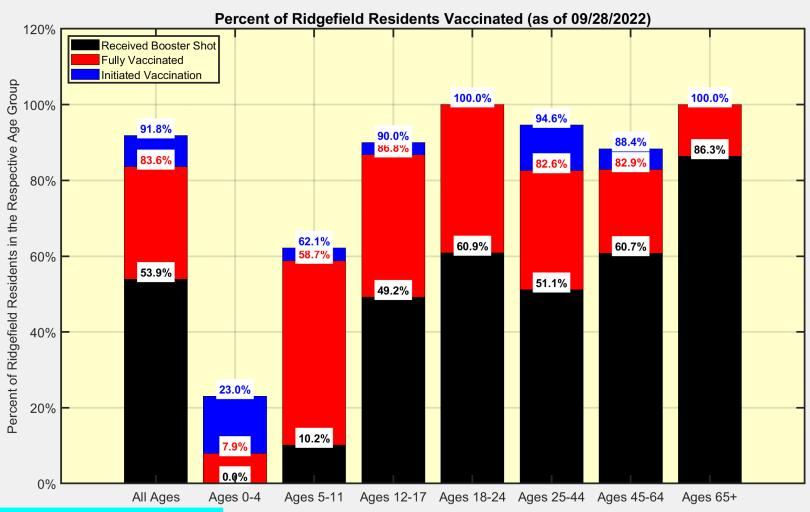


# **Child Vaccination Rates for Towns in Fairfield County**





# **Latest Vaccination Rates for Ridgefield Residents**



Data Source: https://data.ct.gov Analysis: Rick Lawrence (Ridgefield COVID Task Force)

