## **Ridgefield COVID Summary**

#### **Ridgefield COVID-19 Task Force**



#### **Data downloaded from**

https://data.ct.gov/browse?category=Health+and+Human+Services https://covid.cdc.gov/covid-data-tracker/#vaccinations

Tuesday, September 27, 2022

#### **Ridgefield Summary**

Ridgefield	Monday 09/26/2022	Sunday 09/25/2022
Number of New Cases Reported	1	0
New Case Rate (per 100,000 Residents)	10.3	12.6
New Test Rate (per 100,000 Residents)	115.6	121.9
Test Positivity	8.9%	10.3%
Fairfield County	Monday 09/26/2022	Sunday 09/25/2022
Fairfield County Number of New Cases Reported	<b>Monday 09/26/2022</b> 196	<b>Sunday 09/25/2022</b> 59
	,	, , ,
Number of New Cases Reported	196	59
Number of New Cases Reported New Case Rate (per 100,000 Residents)	196 16.0	59 15.5

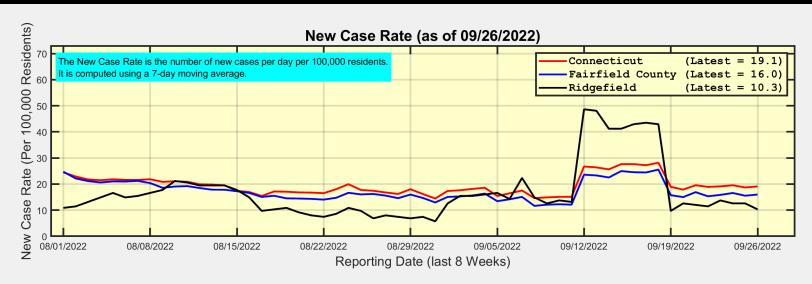
Data Source: https://data.ct.gov. This report reflects data reported to the State through Monday 09/26/2022.

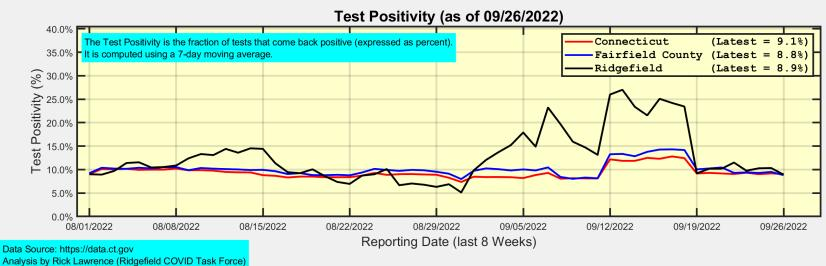
The New Case Rate, New Test Rate, and Test Positivity are computed using 7-day moving averages.

These data do not include Covid-19 tests administered at home and hence under-estimate the actual number of cases.



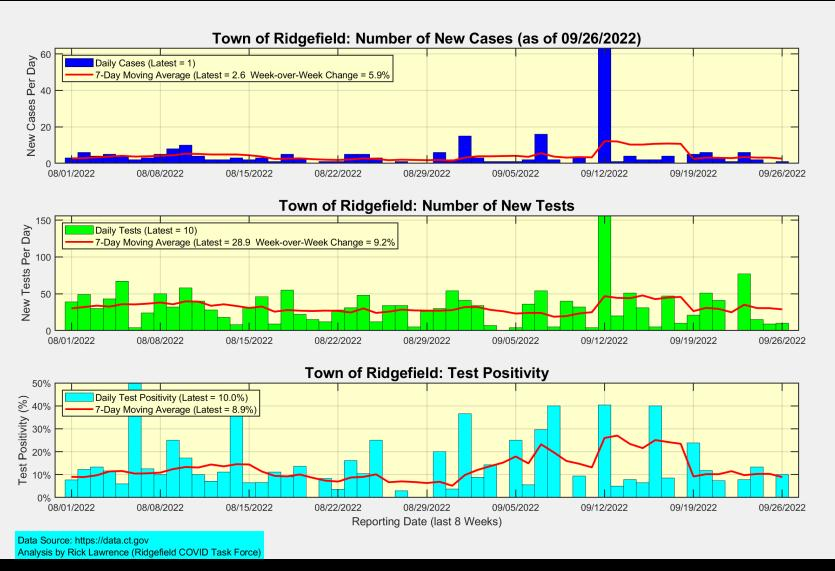
#### New Case Rates and Test Positivity for Connecticut, Fairfield County, and Ridgefield





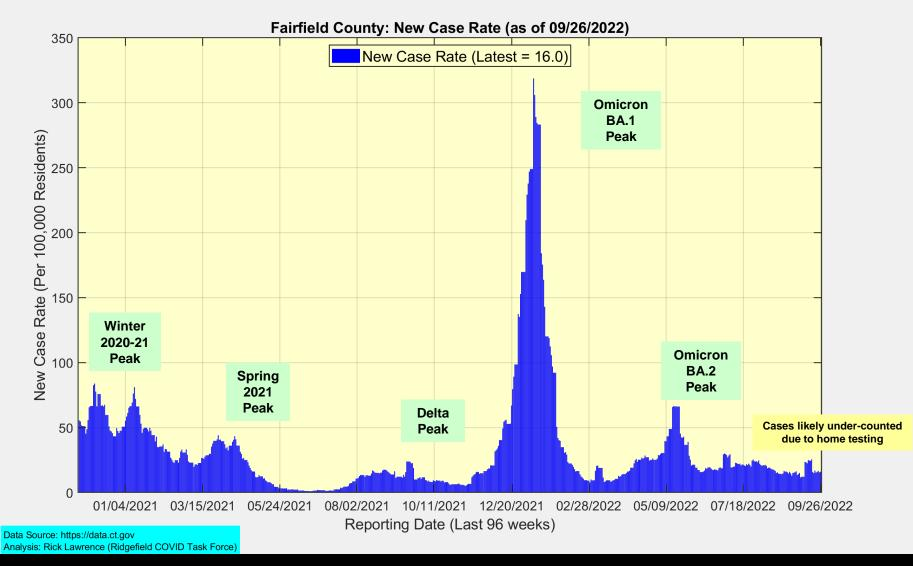


#### New Cases, New Tests, and Test Positivity for Ridgefield

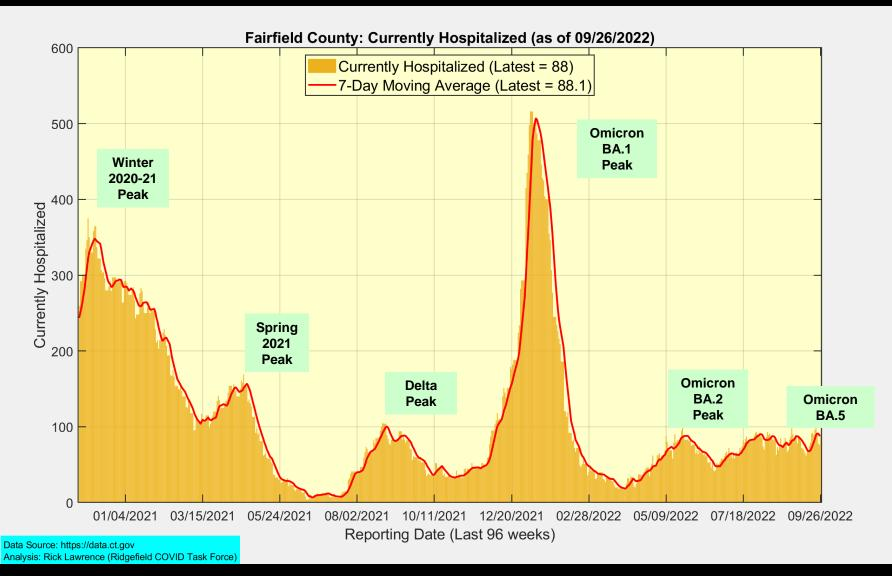




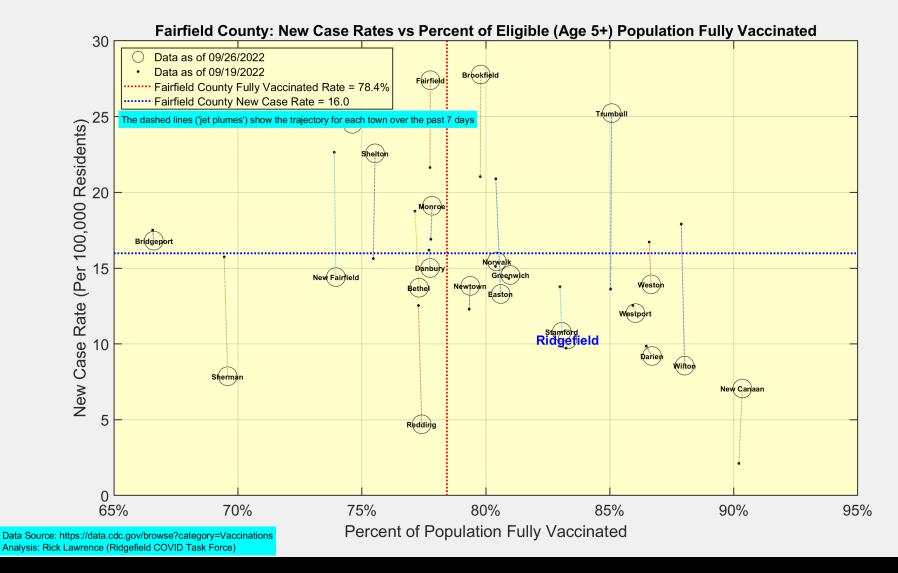
# **Fairfield County: New Case Rate**



# **Fairfield County: Currently Hospitalized**

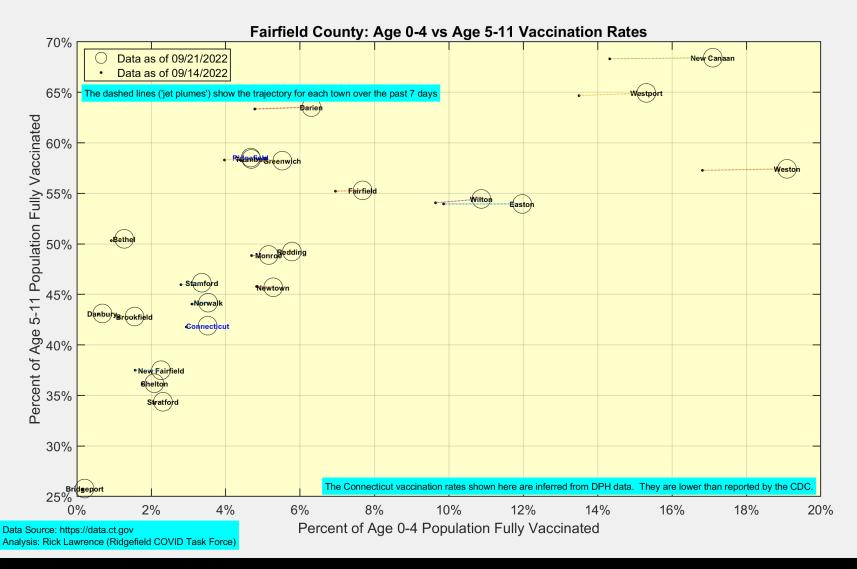


## **New Case Rates vs Vaccination Rates for Towns in Fairfield County**



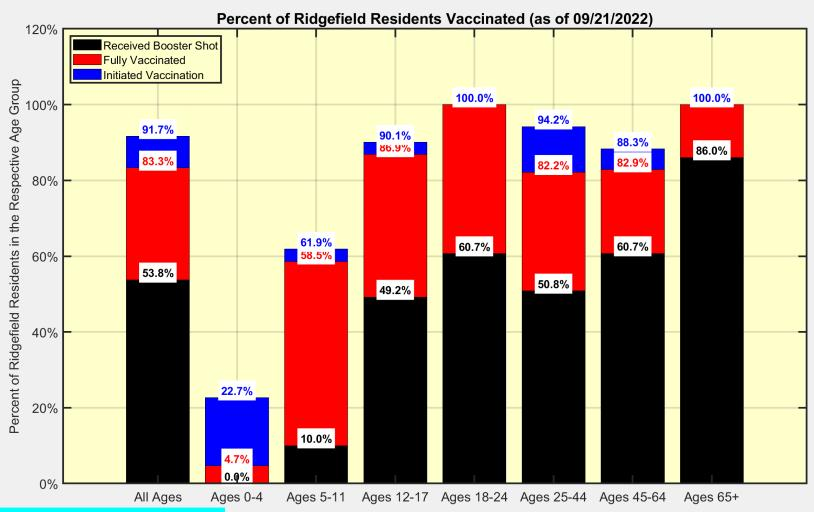


## **Child Vaccination Rates for Towns in Fairfield County**





# **Latest Vaccination Rates for Ridgefield Residents**



Data Source: https://data.ct.gov Analysis: Rick Lawrence (Ridgefield COVID Task Force)

