Ridgefield COVID Summary

Ridgefield COVID-19 Task Force



Data downloaded from

https://data.ct.gov/browse?category=Health+and+Human+Services https://covid.cdc.gov/covid-data-tracker/#vaccinations

Monday, September 26, 2022

Ridgefield Summary

Ridgefield	Sunday 09/25/2022	Saturday 09/24/2022
Number of New Cases Reported	0	2
New Case Rate (per 100,000 Residents)	12.6	12.6
New Test Rate (per 100,000 Residents)	121.9	122.5
Test Positivity	10.3%	10.3%
Fairfield County	Sunday 09/25/2022	Saturday 09/24/2022
Fairfield County Number of New Cases Reported	Sunday 09/25/2022 59	Saturday 09/24/2022 108
•	, , ,	• • •
Number of New Cases Reported	59	108
Number of New Cases Reported New Case Rate (per 100,000 Residents)	59 15.5	108 16.6

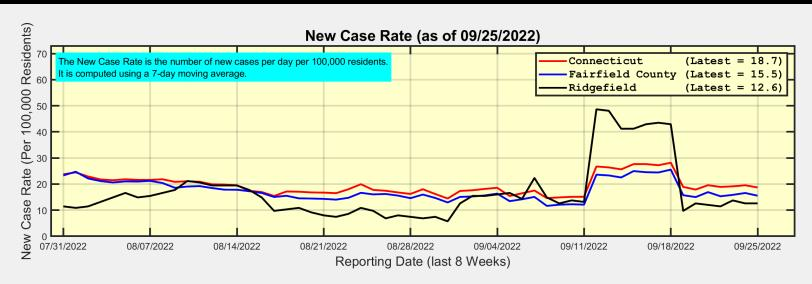
Data Source: https://data.ct.gov. This report reflects data reported to the State through Sunday 09/25/2022.

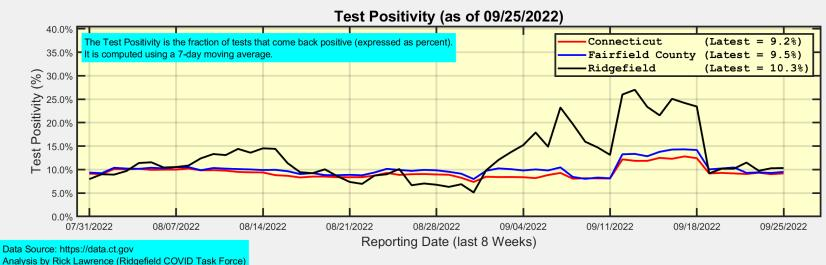
The New Case Rate, New Test Rate, and Test Positivity are computed using 7-day moving averages.

These data do not include Covid-19 tests administered at home and hence under-estimate the actual number of cases.



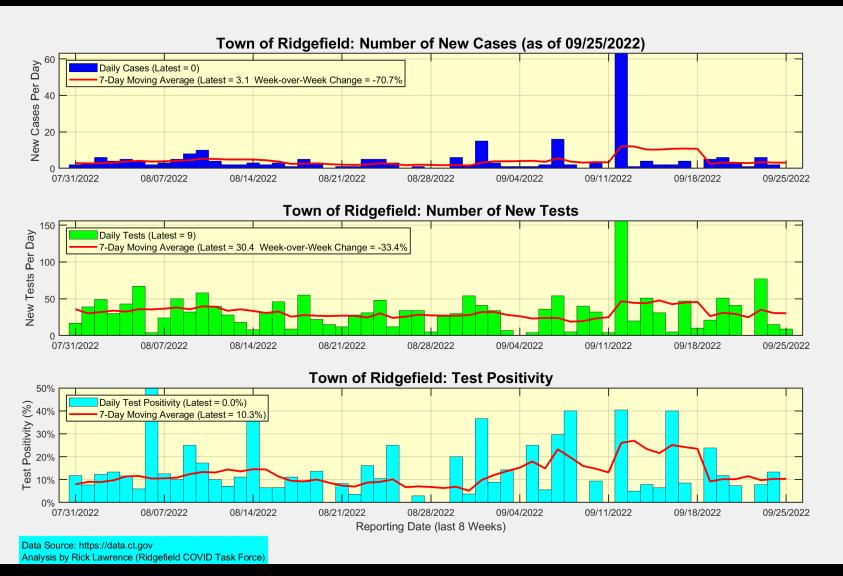
New Case Rates and Test Positivity for Connecticut, Fairfield County, and Ridgefield





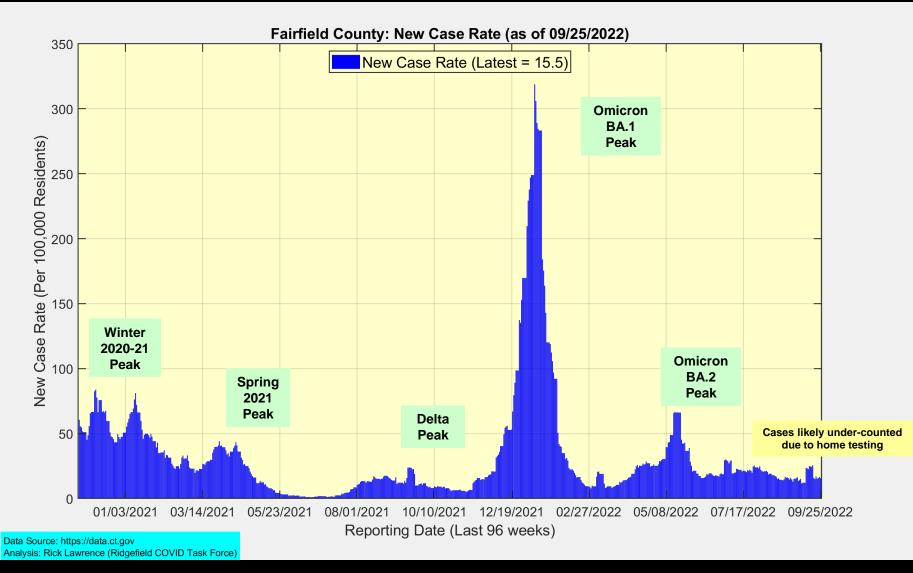


New Cases, New Tests, and Test Positivity for Ridgefield

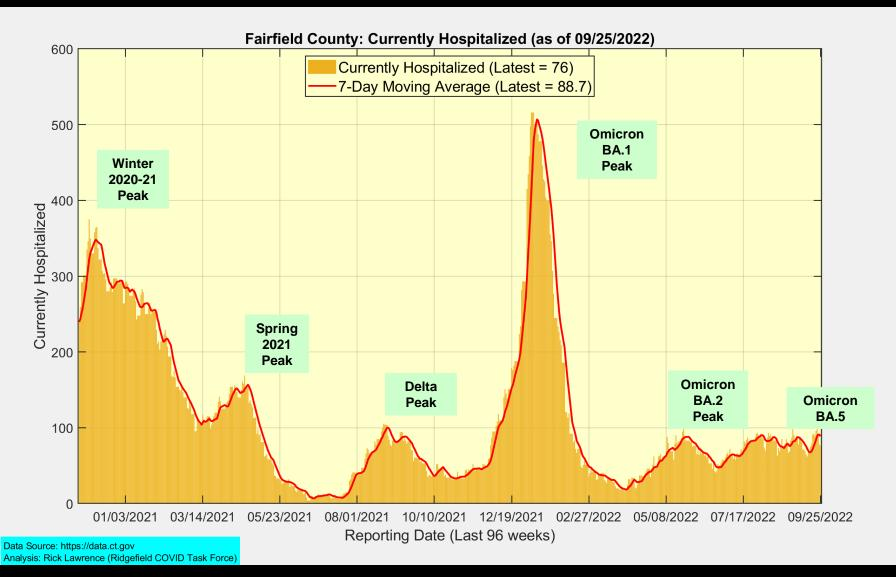




Fairfield County: New Case Rate

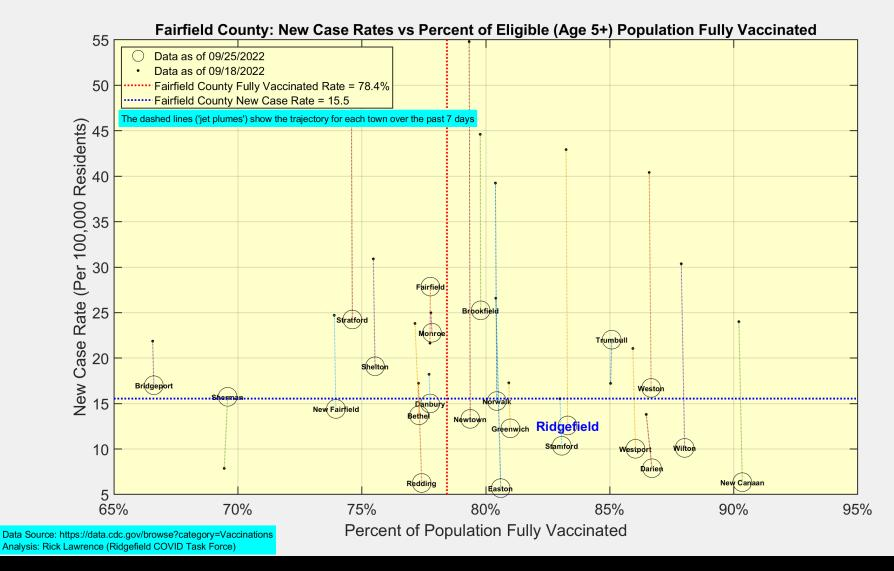


Fairfield County: Currently Hospitalized



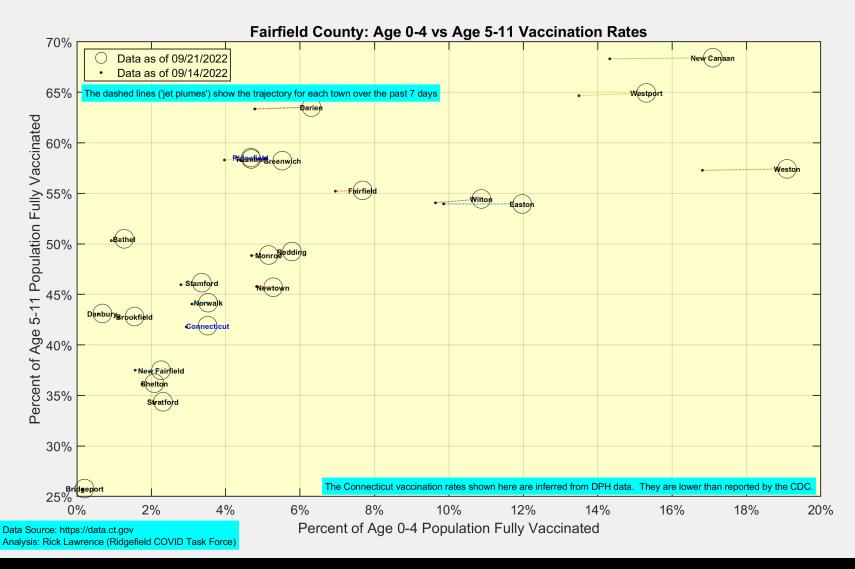


New Case Rates vs Vaccination Rates for Towns in Fairfield County



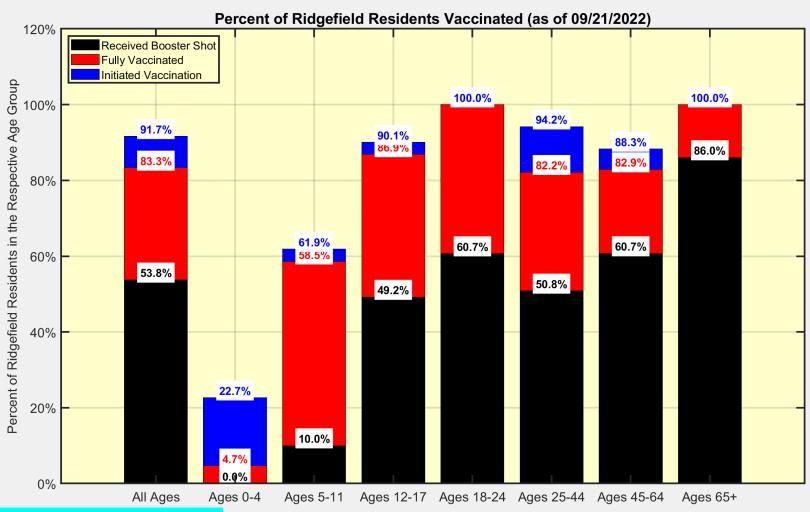


Child Vaccination Rates for Towns in Fairfield County





Latest Vaccination Rates for Ridgefield Residents



Data Source: https://data.ct.gov Analysis: Rick Lawrence (Ridgefield COVID Task Force)

