Ridgefield COVID Summary

Ridgefield COVID-19 Task Force



Data downloaded from https://data.ct.gov/browse?category=Health+and+Human+Services https://covid.cdc.gov/covid-data-tracker/#vaccinations

Friday, September 23, 2022

Ridgefield Summary

| Ridgefield | Thursday 09/22/2022 | Wednesday 09/21/2022 |
|--|-----------------------------------|-----------------------------|
| Number of New Cases Reported | 1 | 3 |
| New Case Rate (per 100,000 Residents) | 11.4 | 12.0 |
| New Test Rate (per 100,000 Residents) | 99.6 | 117.9 |
| Test Positivity | 11.5% | 10.2% |
| | | |
| | | |
| Fairfield County | Thursday 09/22/2022 | Wednesday 09/21/2022 |
| Fairfield County Number of New Cases Reported | Thursday 09/22/2022 182 | Wednesday 09/21/2022 252 |
| - | | |
| Number of New Cases Reported | 182 | 252 |
| Number of New Cases Reported New Case Rate (per 100,000 Residents) | 182 15.3 | 252 16.9 |
| Number of New Cases Reported New Case Rate (per 100,000 Residents) New Test Rate (per 100,000 Residents) | 182 15.3 164.7 | 252 16.9 161.8 |

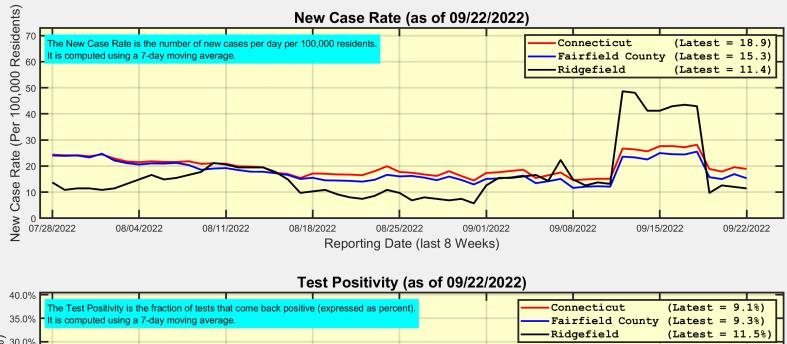
Data Source: https://data.ct.gov. This report reflects data reported to the State through Thursday 09/22/2022.

The New Case Rate, New Test Rate, and Test Positivity are computed using 7-day moving averages.

These data do not include Covid-19 tests administered at home and hence under-estimate the actual number of cases.



New Case Rates and Test Positivity for Connecticut, Fairfield County, and Ridgefield

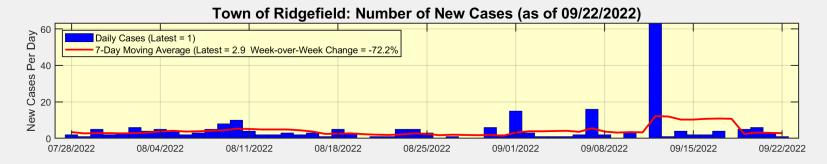


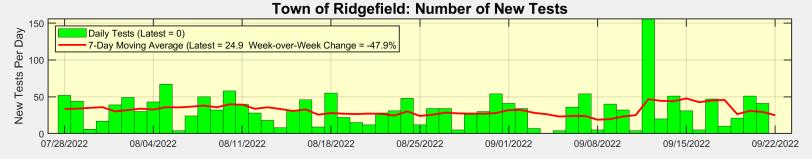


Data Source: https://data.ct.gov Analysis by Rick Lawrence (Ridgefield COVID Task Force)

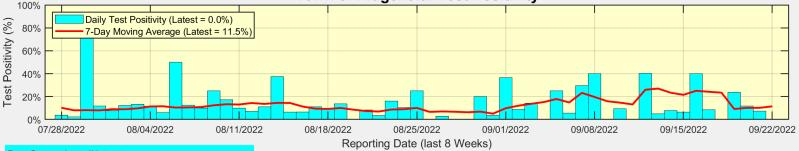


New Cases, New Tests, and Test Positivity for Ridgefield





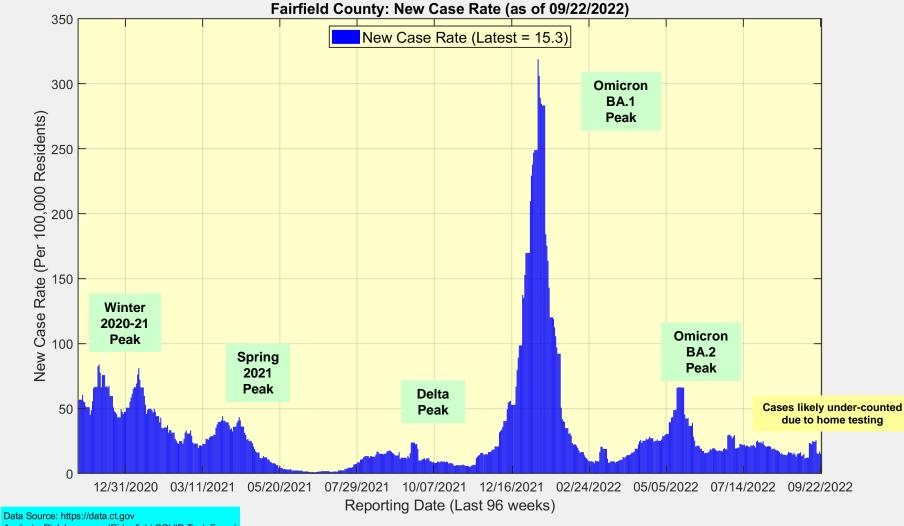




Data Source: https://data.ct.gov Analysis by Rick Lawrence (Ridgefield COVID Task Force)

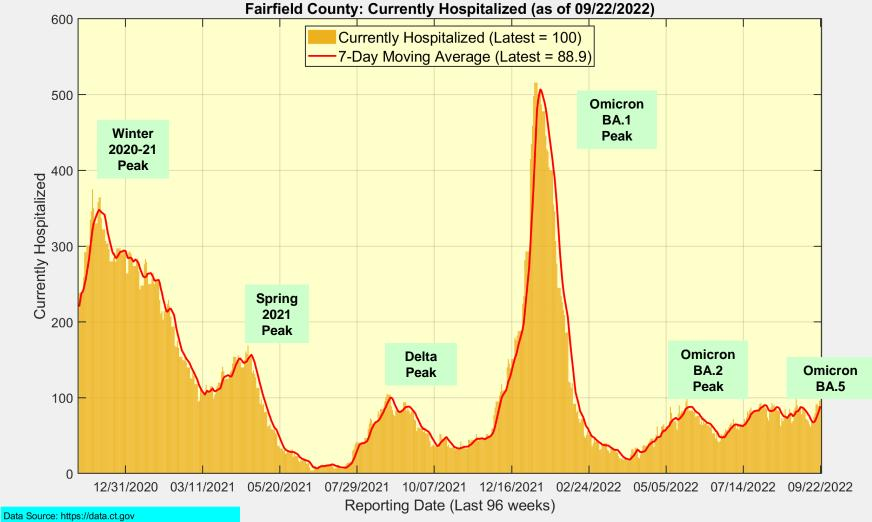


Fairfield County: New Case Rate



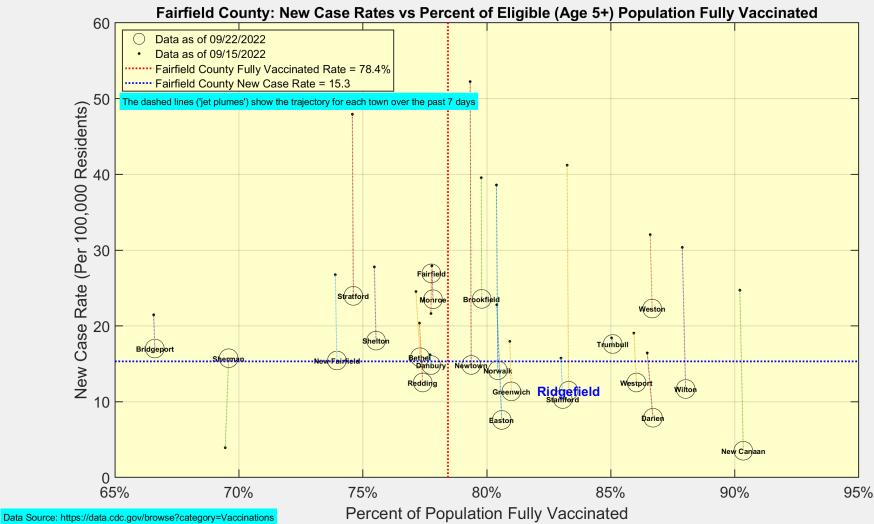


Fairfield County: Currently Hospitalized



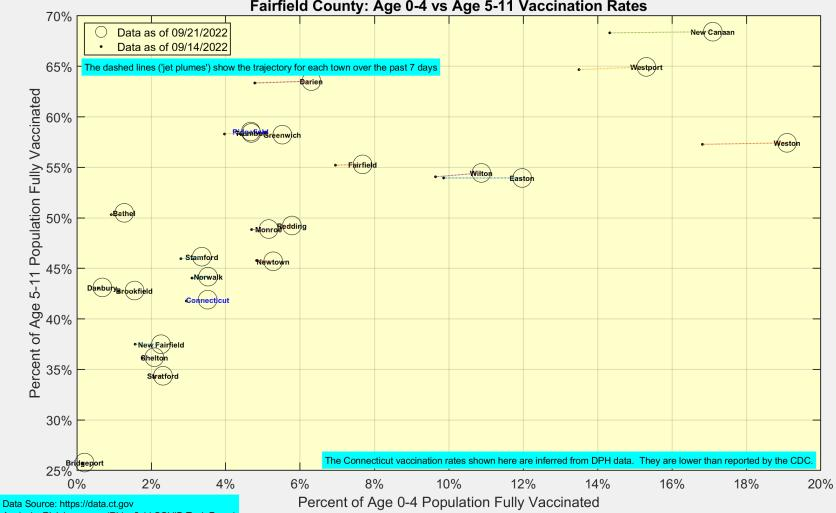


New Case Rates vs Vaccination Rates for Towns in Fairfield County





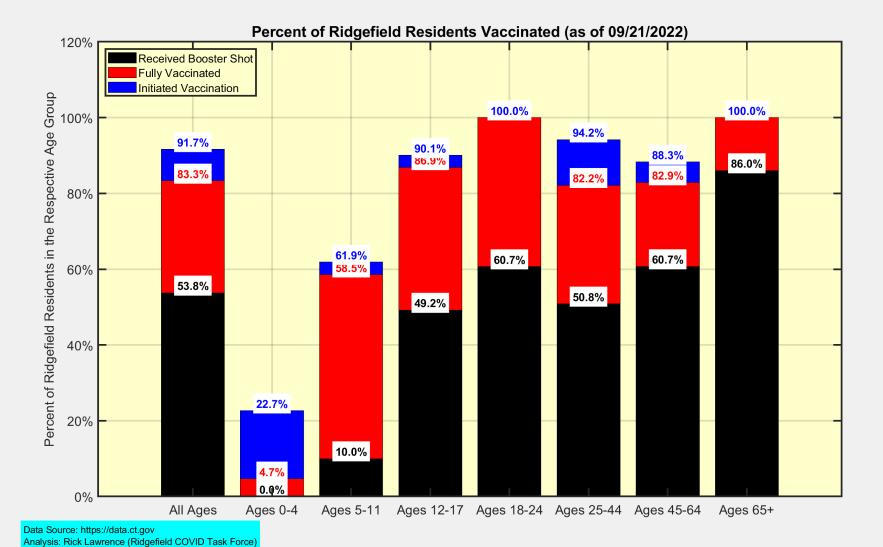
Child Vaccination Rates for Towns in Fairfield County



Fairfield County: Age 0-4 vs Age 5-11 Vaccination Rates



Latest Vaccination Rates for Ridgefield Residents



Ridgefield COVID-19 Task Force

Slide 9