Ridgefield COVID Summary

Ridgefield COVID-19 Task Force



Data downloaded from

https://data.ct.gov/browse?category=Health+and+Human+Services https://covid.cdc.gov/covid-data-tracker/#vaccinations

Friday, September 02, 2022

Ridgefield Summary

Ridgefield	Thursday 09/01/2022	Wednesday 08/31/2022
Number of New Cases Reported	15	2
New Case Rate (per 100,000 Residents)	12.6	5.7
New Test Rate (per 100,000 Residents)	128.2	111.6
Test Positivity	9.8%	5.1%
Fairfield County	Thursday 09/01/2022	Wednesday 08/31/2022
Fairfield County Number of New Cases Reported	Thursday 09/01/2022 355	Wednesday 08/31/2022 116
•	<u> </u>	, , ,
Number of New Cases Reported	355	116
Number of New Cases Reported New Case Rate (per 100,000 Residents)	355 15.1	116 13.0

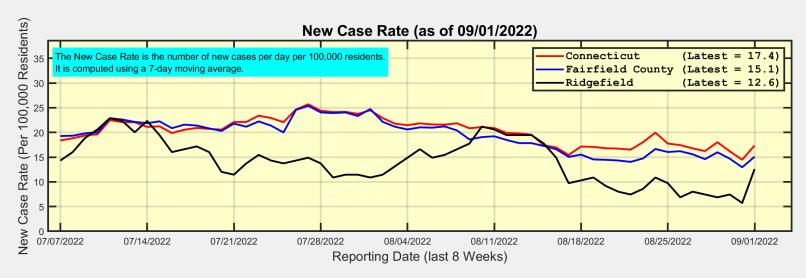
Data Source: https://data.ct.gov. This report reflects data reported to the State through Thursday 09/01/2022.

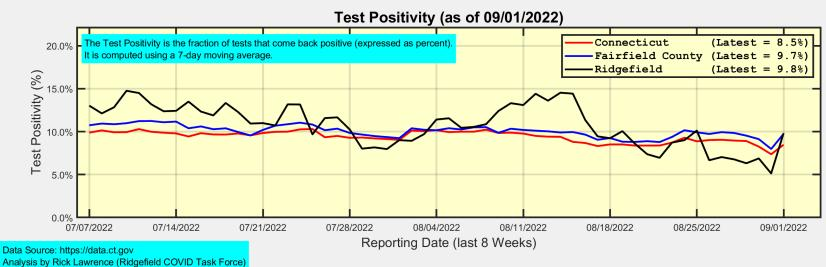
The New Case Rate, New Test Rate, and Test Positivity are computed using 7-day moving averages.

These data do not include Covid-19 tests administered at home and hence under-estimate the actual number of cases.

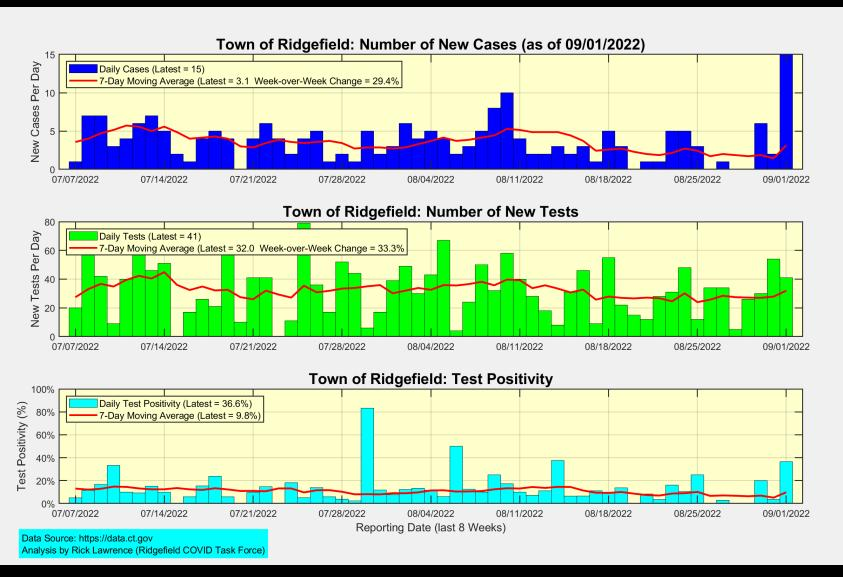


New Case Rates and Test Positivity for Connecticut, Fairfield County, and Ridgefield



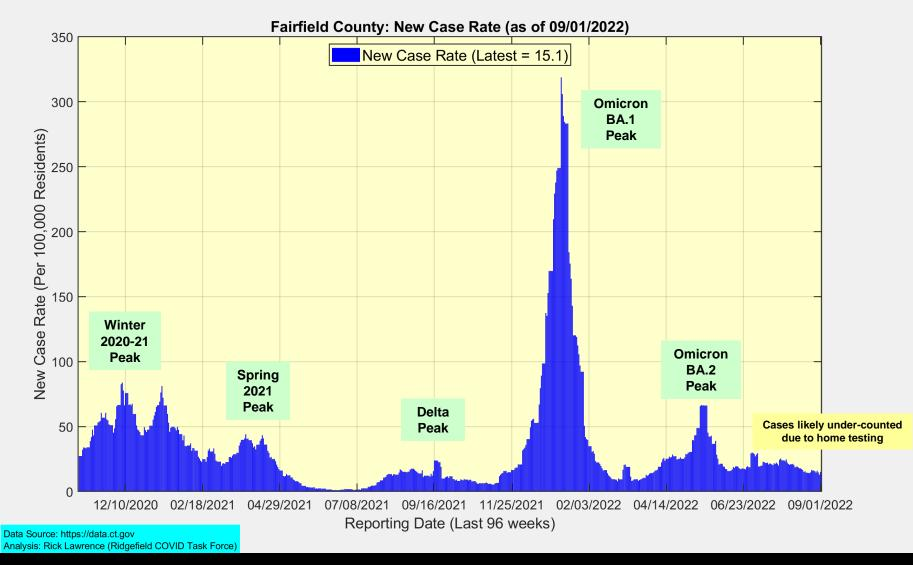


New Cases, New Tests, and Test Positivity for Ridgefield



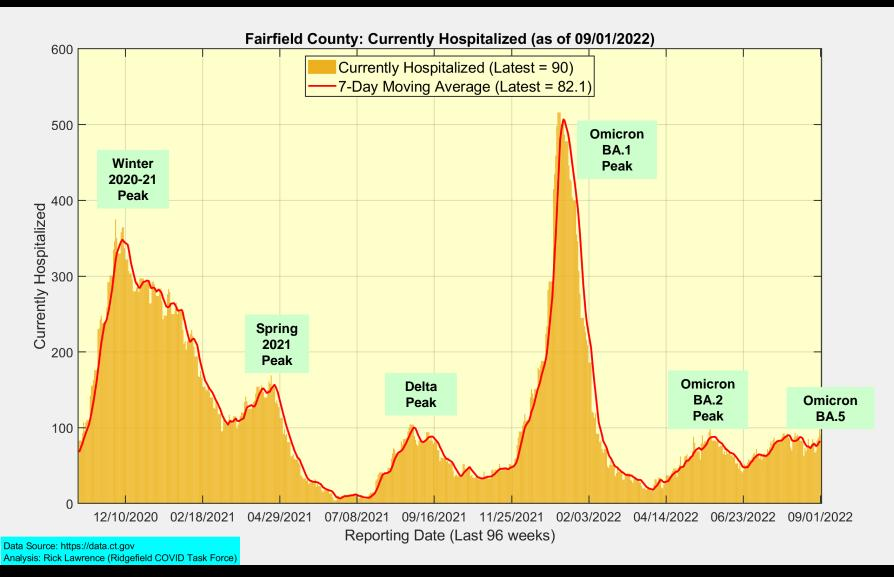


Fairfield County: New Case Rate



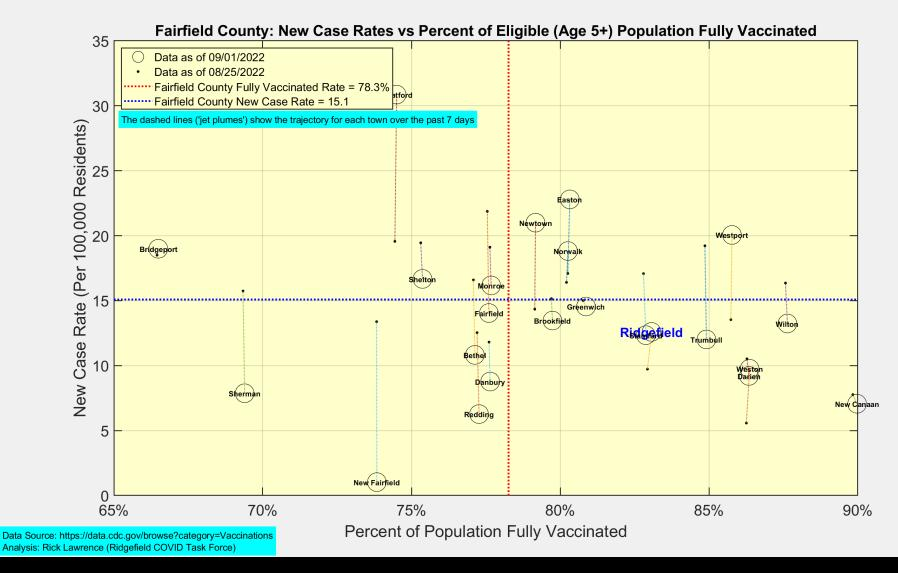


Fairfield County: Currently Hospitalized



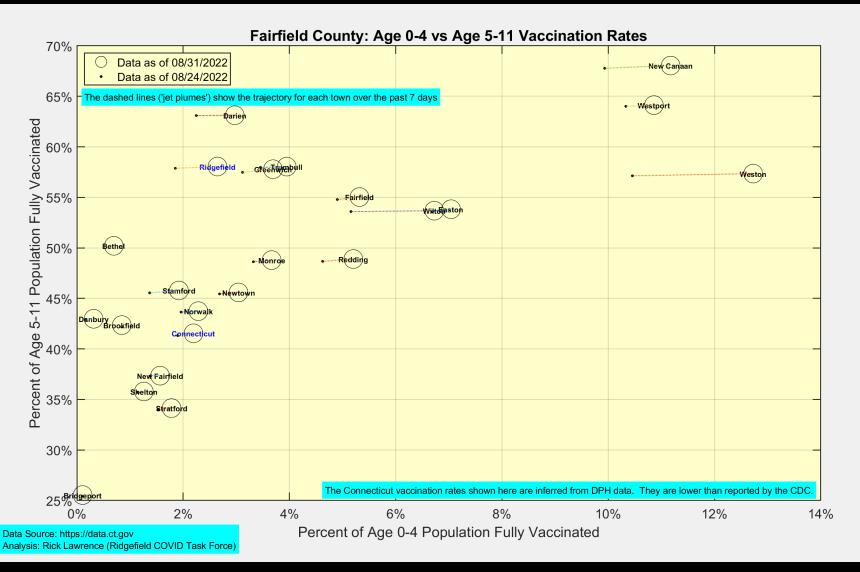


New Case Rates vs Vaccination Rates for Towns in Fairfield County



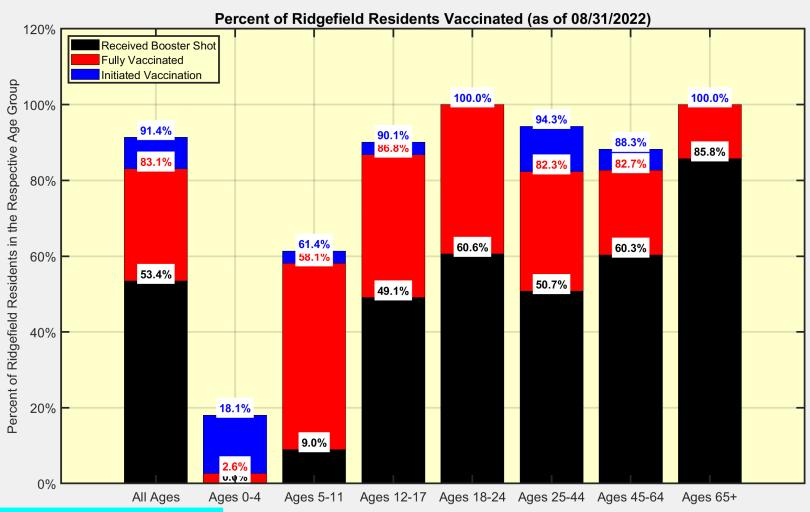


Child Vaccination Rates for Towns in Fairfield County





Latest Vaccination Rates for Ridgefield Residents



Data Source: https://data.ct.gov Analysis: Rick Lawrence (Ridgefield COVID Task Force)

