## **Ridgefield COVID Summary**

#### **Ridgefield COVID-19 Task Force**



#### **Data downloaded from**

https://data.ct.gov/browse?category=Health+and+Human+Services https://covid.cdc.gov/covid-data-tracker/#vaccinations

Wednesday, September 21, 2022

#### **Ridgefield Summary**

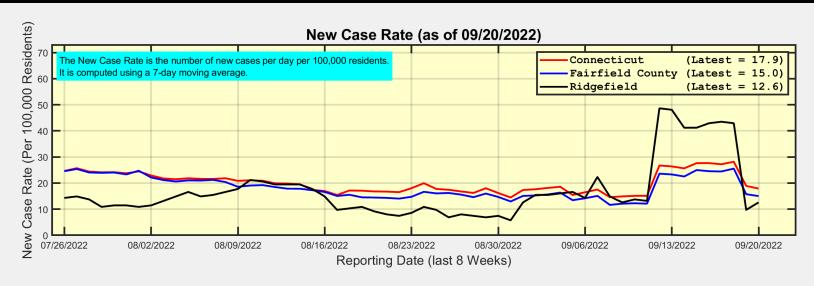
Ridgefield	Tuesday 09/20/2022	Monday 09/19/2022
Number of New Cases Reported	6	5
New Case Rate (per 100,000 Residents)	12.6	9.7
New Test Rate (per 100,000 Residents)	123.6	105.9
Test Positivity	10.2%	9.2%
Fairfield County	Tuesday 09/20/2022	Monday 09/19/2022
Fairfield County  Number of New Cases Reported	Tuesday 09/20/2022 118	<b>Monday 09/19/2022</b> 167
•	<u> </u>	
Number of New Cases Reported	118	167
Number of New Cases Reported New Case Rate (per 100,000 Residents)	118 15.0	167 15.7

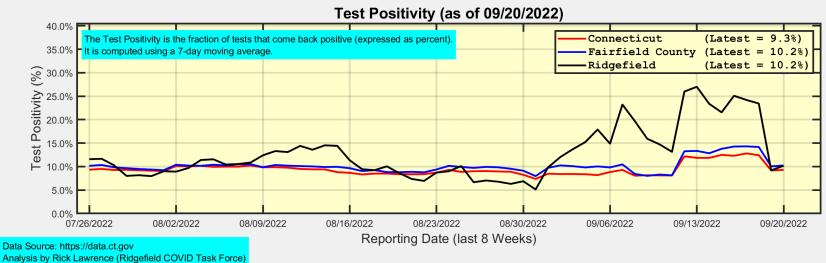
Data Source: https://data.ct.gov. This report reflects data reported to the State through Tuesday 09/20/2022.

The New Case Rate, New Test Rate, and Test Positivity are computed using 7-day moving averages.

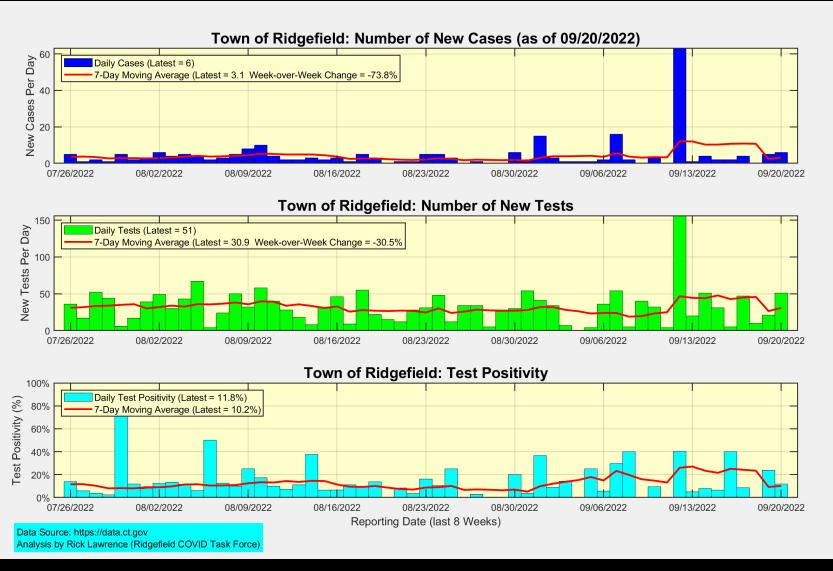
These data do not include Covid-19 tests administered at home and hence under-estimate the actual number of cases.

#### New Case Rates and Test Positivity for Connecticut, Fairfield County, and Ridgefield



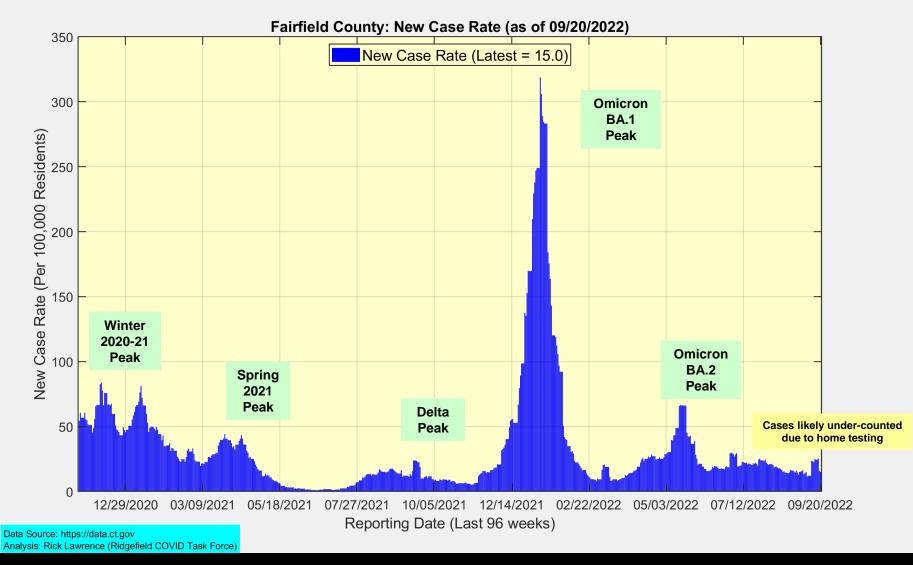


#### New Cases, New Tests, and Test Positivity for Ridgefield

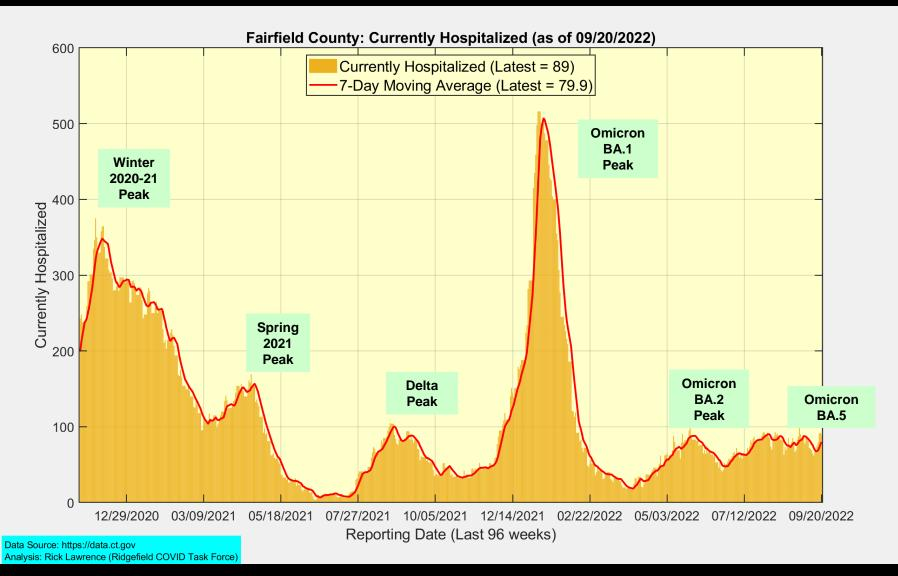




# **Fairfield County: New Case Rate**

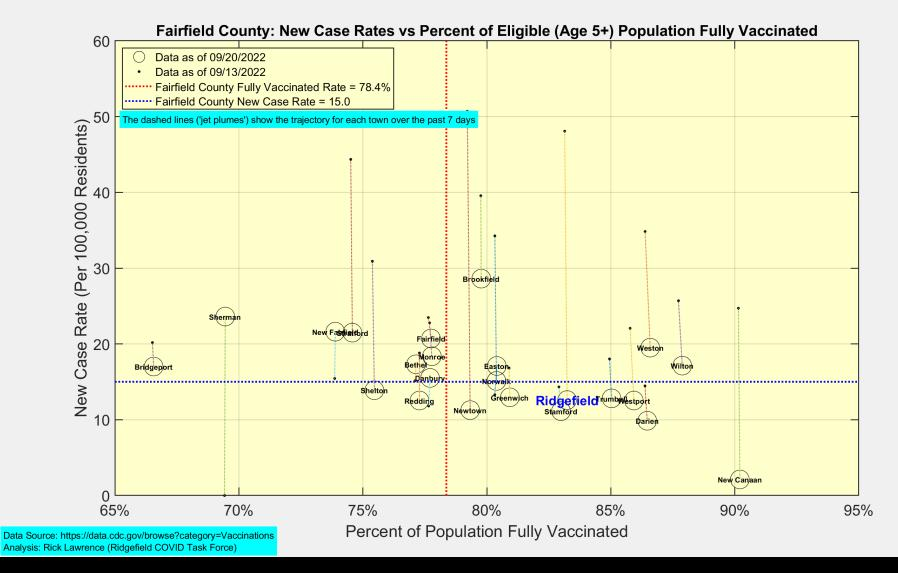


# **Fairfield County: Currently Hospitalized**

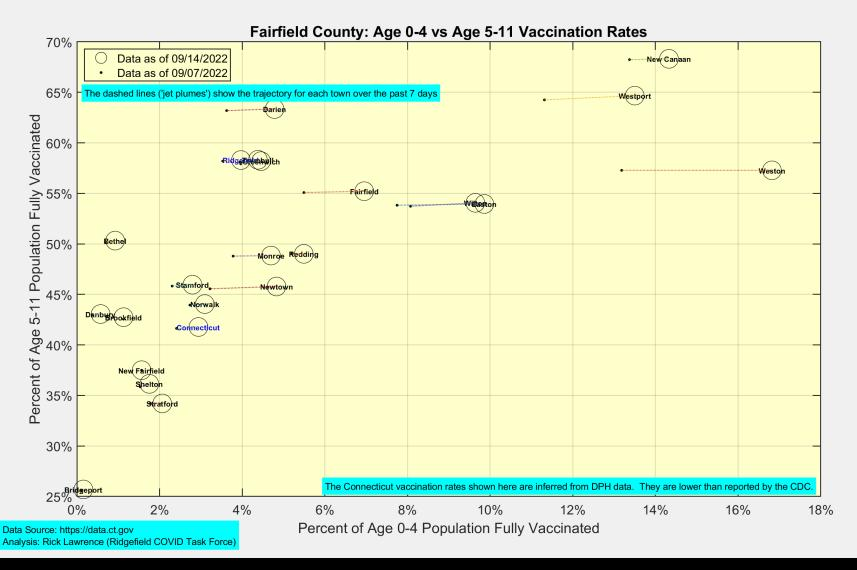




## **New Case Rates vs Vaccination Rates for Towns in Fairfield County**

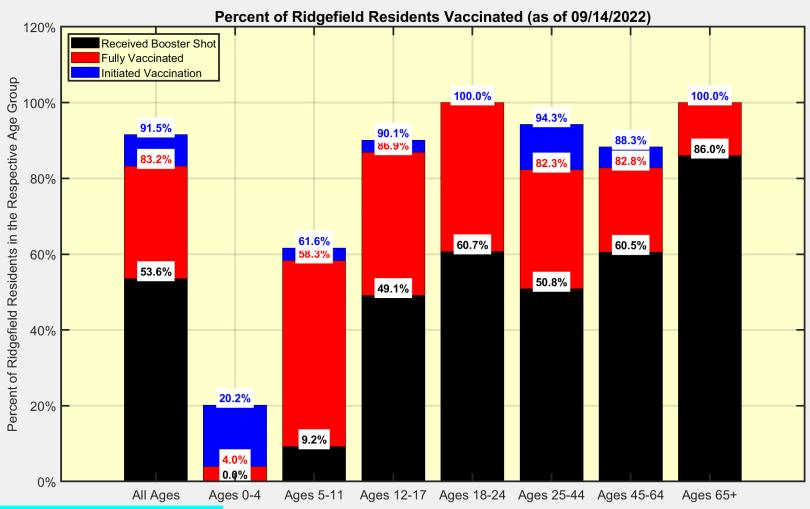


## **Child Vaccination Rates for Towns in Fairfield County**





# **Latest Vaccination Rates for Ridgefield Residents**



Data Source: https://data.ct.gov Analysis: Rick Lawrence (Ridgefield COVID Task Force)

