Ridgefield COVID Summary

Ridgefield COVID-19 Task Force



Data downloaded from https://data.ct.gov/browse?category=Health+and+Human+Services https://covid.cdc.gov/covid-data-tracker/#vaccinations

Thursday, 09/02/2021

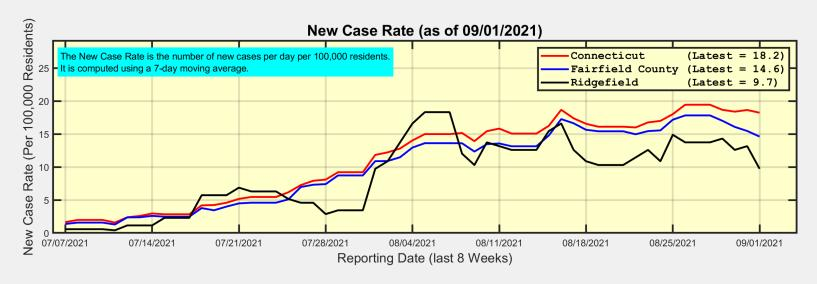
Ridgefield Summary

Ridgefield	Wednesday 09/01/2021	Tuesday 08/31/2021		
Number of New Cases Reported	1	2		
New Case Rate (per 100,000 Residents)	9.7	13.2		
New Test Rate (per 100,000 Residents)	539.7	516.8		
Test Positivity	1.8%	2.5%		
Fairfield County	Wednesday 09/01/2021	Tuesday 08/31/2021		
Number of New Cases Reported	158	127		
New Case Rate (per 100,000 Residents)	14.6	15.5 495.8		
New Test Rate (per 100,000 Residents)	493.9			
Test Positivity	3.0%	3.1%		
Currently Hospitalized	76	78		
Data Source: https://data.ct.gov. This report reflects data reported to the State through Wednesday 09/01/2021.				

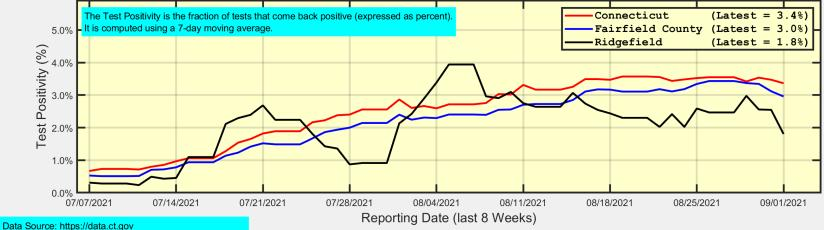
The New Case Rate, New Test Rate, and Test Positivity are computed using 7-day moving averages.



New Case Rates and Test Positivity for Connecticut, Fairfield County, and Ridgefield



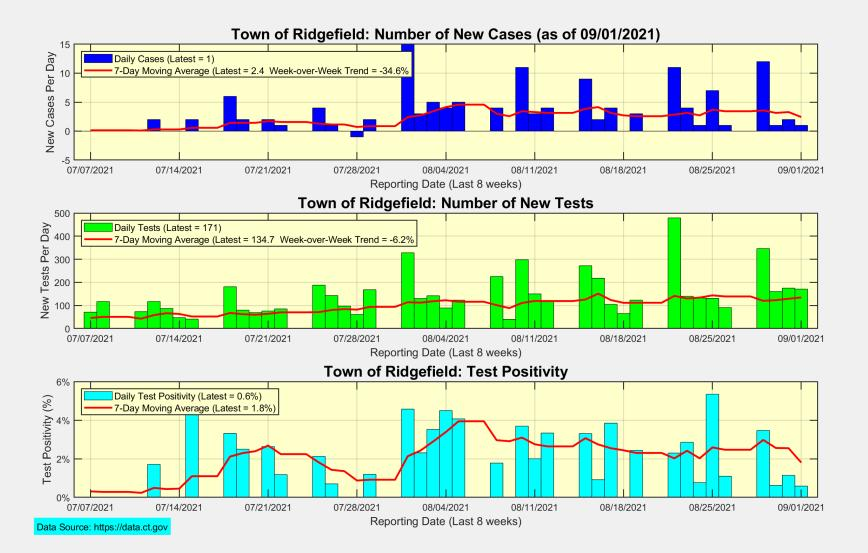
Test Positivity (as of 09/01/2021)



Analysis by Rick Lawrence (Ridgefield COVID Task Force)

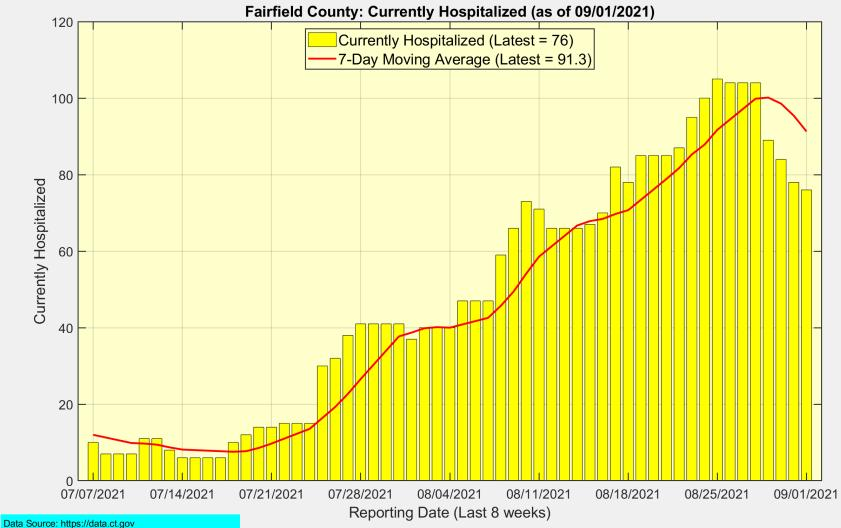


New Cases, New Tests, and Test Positivity for Ridgefield





Currently Hospitalized in Fairfield County



Analysis: Rick Lawrence (Ridgefield COVID Task Force)



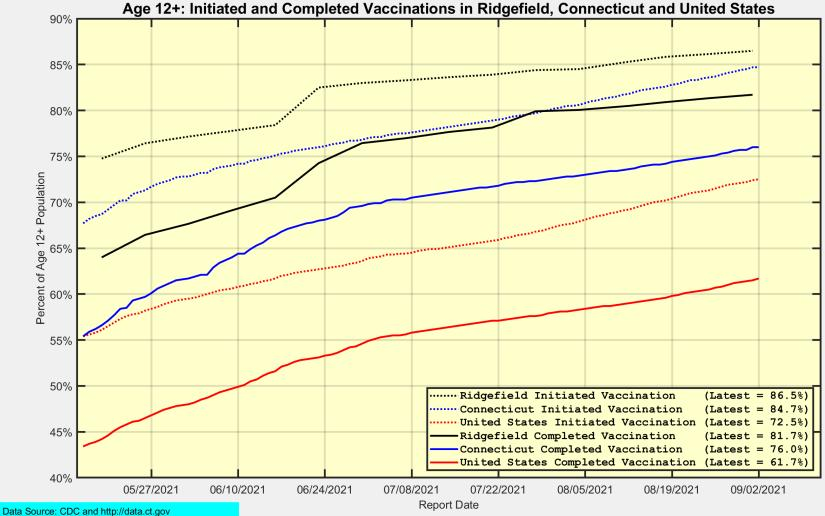
Connecticut and US Vaccination Summary

Connecticut (as of Thursday September 02, 2021)	Cumulative	Daily		
Doses Delivered	5,358,265	14,459		
Doses Administered	4,839,352	8,706		
Percent of Age 12+ Population Who Have Completed Vaccination	76.0%			
Connecticut Rank Among 50 States and DC	2			
Percent of Age 12+ Population Who Have Initiated Vaccination	84.7%			
Connecticut Rank Among 50 States and DC	4			
United States (as of Thursday September 02, 2021)	Cumulative	Daily		
Doses Delivered	445,672,595	1,584,344		
Doses Administered	372,116,617	906,992		
Percent of Age 12+ Population Who Have Completed Vaccination	61.7%			
Percent of Age 12+ Population Who Have Initiated Vaccination	72.5%			
Data Source: https://covid.cdc.gov/covid-data-tracker/#vaccinations.				

The Daily numbers are the most recent 7-day moving averages.



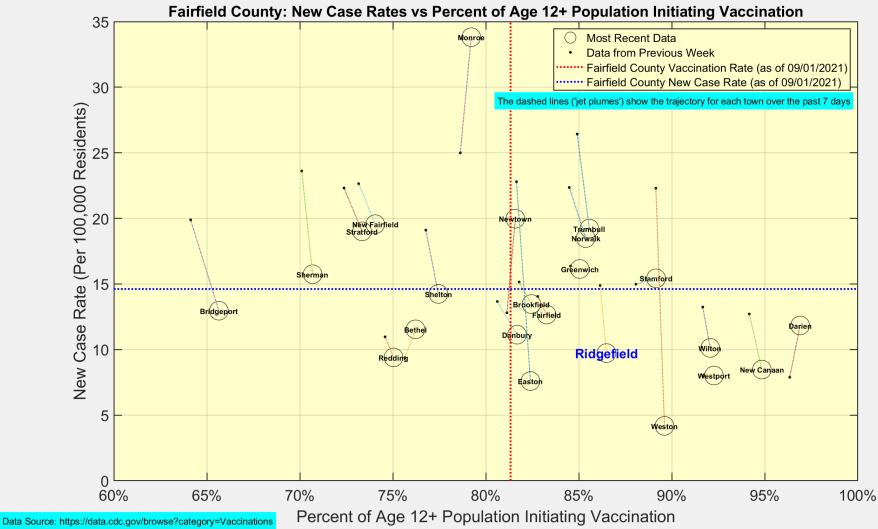
Initiated and Completed Vaccination Percents for Age 12+ (Vaccine-Eligible) Population



Analysis: Rick Lawrence (Ridgefield COVID Task Force)



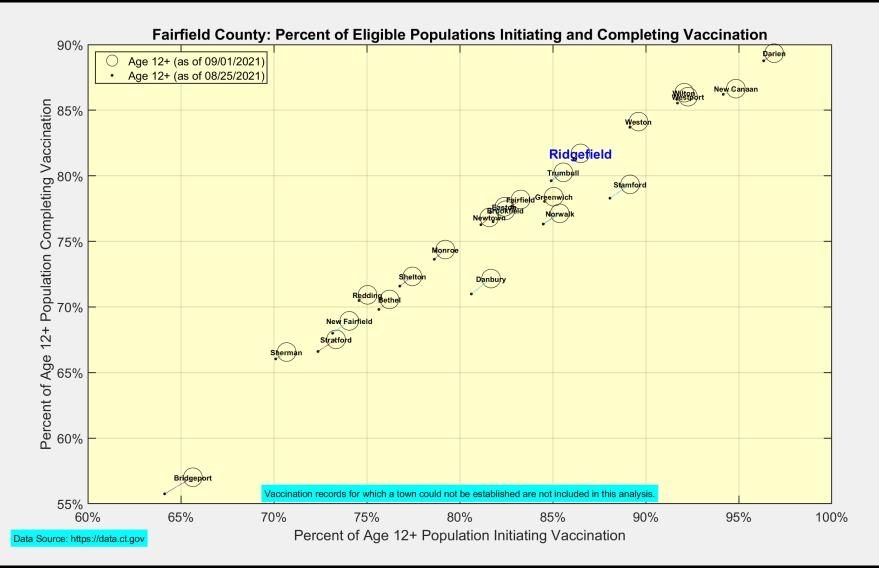
New Case Rates vs Vaccination Rates for Towns in Fairfield County



Analysis: Rick Lawrence (Ridgefield COVID Task Force)

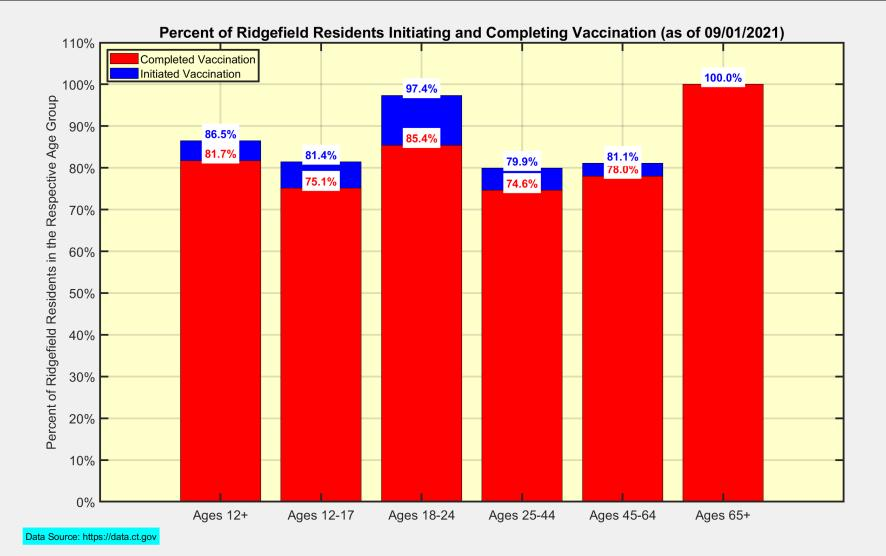


Latest Vaccination Rates for Towns in Fairfield County





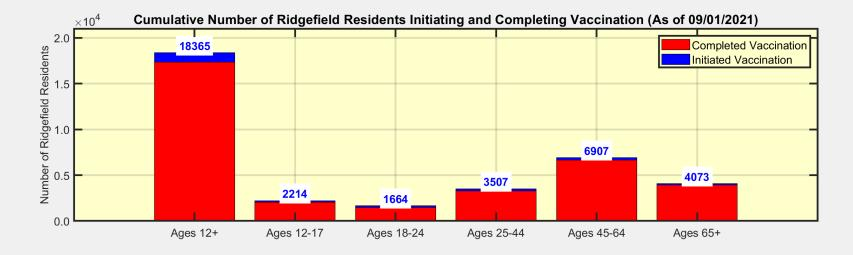
Latest Vaccination Rates for Ridgefield Residents



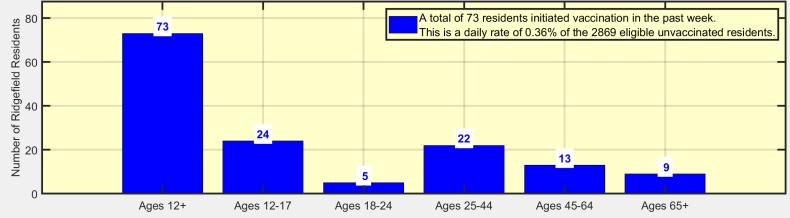


Slide 10

Vaccination Numbers for Ridgefield Residents



Number of Ridgefield Residents Initiating Vaccination in the Past Week



Data Source: https://data.ct.gov

