Ridgefield COVID Summary

Ridgefield COVID-19 Task Force



Data downloaded from https://data.ct.gov/browse?category=Health+and+Human+Services https://covid.cdc.gov/covid-data-tracker/#vaccinations

Thursday, September 15, 2022

Ridgefield Summary

Ridgefield	Wednesday 09/14/2022	Tuesday 09/13/2022
Number of New Cases Reported	4	1
New Case Rate (per 100,000 Residents)	41.2	48.1
New Test Rate (per 100,000 Residents)	176.3	178.0
Test Positivity	23.4%	27.0%
Fairfield County	Wednesday 09/14/2022	Tuesday 09/13/2022
Number of New Cases Reported	125	167
New Case Rate (per 100,000 Residents)	22.5	23.3
New Test Rate (per 100,000 Residents)	175.4	174.7
Test Positivity	12.8%	13.3%
Currently Hospitalized	67	62
Data Source: https://data.ct.gov. This report reflects data reported to the State through Wednesday 09/14/2022.		

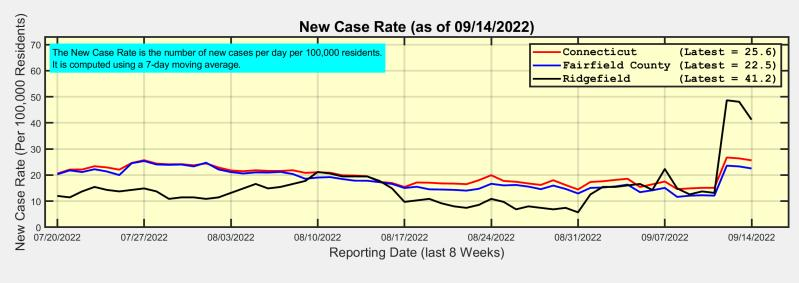
Data Source: https://data.ct.gov. This report reflects data reported to the State through Wednesday 09/14/2022.

The New Case Rate, New Test Rate, and Test Positivity are computed using 7-day moving averages.

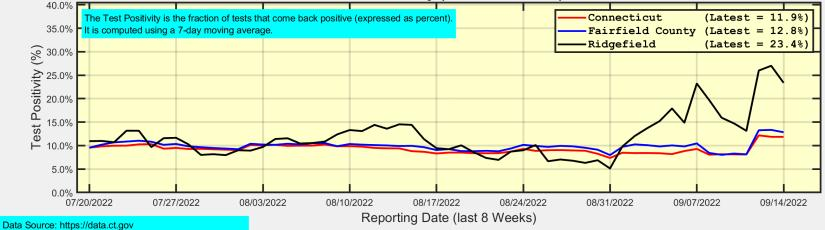
These data do not include Covid-19 tests administered at home and hence under-estimate the actual number of cases.



New Case Rates and Test Positivity for Connecticut, Fairfield County, and Ridgefield

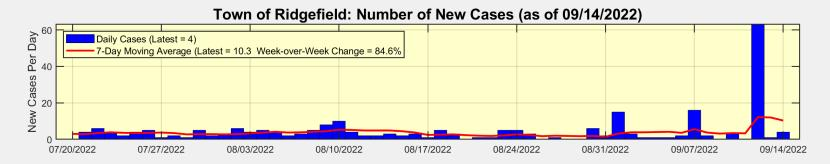


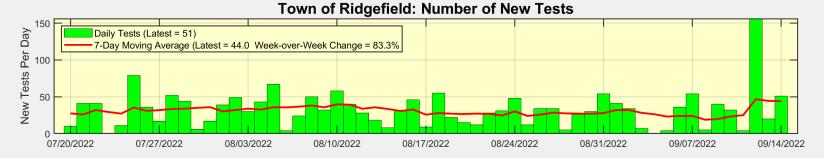
Test Positivity (as of 09/14/2022)

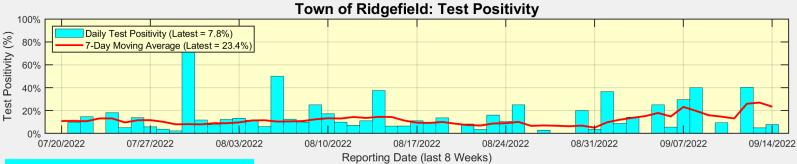




New Cases, New Tests, and Test Positivity for Ridgefield



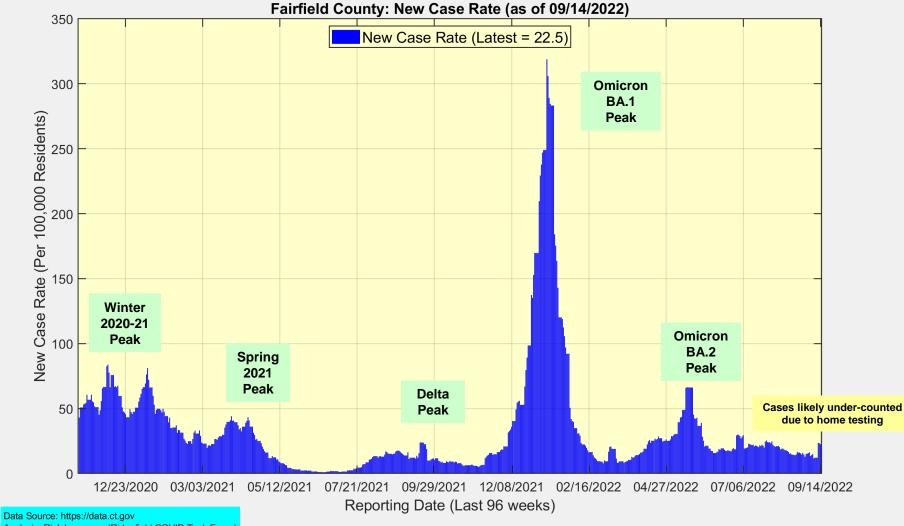




Data Source: https://data.ct.gov Analysis by Rick Lawrence (Ridgefield COVID Task Force)

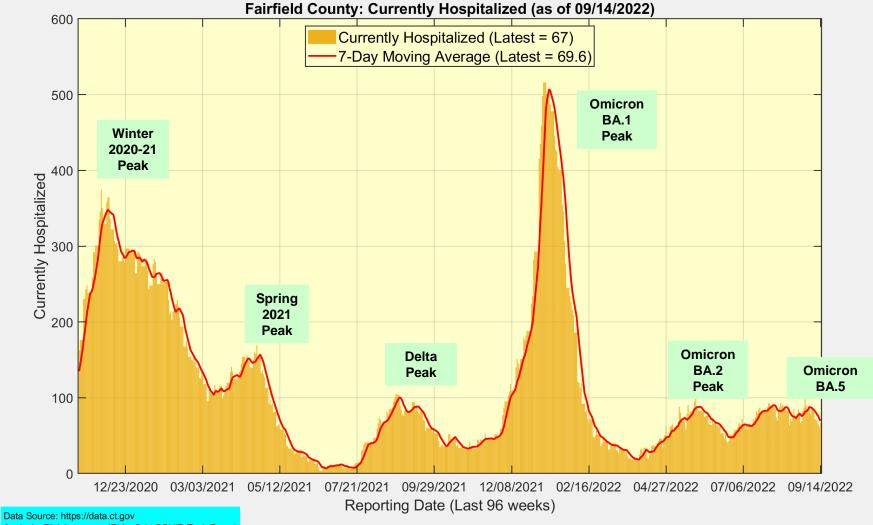


Fairfield County: New Case Rate



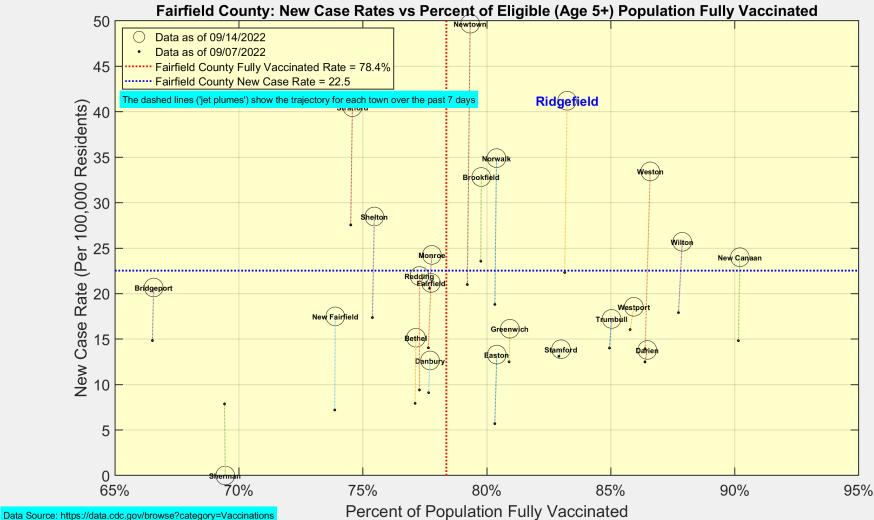


Fairfield County: Currently Hospitalized



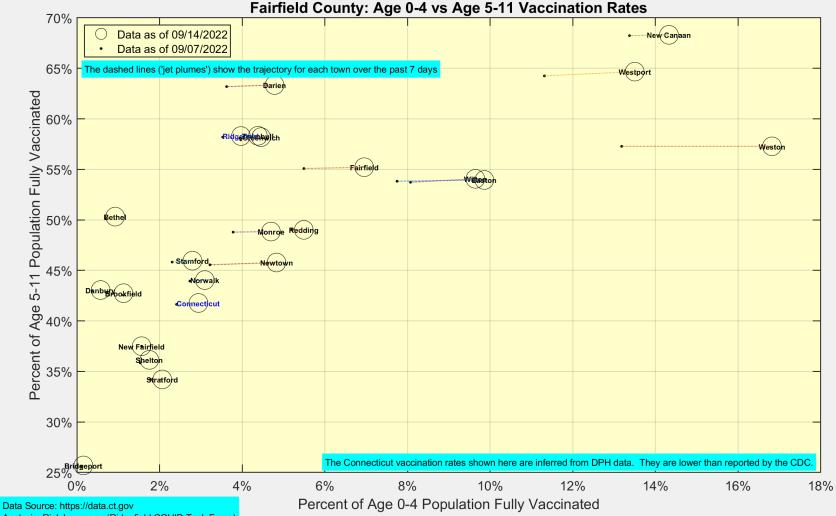


New Case Rates vs Vaccination Rates for Towns in Fairfield County





Child Vaccination Rates for Towns in Fairfield County





Latest Vaccination Rates for Ridgefield Residents

