Ridgefield COVID Summary

Ridgefield COVID-19 Task Force



Data downloaded from https://data.ct.gov/browse?category=Health+and+Human+Services https://covid.cdc.gov/covid-data-tracker/#vaccinations

Wednesday, September 14, 2022

Ridgefield Summary

Tuesday 09/13/2022	Monday 09/12/2022
1	63
48.1	48.7
178.0	187.2
27.0%	26.0%
Tuesday 09/13/2022	Monday 09/12/2022
167	824
107	024
23.3	23.6
23.3	23.6
	1 48.1 178.0 27.0%

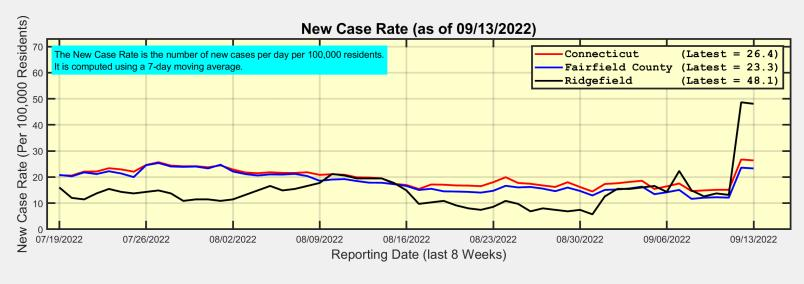
Data Source: https://data.ct.gov. This report reflects data reported to the State through Tuesday 09/13/2022.

The New Case Rate, New Test Rate, and Test Positivity are computed using 7-day moving averages.

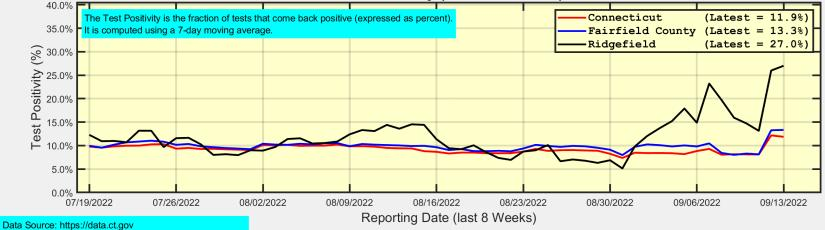
These data do not include Covid-19 tests administered at home and hence under-estimate the actual number of cases.



New Case Rates and Test Positivity for Connecticut, Fairfield County, and Ridgefield



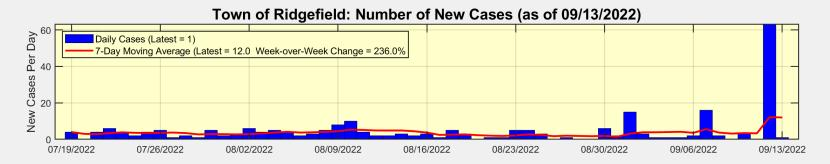
Test Positivity (as of 09/13/2022)

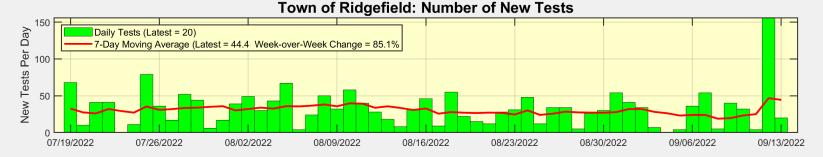


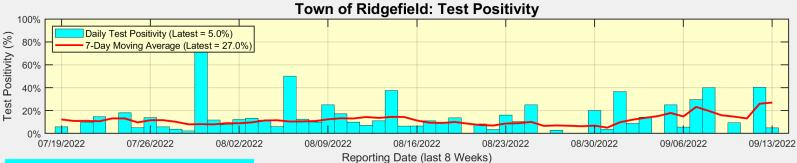
Analysis by Rick Lawrence (Ridgefield COVID Task Force)



New Cases, New Tests, and Test Positivity for Ridgefield



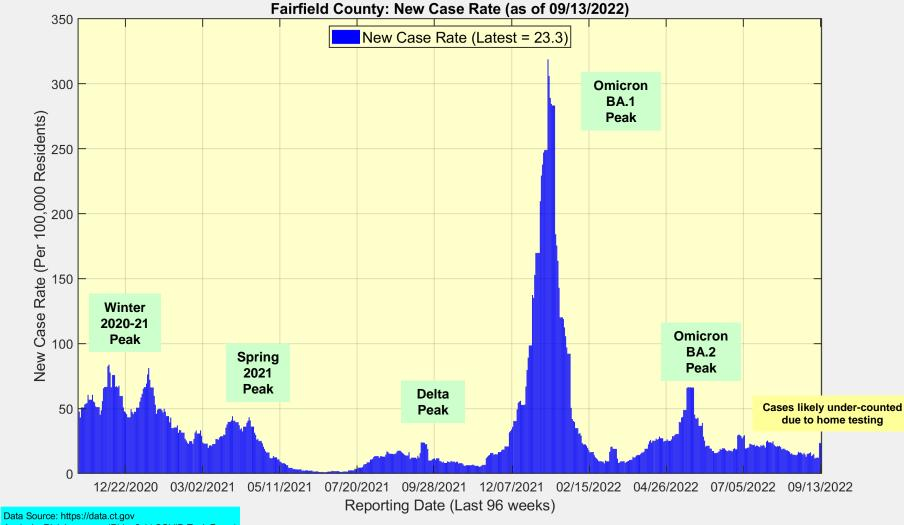




Data Source: https://data.ct.gov Analysis by Rick Lawrence (Ridgefield COVID Task Force)



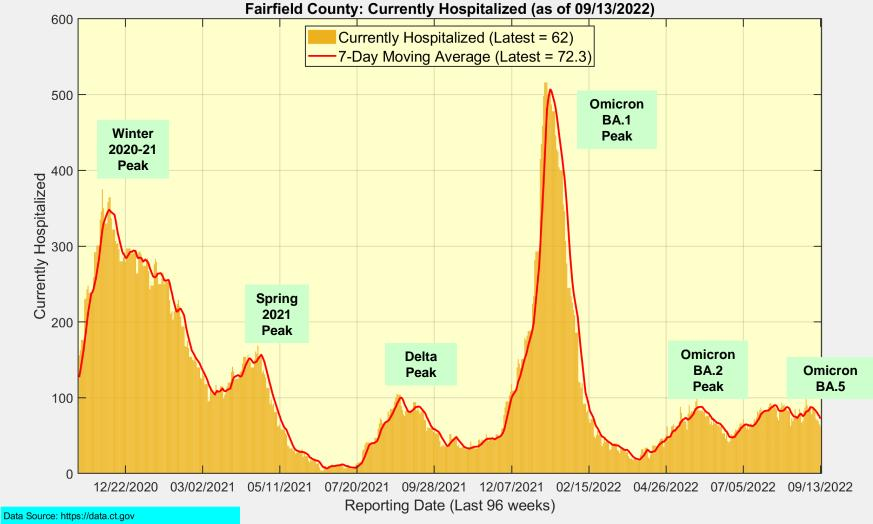
Fairfield County: New Case Rate



Analysis: Rick Lawrence (Ridgefield COVID Task Force)



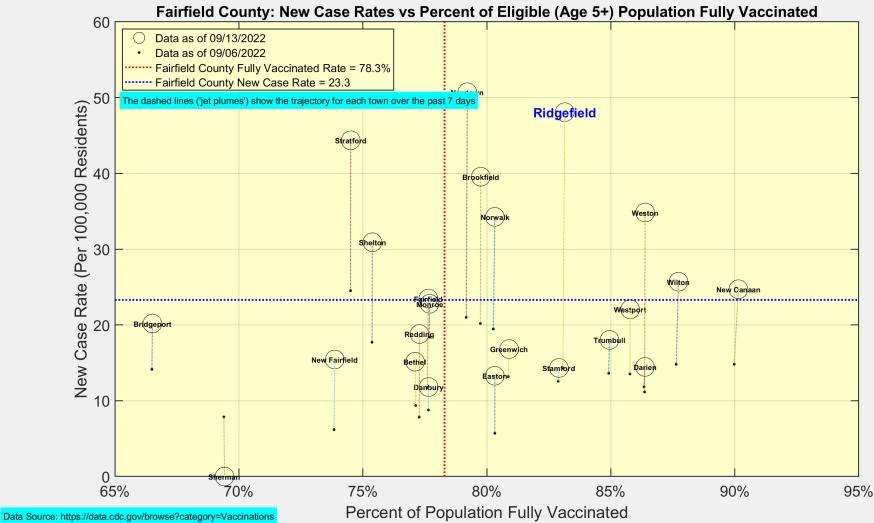
Fairfield County: Currently Hospitalized



Analysis: Rick Lawrence (Ridgefield COVID Task Force)

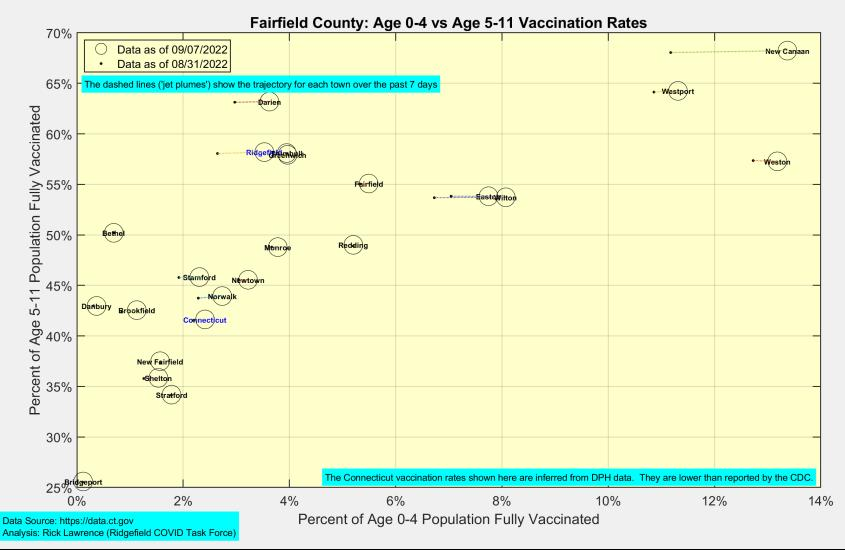


New Case Rates vs Vaccination Rates for Towns in Fairfield County



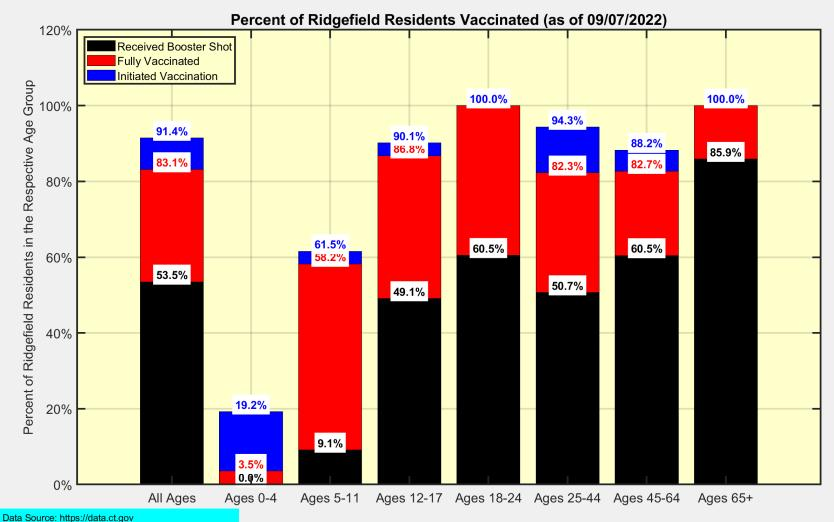


Child Vaccination Rates for Towns in Fairfield County





Latest Vaccination Rates for Ridgefield Residents



Analysis: Rick Lawrence (Ridgefield COVID Task Force)

