### **Ridgefield COVID Summary**

#### **Ridgefield COVID-19 Task Force**



Data downloaded from https://data.ct.gov/browse?category=Health+and+Human+Services https://covid.cdc.gov/covid-data-tracker/#vaccinations

Tuesday, September 13, 2022

# **Ridgefield Summary**

| Ridgefield  | Monday 09/12/2022        | Sunday 09/11/2022              |
|---|--------------------------|--------------------------------|
| Number of New Cases Reported  | 63                       | 0                              |
| New Case Rate (per 100,000 Residents)                                 | 48.7                     | 13.2                           |
| New Test Rate (per 100,000 Residents)                                 | 187.2                    | 100.2                          |
| Test Positivity   | 26.0%                    | 13.1%                          |
|   |                          |                                |
|   |                          |                                |
| Fairfield County  | Monday 09/12/2022        | Sunday 09/11/2022              |
| Fairfield County Number of New Cases Reported                         | Monday 09/12/2022<br>824 | <b>Sunday 09/11/2022</b><br>54 |
|   |                          |                                |
| Number of New Cases Reported  | 824                      | 54                             |
| Number of New Cases Reported<br>New Case Rate (per 100,000 Residents) | 824<br>23.6              | 54<br>12.1                     |

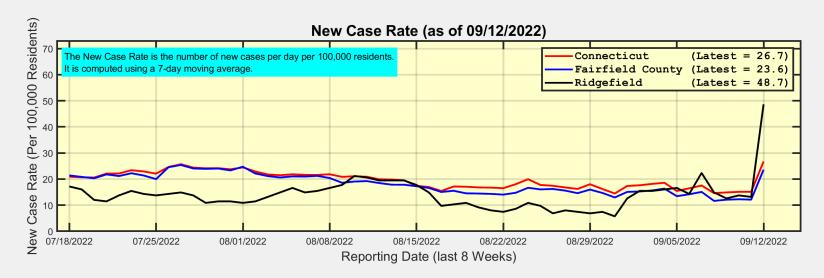
Data Source: https://data.ct.gov. This report reflects data reported to the State through Monday 09/12/2022.

The New Case Rate, New Test Rate, and Test Positivity are computed using 7-day moving averages.

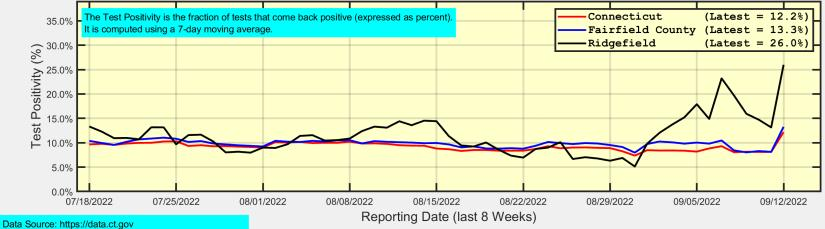
These data do not include Covid-19 tests administered at home and hence under-estimate the actual number of cases.



## New Case Rates and Test Positivity for Connecticut, Fairfield County, and Ridgefield

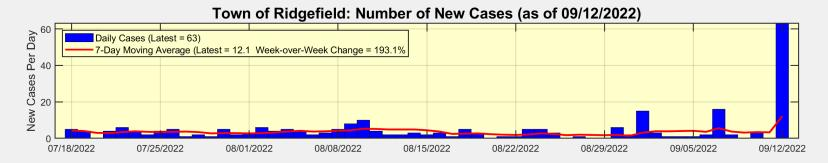


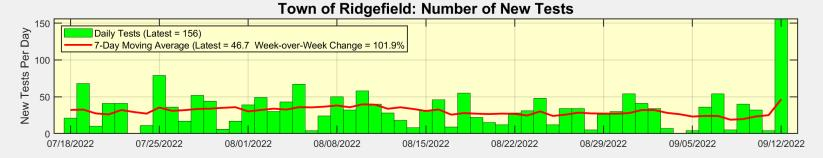
Test Positivity (as of 09/12/2022)

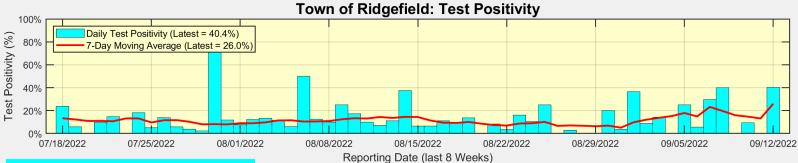




#### New Cases, New Tests, and Test Positivity for Ridgefield



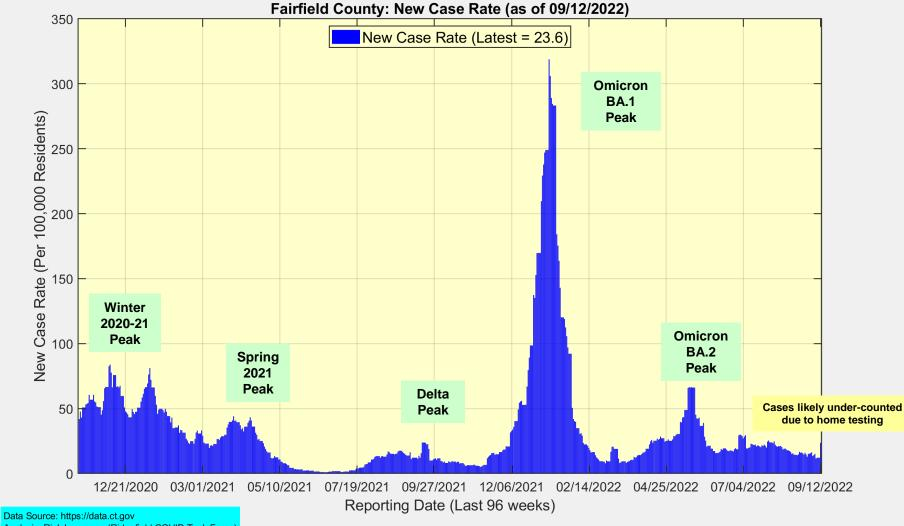




Data Source: https://data.ct.gov Analysis by Rick Lawrence (Ridgefield COVID Task Force)

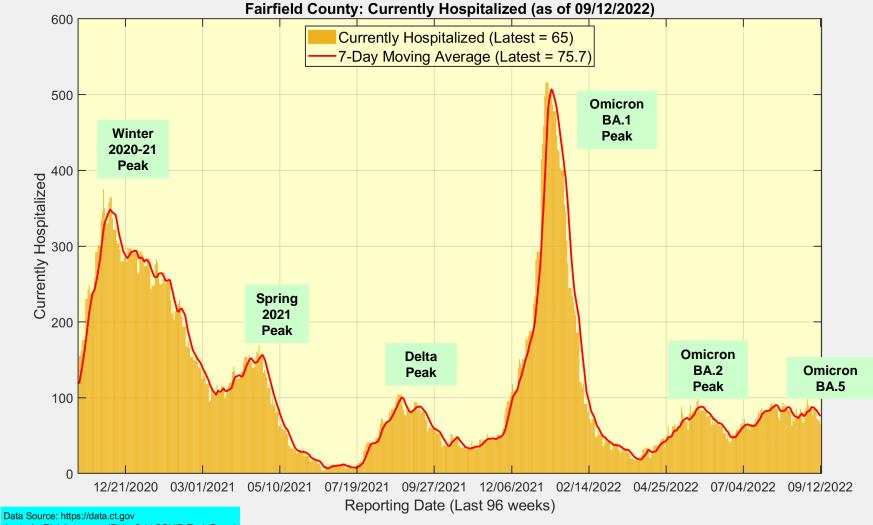


## Fairfield County: New Case Rate



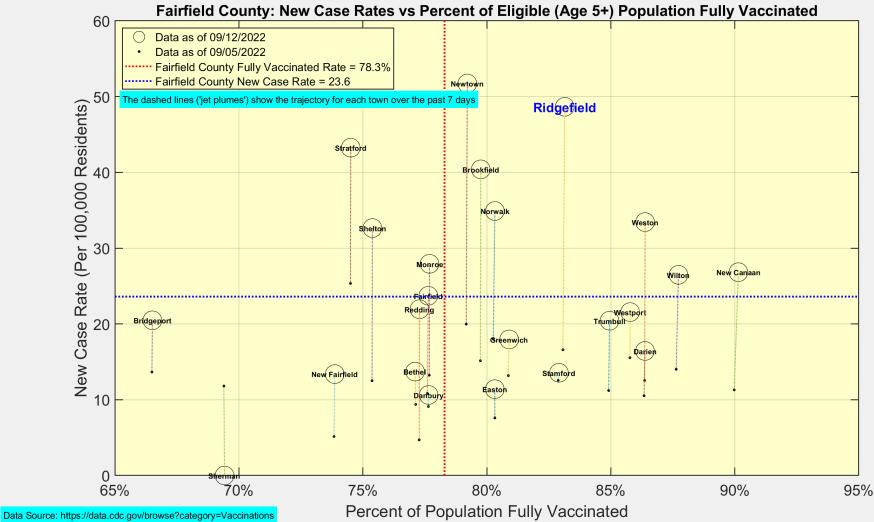


# **Fairfield County: Currently Hospitalized**



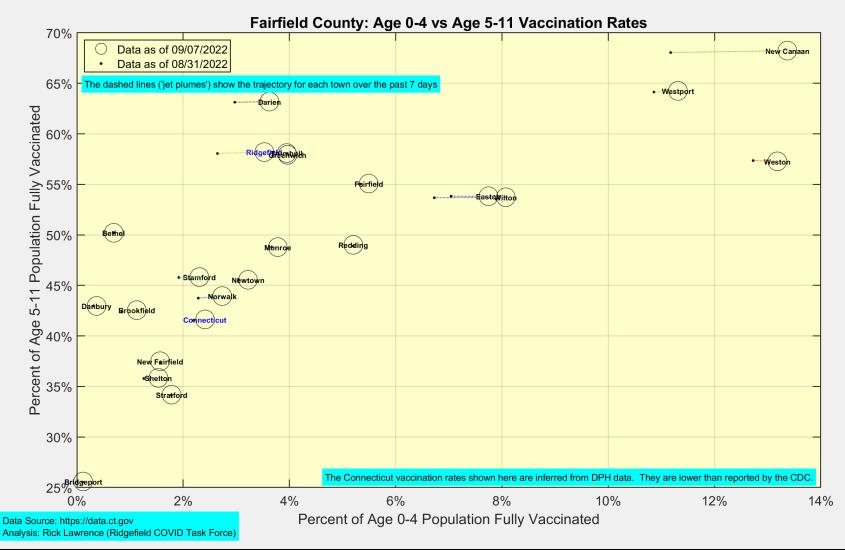


## New Case Rates vs Vaccination Rates for Towns in Fairfield County





#### **Child Vaccination Rates for Towns in Fairfield County**





## Latest Vaccination Rates for Ridgefield Residents

