Ridgefield COVID Summary

Ridgefield COVID-19 Task Force



Data downloaded from

https://data.ct.gov/browse?category=Health+and+Human+Services https://covid.cdc.gov/covid-data-tracker/#vaccinations

Thursday, September 01, 2022

Ridgefield Summary

Ridgefield	Wednesday 08/31/2022	Tuesday 08/30/2022
Number of New Cases Reported	2	6
New Case Rate (per 100,000 Residents)	5.7	7.4
New Test Rate (per 100,000 Residents)	111.6	108.2
Test Positivity	5.1%	6.9%
Fairfield County	Wednesday 08/31/2022	Tuesday 08/30/2022
Number of New Cases Reported	Wednesday 08/31/2022 116	Tuesday 08/30/2022 138
	<u>, , , , , , , , , , , , , , , , , , , </u>	
Number of New Cases Reported	116	138
Number of New Cases Reported New Case Rate (per 100,000 Residents)	116 13.0	138 14.7

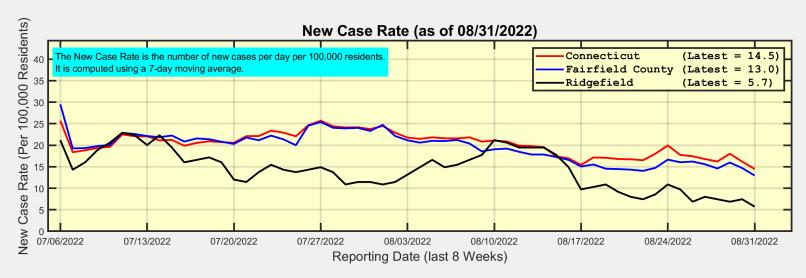
Data Source: https://data.ct.gov. This report reflects data reported to the State through Wednesday 08/31/2022.

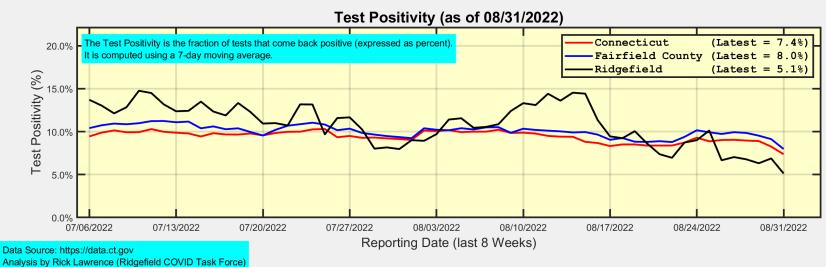
The New Case Rate, New Test Rate, and Test Positivity are computed using 7-day moving averages.

These data do not include Covid-19 tests administered at home and hence under-estimate the actual number of cases.

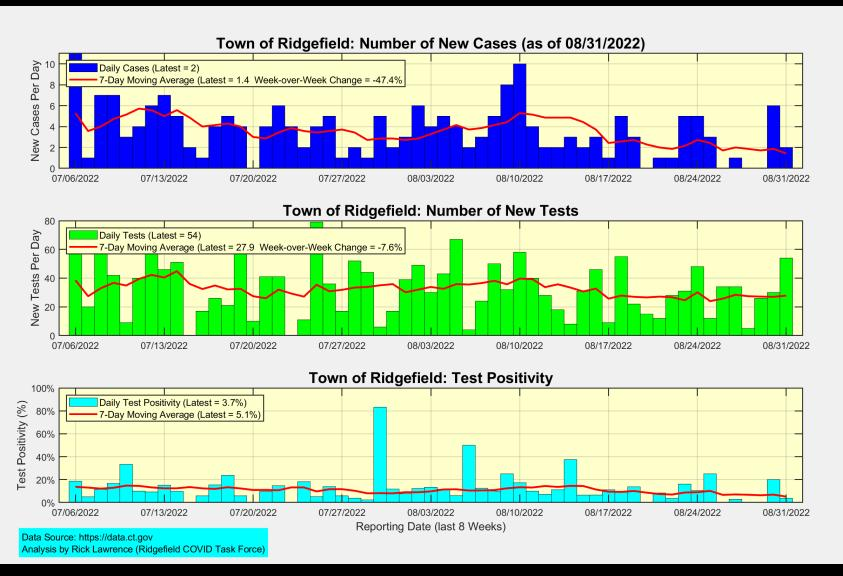


New Case Rates and Test Positivity for Connecticut, Fairfield County, and Ridgefield

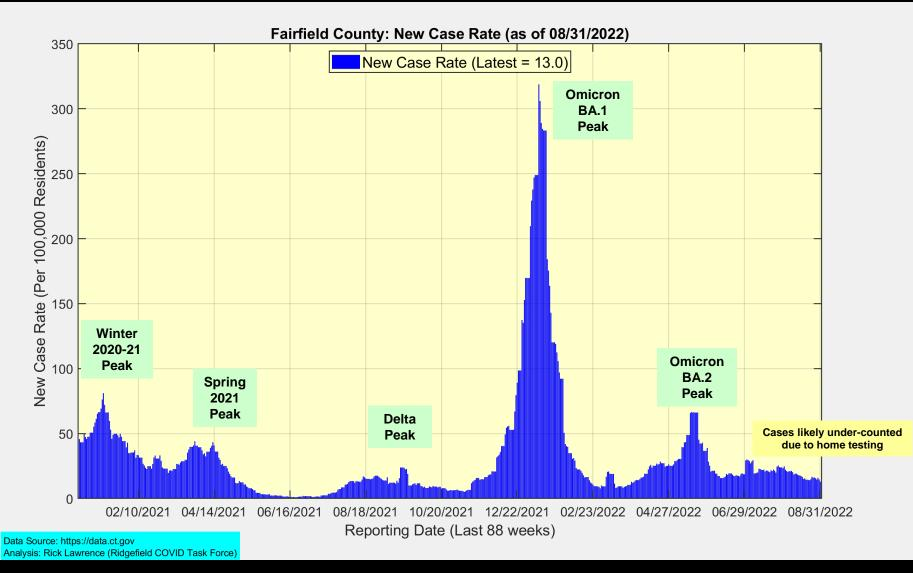




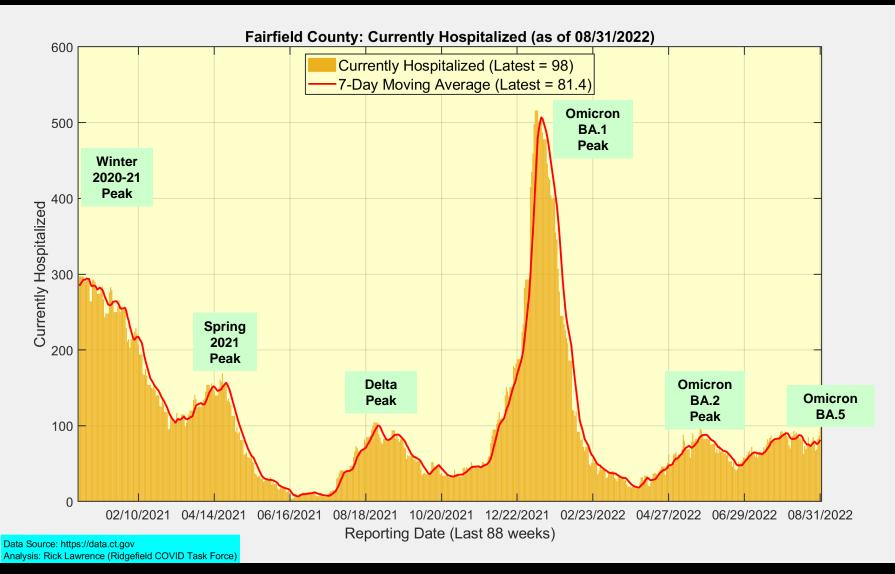
New Cases, New Tests, and Test Positivity for Ridgefield



Fairfield County: New Case Rate

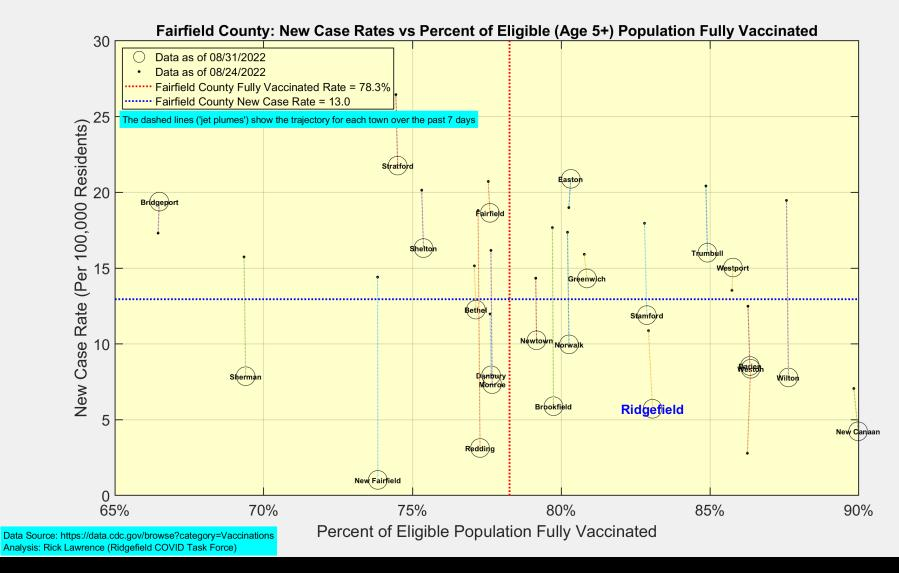


Fairfield County: Currently Hospitalized



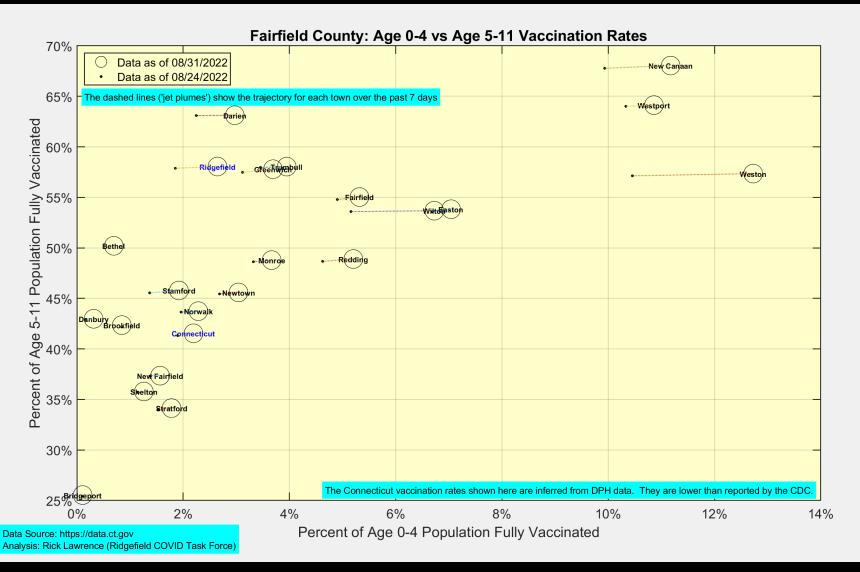


New Case Rates vs Vaccination Rates for Towns in Fairfield County



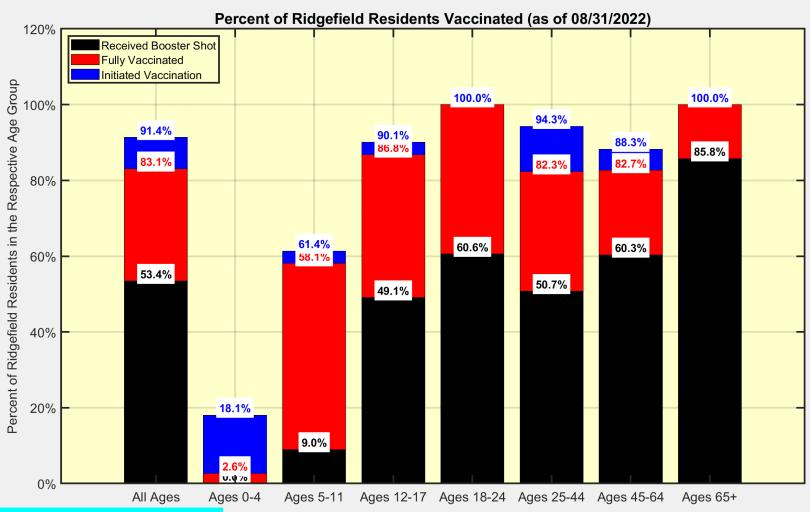


Child Vaccination Rates for Towns in Fairfield County





Latest Vaccination Rates for Ridgefield Residents



Data Source: https://data.ct.gov Analysis: Rick Lawrence (Ridgefield COVID Task Force)

