Ridgefield COVID Summary

Ridgefield COVID-19 Task Force



Data downloaded from

https://data.ct.gov/browse?category=Health+and+Human+Services https://covid.cdc.gov/covid-data-tracker/#vaccinations

Monday, September 12, 2022

Ridgefield Summary

Ridgefield	Sunday 09/11/2022	Saturday 09/10/2022
Number of New Cases Reported	0	3
New Case Rate (per 100,000 Residents)	13.2	13.7
New Test Rate (per 100,000 Residents)	100.2	93.3
Test Positivity	13.1%	14.7%
Fairfield County	Sunday 09/11/2022	Saturday 09/10/2022
Fairfield County Number of New Cases Reported	Sunday 09/11/2022 54	Saturday 09/10/2022 67
2	<u> </u>	,
Number of New Cases Reported	54	67
Number of New Cases Reported New Case Rate (per 100,000 Residents)	54 12.1	67 12.3

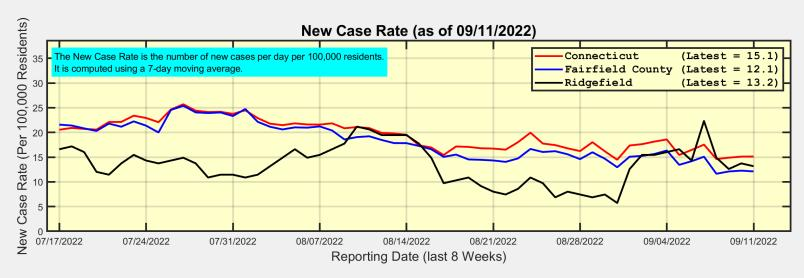
Data Source: https://data.ct.gov. This report reflects data reported to the State through Sunday 09/11/2022.

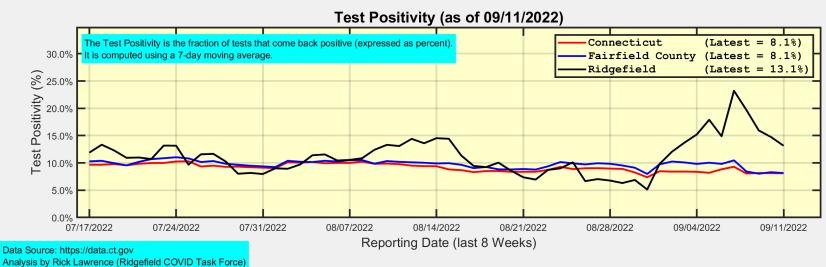
The New Case Rate, New Test Rate, and Test Positivity are computed using 7-day moving averages.

These data do not include Covid-19 tests administered at home and hence under-estimate the actual number of cases.

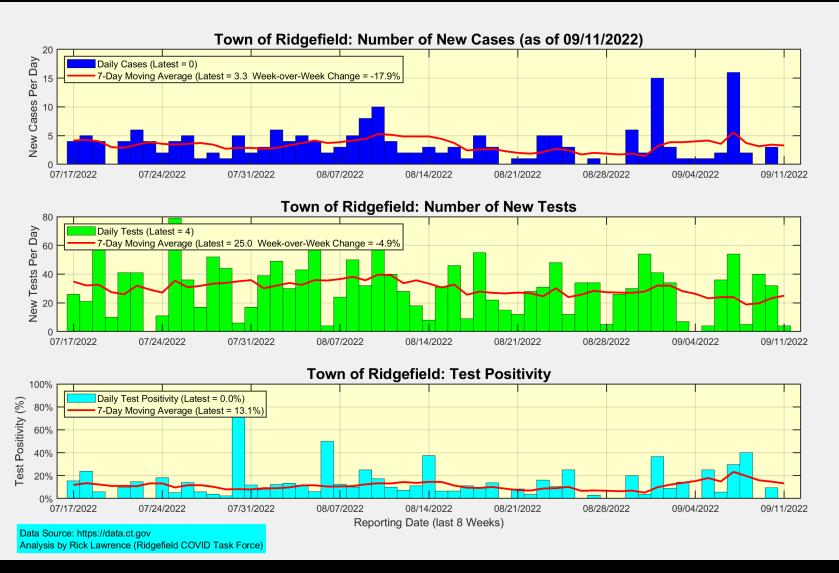


New Case Rates and Test Positivity for Connecticut, Fairfield County, and Ridgefield

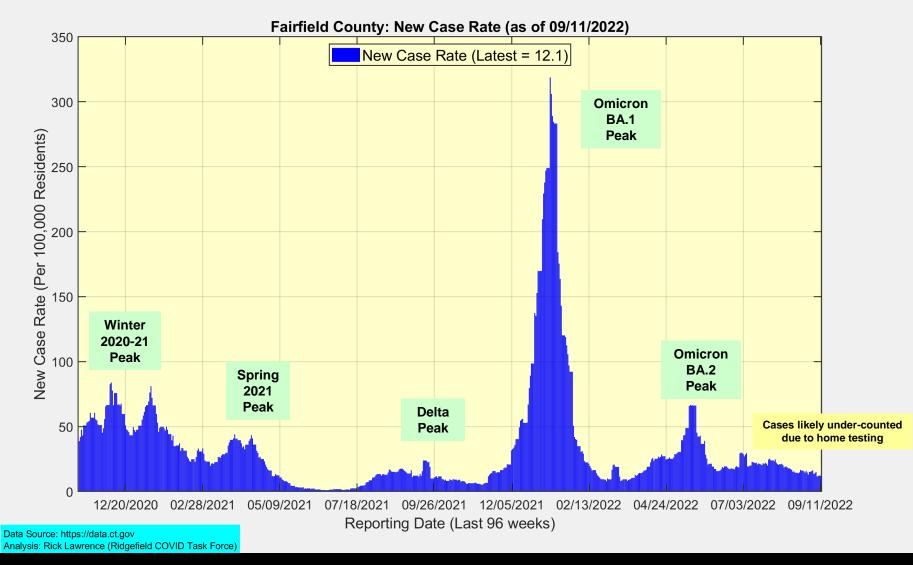




New Cases, New Tests, and Test Positivity for Ridgefield

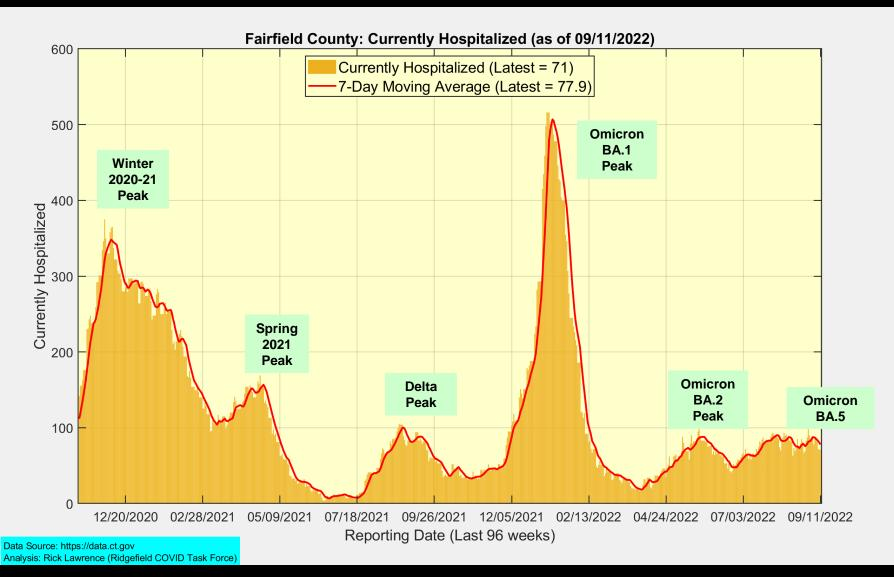


Fairfield County: New Case Rate



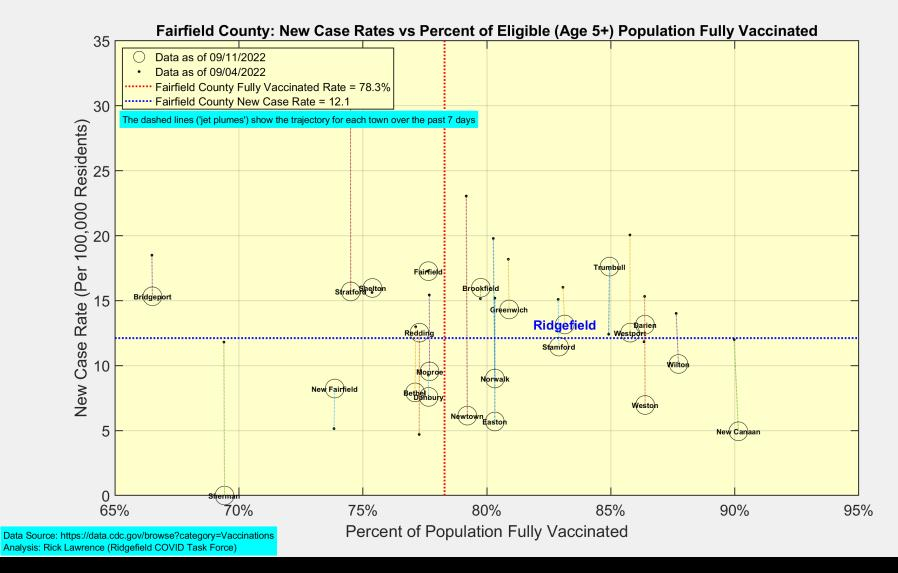


Fairfield County: Currently Hospitalized

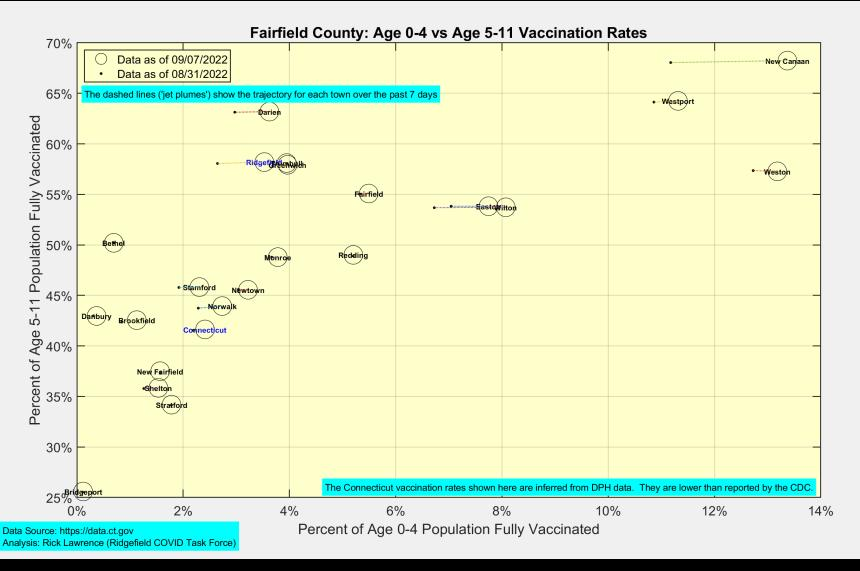




New Case Rates vs Vaccination Rates for Towns in Fairfield County

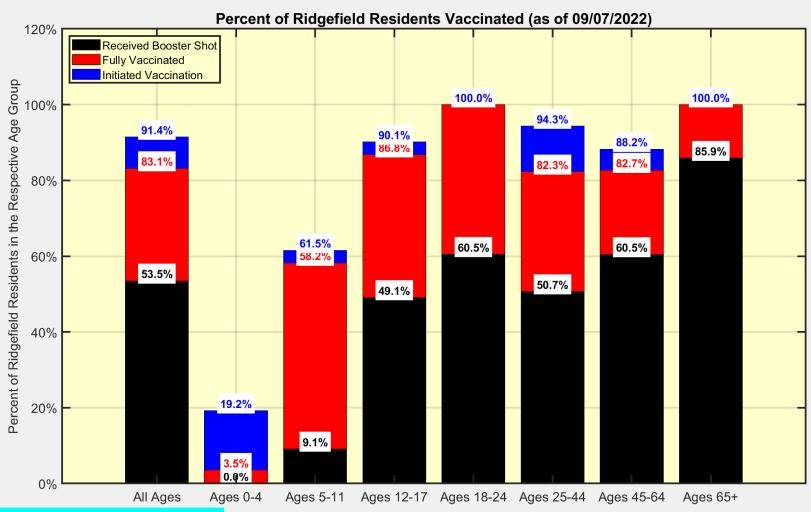


Child Vaccination Rates for Towns in Fairfield County





Latest Vaccination Rates for Ridgefield Residents



Data Source: https://data.ct.gov Analysis: Rick Lawrence (Ridgefield COVID Task Force)

