Ridgefield COVID Summary

Ridgefield COVID-19 Task Force



Data downloaded from

https://data.ct.gov/browse?category=Health+and+Human+Services https://covid.cdc.gov/covid-data-tracker/#vaccinations

Friday, June 24, 2022

Ridgefield Summary

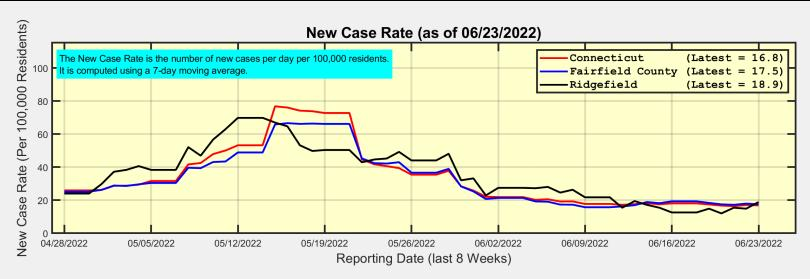
Ridgefield	Thursday 06/23/2022	Wednesday 06/22/2022	
Number of New Cases Reported	8	3	
New Case Rate (per 100,000 Residents)	18.9	14.9	
New Test Rate (per 100,000 Residents)	145.4	147.1	
Test Positivity	13.0%	10.1%	
Fairfield County	Thursday 06/23/2022	Wednesday 06/22/2022	
Fairfield County Number of New Cases Reported	Thursday 06/23/2022 225	Wednesday 06/22/2022 182	
•	• •	,	
Number of New Cases Reported	225	182	
Number of New Cases Reported New Case Rate (per 100,000 Residents)	225 17.5	182 17.9	

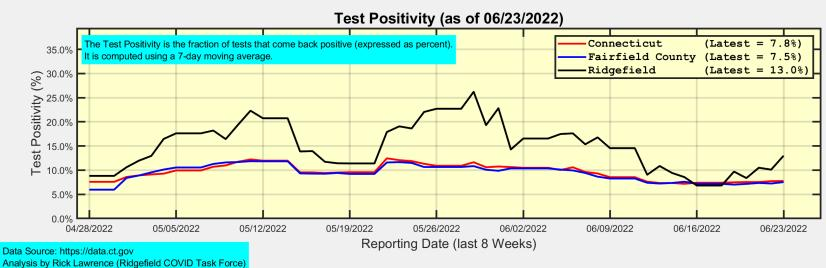
Data Source: https://data.ct.gov. This report reflects data reported to the State through Thursday 06/23/2022.

The New Case Rate, New Test Rate, and Test Positivity are computed using 7-day moving averages.



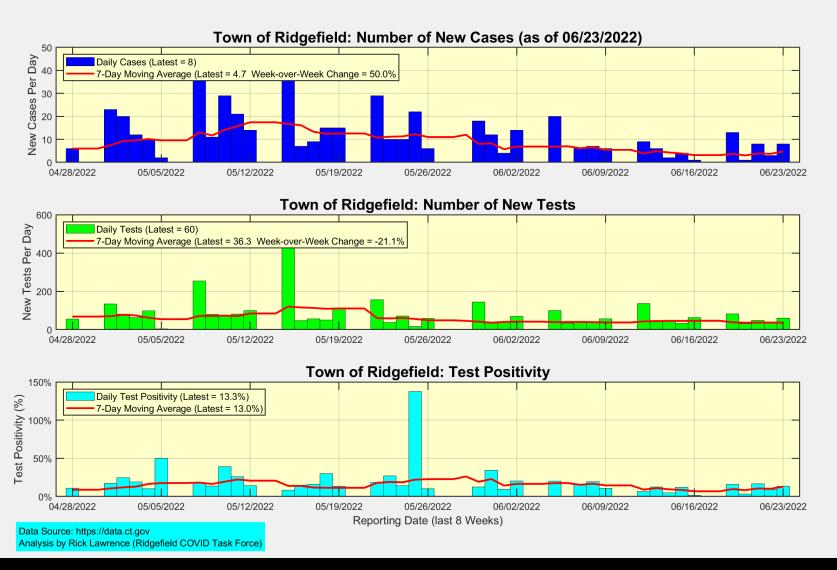
New Case Rates and Test Positivity for Connecticut, Fairfield County, and Ridgefield





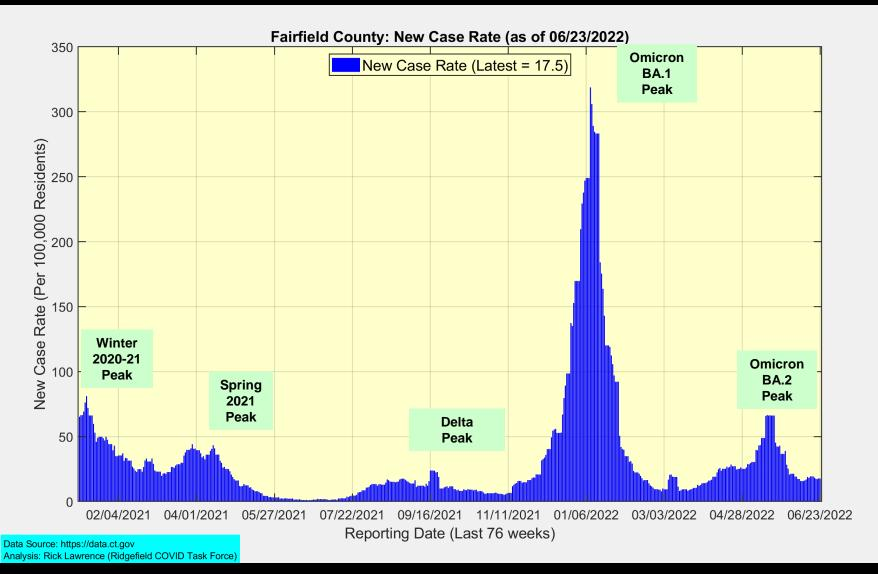


New Cases, New Tests, and Test Positivity for Ridgefield



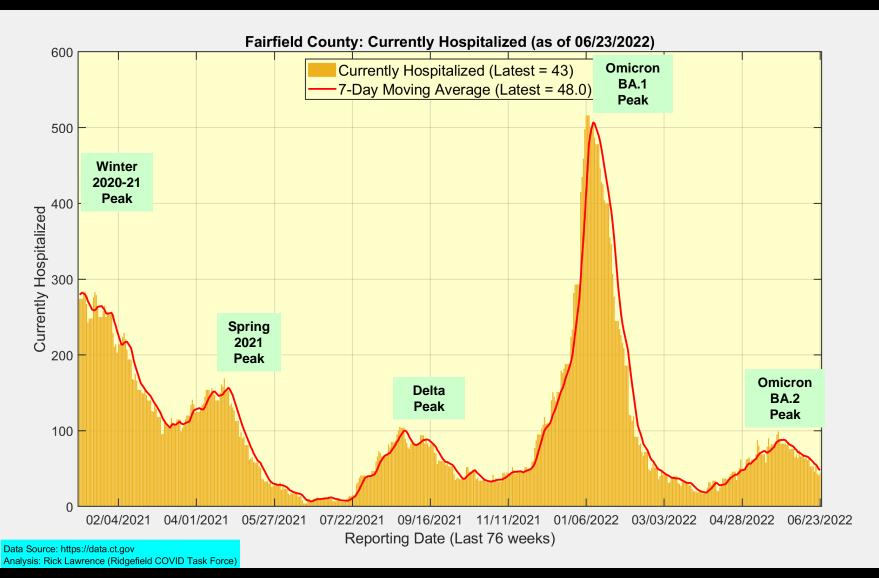


Fairfield County: New Case Rate



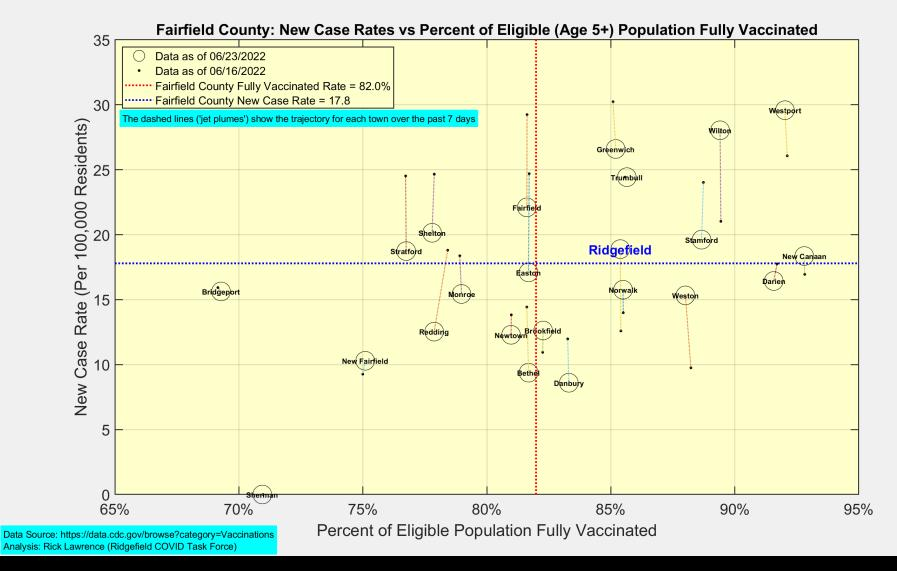


Fairfield County: Currently Hospitalized





New Case Rates vs Vaccination Rates for Towns in Fairfield County



Connecticut and US Vaccination Summary

Connecticut (as of Wednesday June 22, 2022)	Cumulative	Daily
Doses Administered	7,853,405	5,241
Percent of Age 5+ Population Who Have Initiated Vaccination	95.0%	
Connecticut Rank Among 50 States and DC	1	
Percent of Age 5+ Population Who Have Completed Vaccination	84.3%	
Connecticut Rank Among 50 States and DC	4	
Percent of Age 18+ Population Who Have Received Booster Shot	56.6%	
Connecticut Rank Among 50 States and DC	14	
Percent of Age 5-11 Population Who Have Completed Vaccination	51.5%	
Connecticut Rank Among 50 States and DC	5	

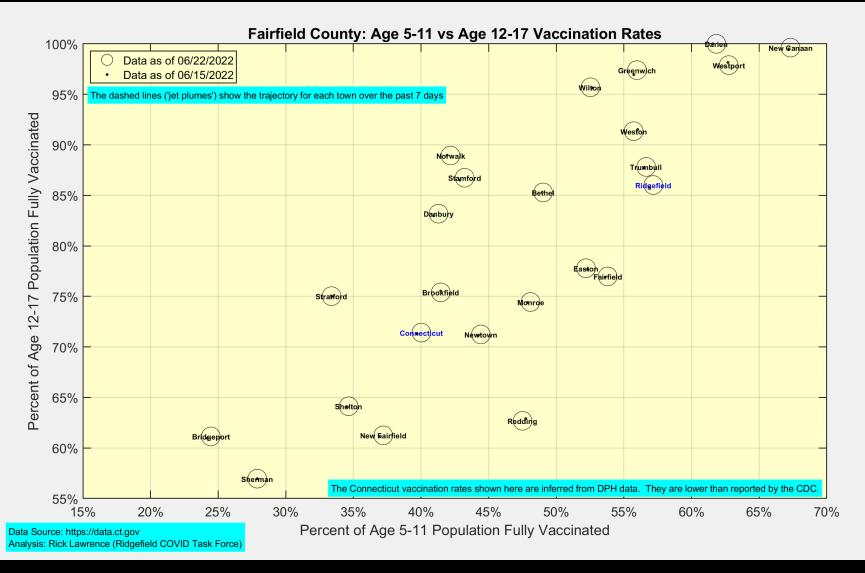
United States (as of Wednesday June 22, 2022)	Cumulative	Daily
Doses Administered	593,739,529	471,145
Percent of Age 5+ Population Who Have Initiated Vaccination	83.0%	
Percent of Age 5+ Population Who Have Completed Vaccination	71.1%	
Percent of Age 18+ Population Who Have Received Booster Shot	50.7%	
Percent of Age 5-11 Population Who Have Completed Vaccination	36.4%	

Data Source: https://covid.cdc.gov/covid-data-tracker/#vaccinations.

The Daily numbers are the most recent 7-day moving averages.

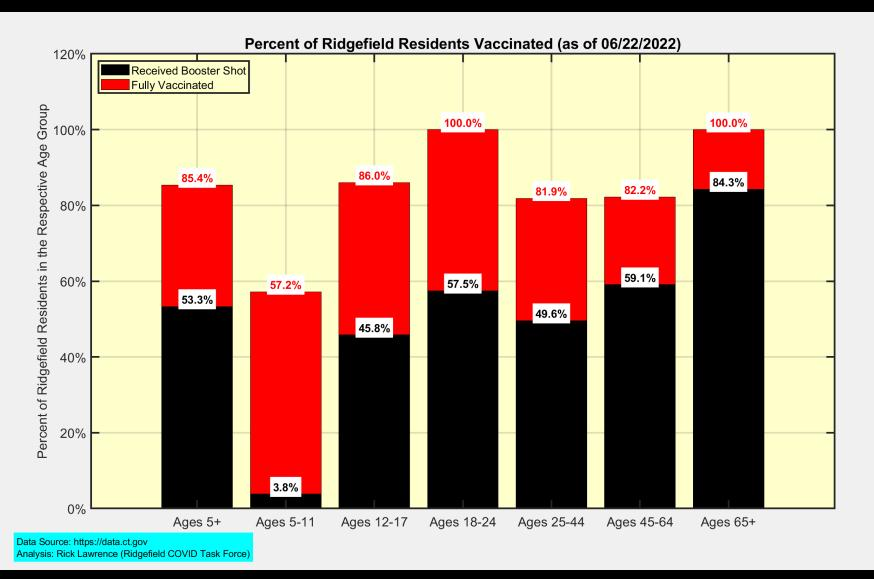


School-Age Vaccination Rates for Towns in Fairfield County





Latest Vaccination Rates for Ridgefield Residents



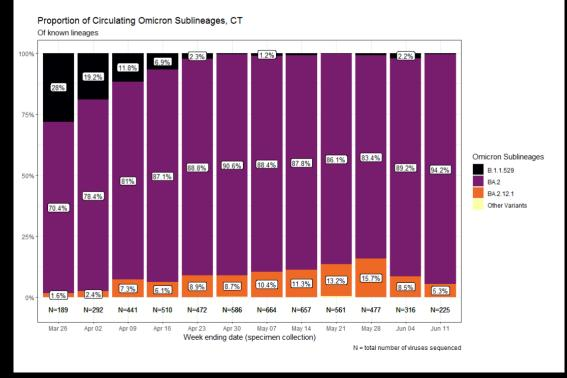


Latest Data for Connecticut shows BA.2 dominates sequenced specimens

The figure below shows the change in proportion of circulating variants of concern by week reported to DPH through June 22, 2022. Variants identified as Omicron are shown by sublineage and all other variants are included as "Other Variants". Data include sequences from specimens with dates of collection from 03/20/2022–06/11/2022.

As of May 19, 2022, the plot below has been updated to reflect the following changes:

- B.1.1.529 includes B.1.1.529, BA.1, BA.1.1, BA.3, BA.4, BA.5, and their sublineages
- BA.2 includes BA.2 and all sublineages except BA.2.12.1
- BA.2.12.1 includes BA.2.12.1



Data Source: https://portal.ct.gov/-/media/Coronavirus/CTDPHCOVID19summary06232022.pdf

