Ridgefield COVID Summary

Ridgefield COVID-19 Task Force



Data downloaded from

https://data.ct.gov/browse?category=Health+and+Human+Services

Data downloaded on Tuesday, June 01, 2021 at 4:00 PM This reflects data through Monday, May 31, 2021

Ridgefield Summary

Ridgefield	Monday 05/31/2021	Thursday 05/27/2021
Number of New Cases Reported	1	2
New Case Rate (per 100,000 Residents)	1.1	1.7
New Test Rate (per 100,000 Residents)	241.5	259.3
Test Positivity	0.5%	0.7%
Fairfield County	Monday 05/31/2021	Thursday 05/27/2021
Fairfield County Number of New Cases Reported	Monday 05/31/2021 53	Thursday 05/27/2021 44
•	, , ,	• •
Number of New Cases Reported	53	44
Number of New Cases Reported New Case Rate (per 100,000 Residents)	53 2.2	44 3.1

Data Source: https://data.ct.gov. This report reflects data reported to the State through Monday 05/31/2021.

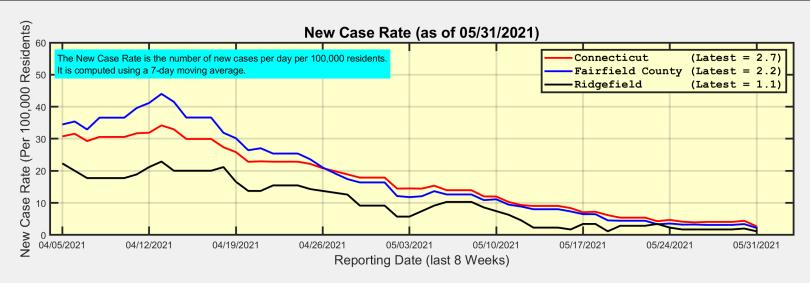
The New Case Rate, New Test Rate, and Test Positivity are computed using 7-day moving averages.

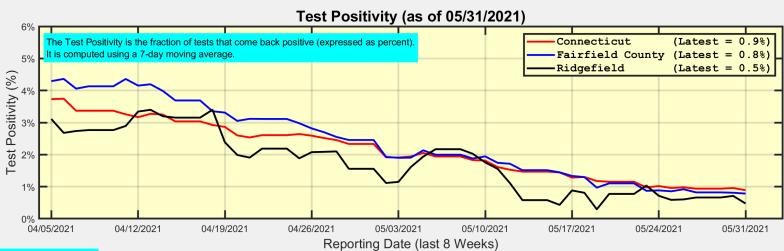
NOTE: The Number of New Cases Reported forMonday is the TOTAL over the last FOUR DAYS.

Our data science confirms CDC and other studies: Wearing a Mask Reduces COVID Case Rates



New Case Rates and Test Positivity for Connecticut, Fairfield County, and Ridgefield

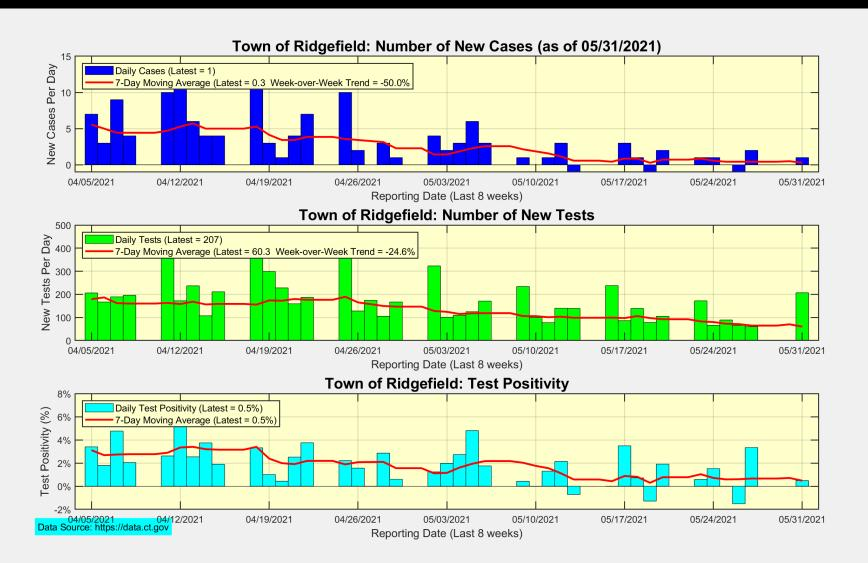




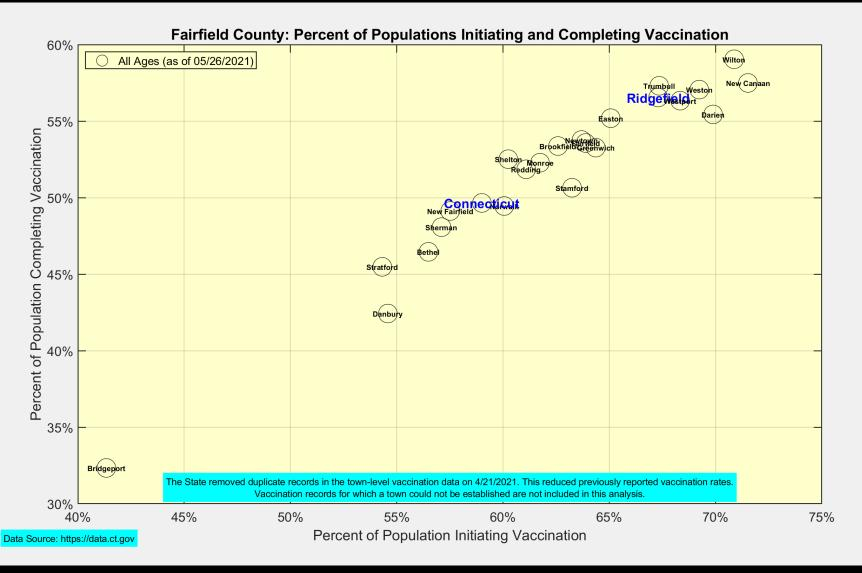
Data Source: https://data.ct.gov



New Cases, New Tests, and Test Positivity for Ridgefield

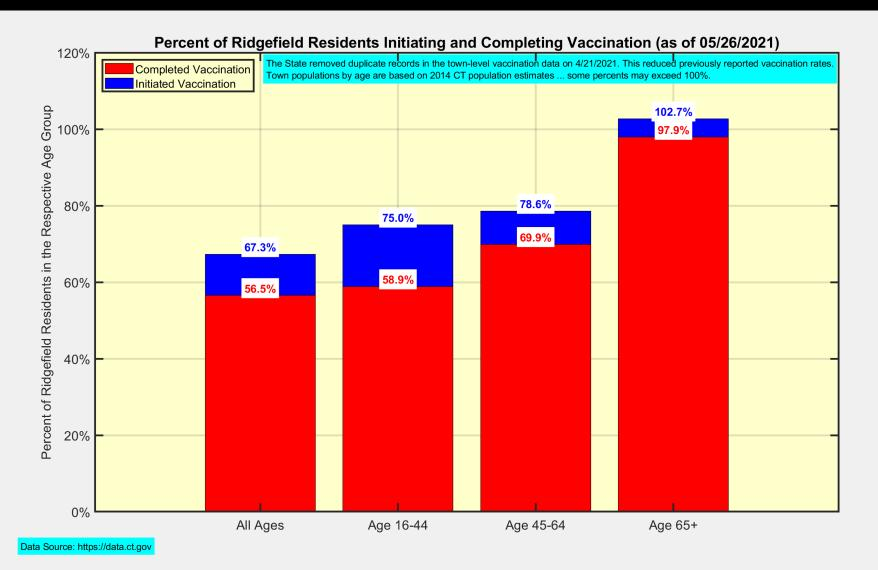


Latest Vaccination Rates for Towns in Fairfield County





Latest Vaccination Rates for Ridgefield Residents





Comparison of Vaccination Numbers for Ridgefield Residents over the past Two Weeks

