Ridgefield COVID Summary

Ridgefield COVID-19 Task Force



Data downloaded from https://data.ct.gov/browse?category=Health+and+Human+Services https://covid.cdc.gov/covid-data-tracker/#vaccinations

Thursday, May 05, 2022

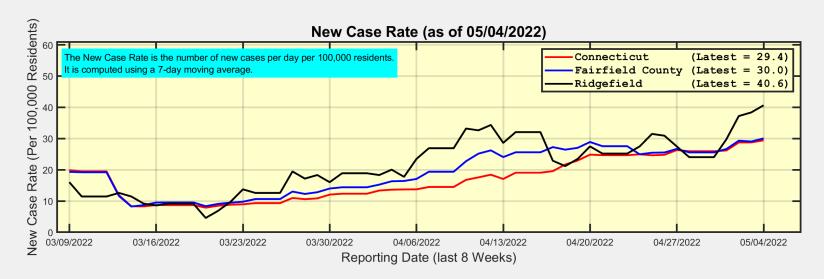
Ridgefield Summary

Ridgefield	Wednesday 05/04/2022	Tuesday 05/03/2022		
Number of New Cases Reported	10	12		
New Case Rate (per 100,000 Residents)	40.6	38.3		
New Test Rate (per 100,000 Residents)	246.7	295.9		
Test Positivity	16.5%	13.0%		
Fairfield County	Wednesday 05/04/2022	Tuesday 05/03/2022		
Number of New Cases Reported	401	242		
New Case Rate (per 100,000 Residents)	30.0	29.0		
New Test Rate (per 100,000 Residents)	296.4	304.2		
Test Positivity	10.1%	9.5%		
Currently Hospitalized	57	65		
Data Source: https://data.ct.gov. This report reflects data reported to the State through Wednesday 05/04/2022.				

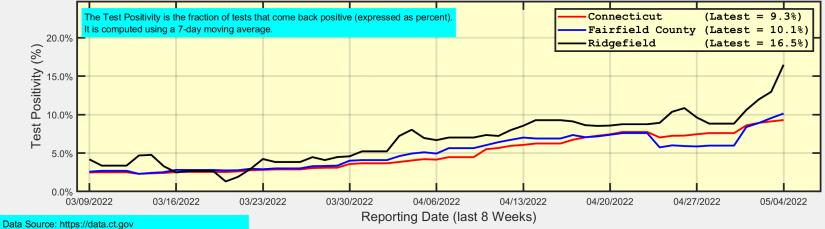
The New Case Rate, New Test Rate, and Test Positivity are computed using 7-day moving averages.



New Case Rates and Test Positivity for Connecticut, Fairfield County, and Ridgefield

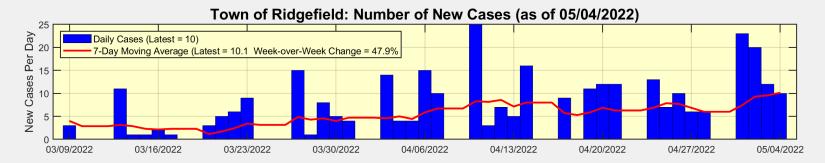


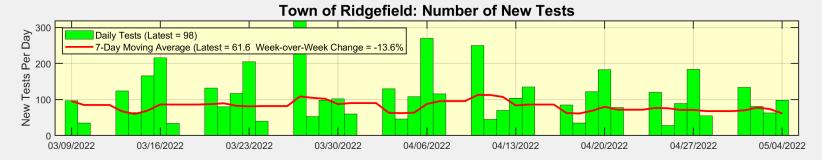
Test Positivity (as of 05/04/2022)



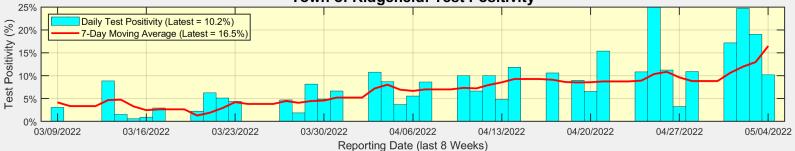


New Cases, New Tests, and Test Positivity for Ridgefield





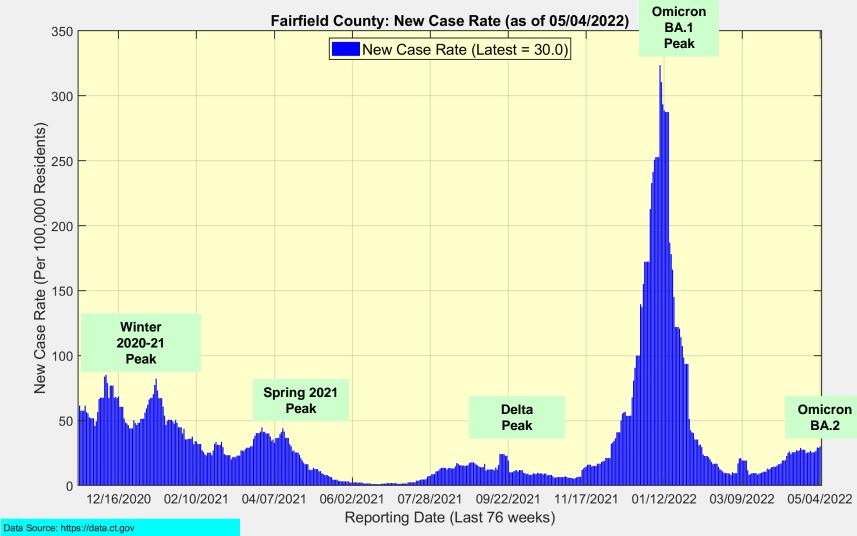




Data Source: https://data.ct.gov Analysis by Rick Lawrence (Ridgefield COVID Task Force)

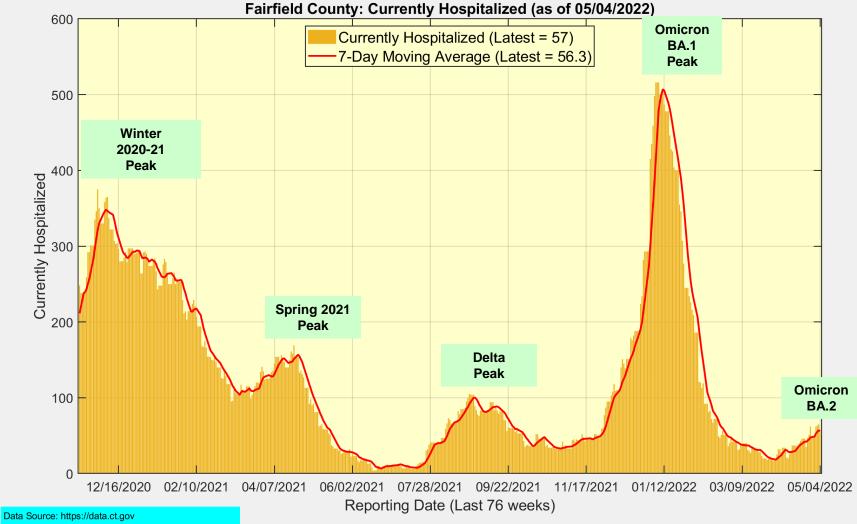


Fairfield County: New Case Rate



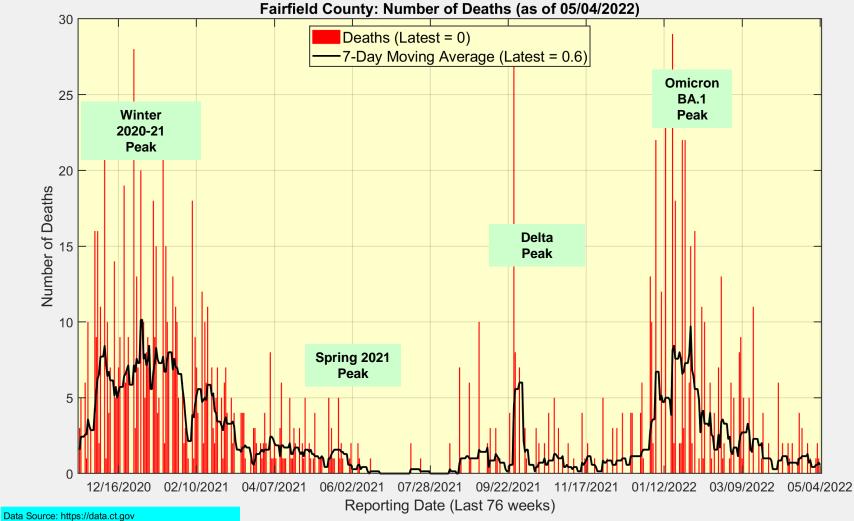


Fairfield County: Currently Hospitalized



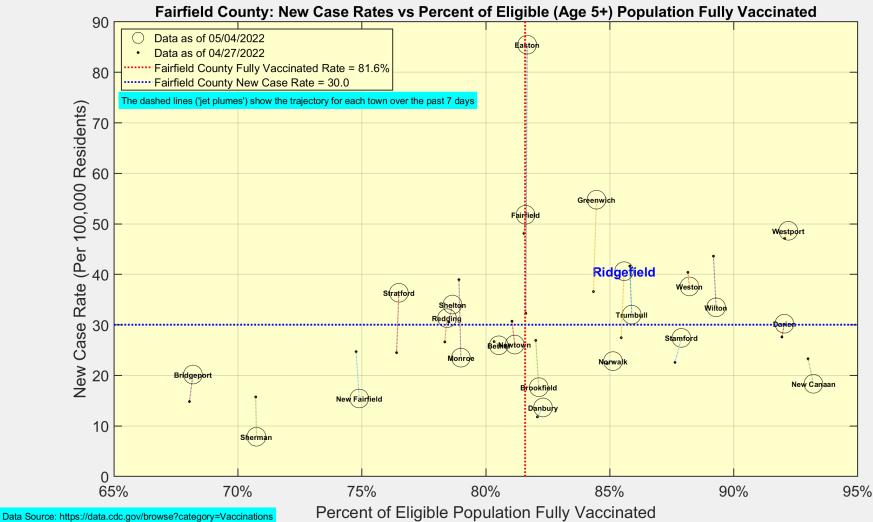


Fairfield County: Number of Deaths





New Case Rates vs Vaccination Rates for Towns in Fairfield County





Connecticut and US Vaccination Summary

Connecticut (as of Wednesday May 04, 2022)	Cumulative	Daily
Doses Administered	7,633,043	5,973
Percent of Age 5+ Population Who Have Initiated Vaccination	95.0%	
Connecticut Rank Among 50 States and DC	1	
Percent of Age 5+ Population Who Have Completed Vaccination	83.5%	
Connecticut Rank Among 50 States and DC	4	
Percent of Age 18+ Population Who Have Received Booster Shot	56.0%	
Connecticut Rank Among 50 States and DC	11	
Percent of Age 5-11 Population Who Have Completed Vaccination	51.1%	
Connecticut Rank Among 50 States and DC	5	

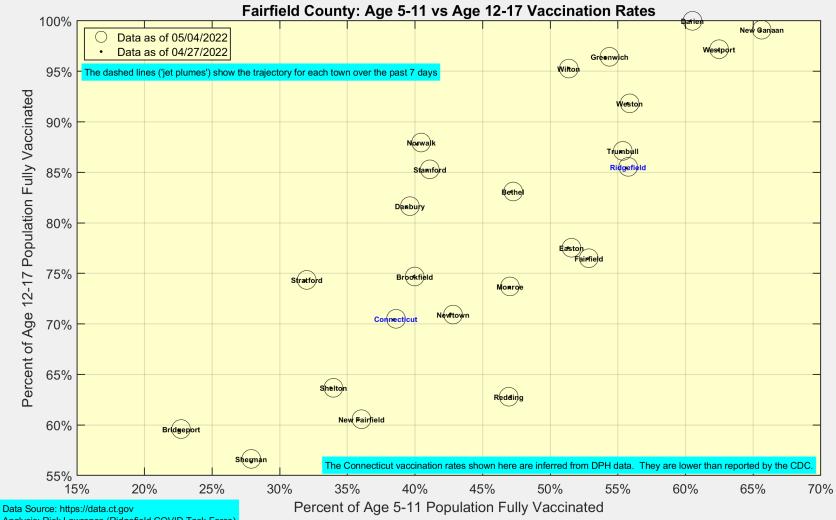
United States (as of Wednesday May 04, 2022)	Cumulative	Daily
Doses Administered	577,306,842	439,158
Percent of Age 5+ Population Who Have Initiated Vaccination	82.5%	
Percent of Age 5+ Population Who Have Completed Vaccination	70.4%	
Percent of Age 18+ Population Who Have Received Booster Shot	49.4%	
Percent of Age 5-11 Population Who Have Completed Vaccination	35.5%	

Data Source: https://covid.cdc.gov/covid-data-tracker/#vaccinations.

The Daily numbers are the most recent 7-day moving averages.

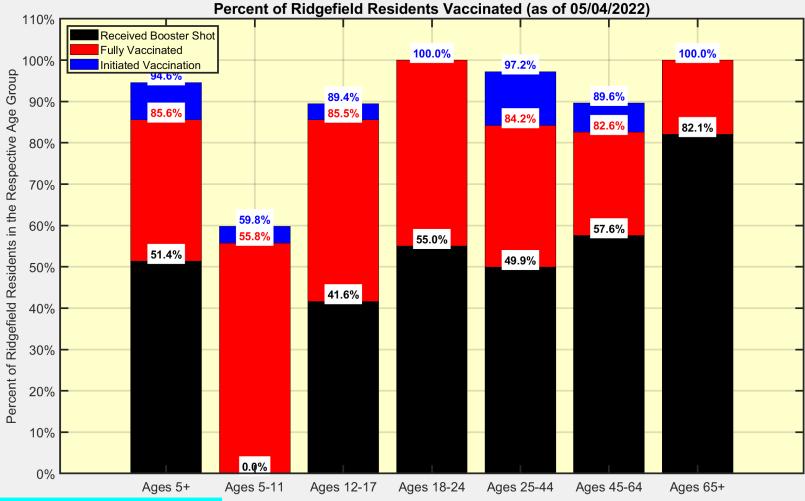


School-Age Vaccination Rates for Towns in Fairfield County





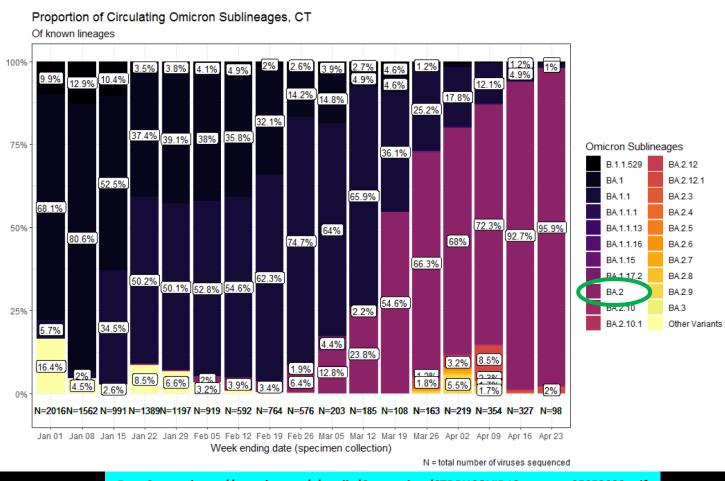
Latest Vaccination Rates for Ridgefield Residents



Data Source: https://data.ct.gov Analysis: Rick Lawrence (Ridgefield COVID Task Force)

Latest Data for Connecticut shows over 95% prevalence of the BA.2 variant

The figure below shows the change in proportion of circulating variants of concern by week reported to DPH through May 04, 2022. Variants identified as Omicron are shown by sublineage and all other variants are included as "Other Variants". Data include sequences from specimens with dates of collection from 12/26/2021–04/26/2022.



Data Source: https://portal.ct.gov/-/media/Coronavirus/CTDPHCOVID19summary05052022.pdf

