# **Ridgefield COVID Summary**

#### **Ridgefield COVID-19 Task Force**



#### **Data downloaded from**

https://data.ct.gov/browse?category=Health+and+Human+Services

Data downloaded on Tuesday, May 04, 2021 at 4:00 PM This reflects data through Monday, May 03, 2021

### **Ridgefield Summary**

Ridgefield	Monday 05/03/2021	Sunday 05/02/2021
Number of New Cases Reported	2	4
New Case Rate (per 100,000 Residents)	5.7	5.7
New Test Rate (per 100,000 Residents)	498.0	513.4
Test Positivity	1.1%	1.1%
Fairfield County	Monday 05/03/2021	Sunday 05/02/2021
Fairfield County  Number of New Cases Reported	<b>Monday 05/03/2021</b> 60	Sunday 05/02/2021 312
,	, , ,	,
Number of New Cases Reported	60	312
Number of New Cases Reported New Case Rate (per 100,000 Residents)	60 11.8	312 12.1

Data Source: https://data.ct.gov. This report reflects data reported to the State through Monday 05/03/2021.

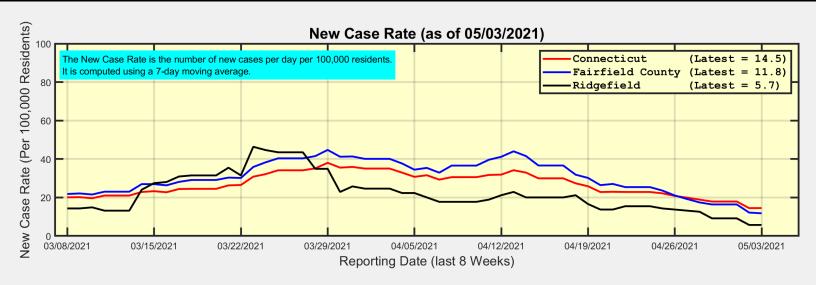
The New Case Rate, New Test Rate, and Test Positivity are computed using 7-day moving averages.

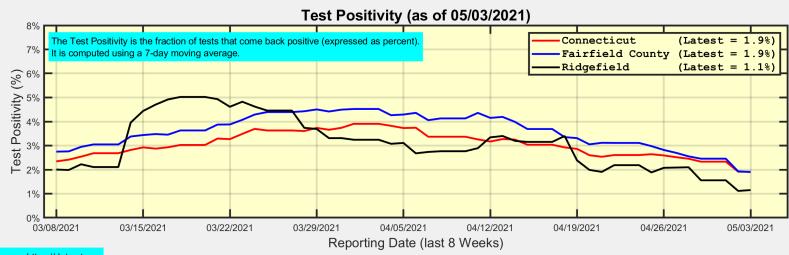
NOTE: The Number of New Cases Reported for Sunday is the TOTAL over the last THREE DAYS (Friday, Saturday, Sunday).

Our data science confirms CDC and other studies: Wearing a Mask Reduces COVID Case Rates



## New Case Rates and Test Positivity for Connecticut, Fairfield County, and Ridgefield

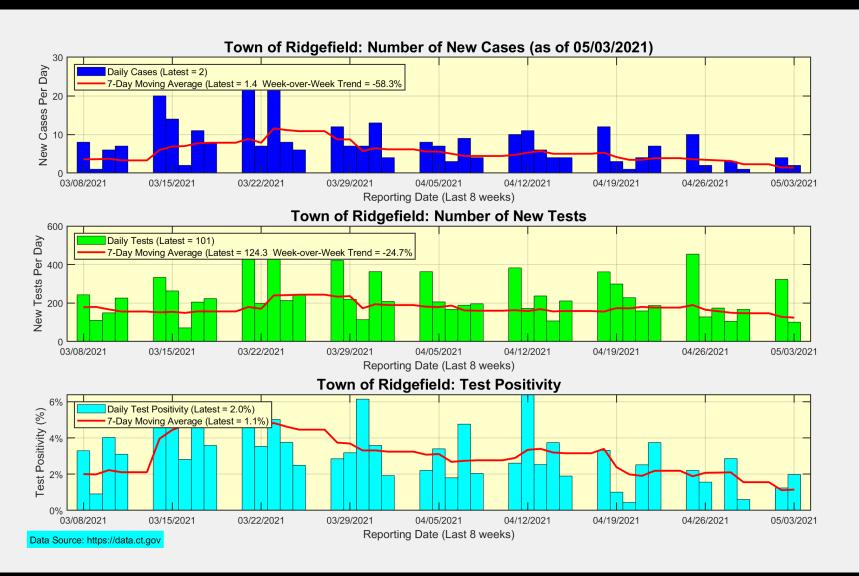




Data Source: https://data.ct.gov

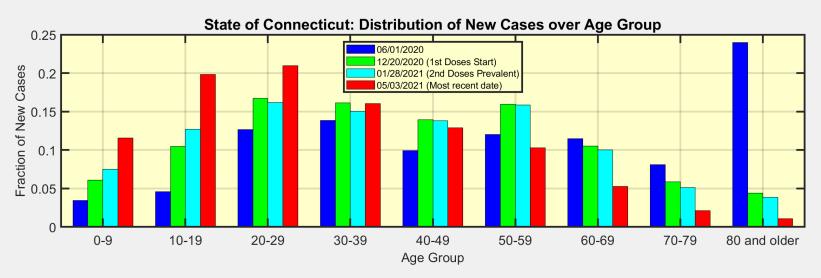


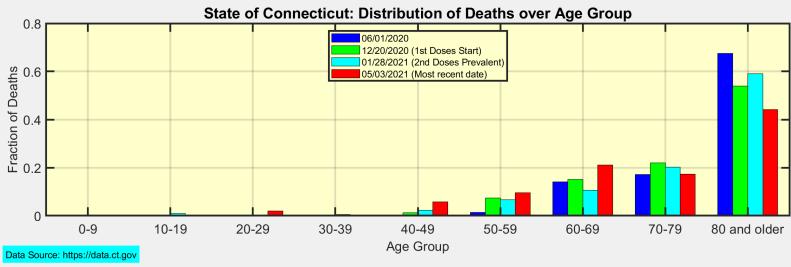
### New Cases, New Tests, and Test Positivity for Ridgefield





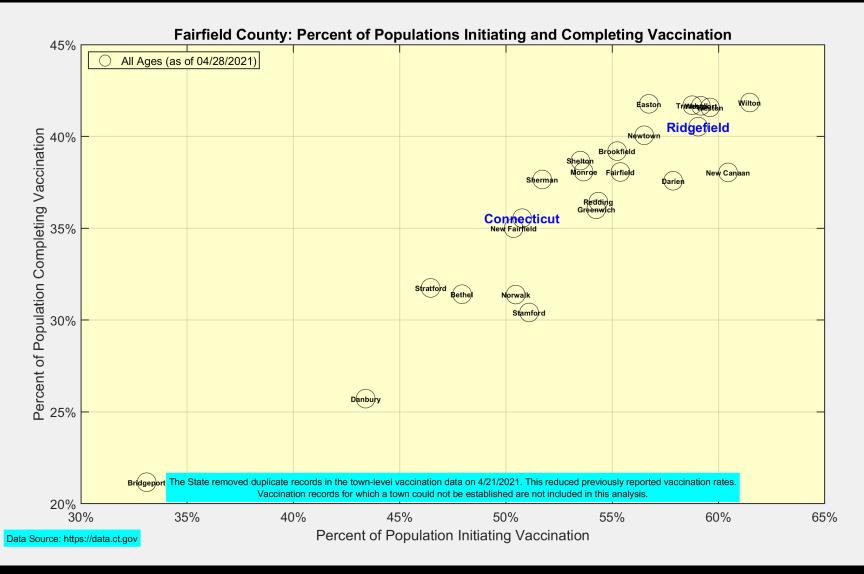
# We are seeing more cases in ages 10-39 as ages 60+ become fully vaccinated



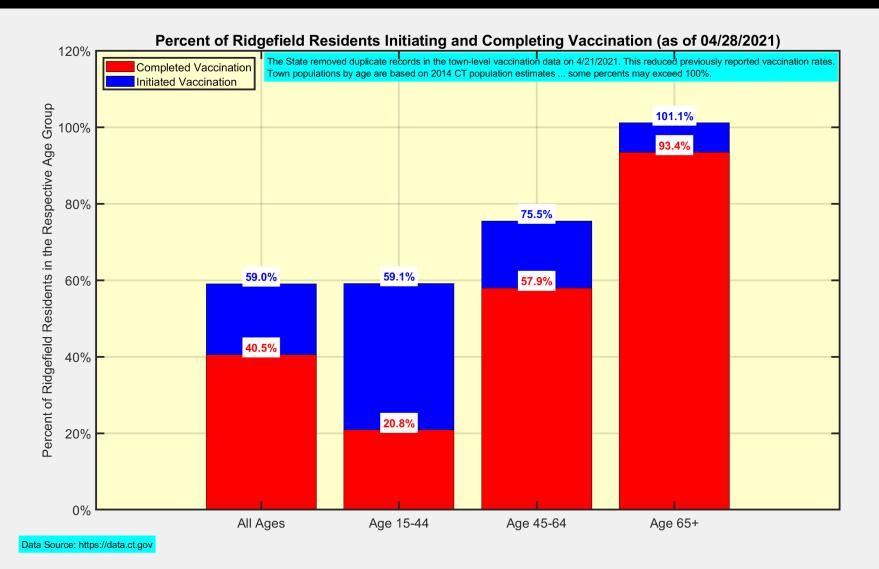




# **Latest Vaccination Rates for Towns in Fairfield County**



# **Latest Vaccination Rates for Ridgefield Residents**





# **Latest Vaccination Numbers for Ridgefield Residents**

