Ridgefield COVID Summary

Ridgefield COVID-19 Task Force



Data downloaded from

https://data.ct.gov/browse?category=Health+and+Human+Services https://covid.cdc.gov/covid-data-tracker/#vaccinations

Monday, May 02, 2022

Ridgefield Summary

Ridgefield	Sunday 05/01/2022	Thursday 04/28/2022		
Number of New Cases Reported	23	6		
New Case Rate (per 100,000 Residents)	29.8	24.0		
New Test Rate (per 100,000 Residents)	280.5	272.4		
Test Positivity	10.6%	8.8%		
Fairfield County	Sunday 05/01/2022	Thursday 04/28/2022		
Fairfield County Number of New Cases Reported	Sunday 05/01/2022 609	Thursday 04/28/2022 253		
	<u> </u>	, , ,		
Number of New Cases Reported	609	253		
Number of New Cases Reported New Case Rate (per 100,000 Residents)	609 26.7	253 25.6		

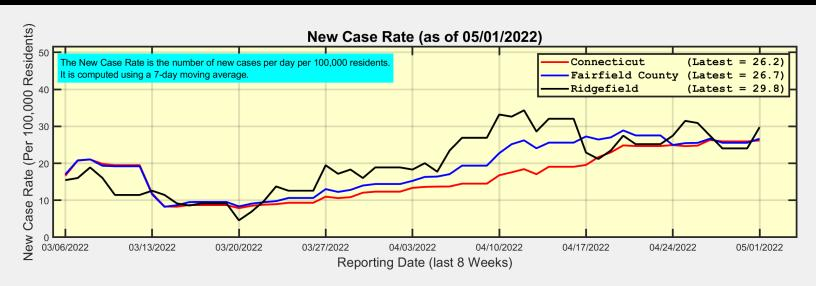
Data Source: https://data.ct.gov. This report reflects data reported to the State through Sunday 05/01/2022.

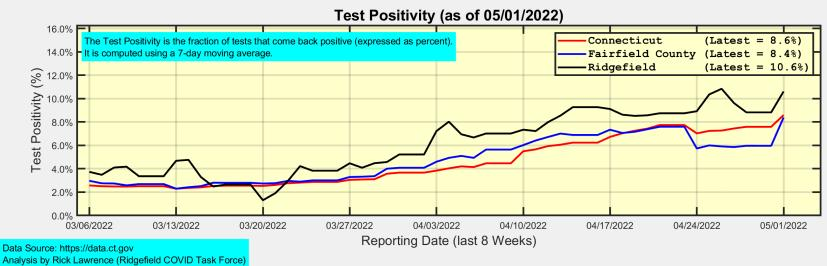
The New Case Rate, New Test Rate, and Test Positivity are computed using 7-day moving averages.

NOTE: The Number of New Cases Reported for Sunday is the TOTAL over the last THREE DAYS (Friday, Saturday, Sunday).



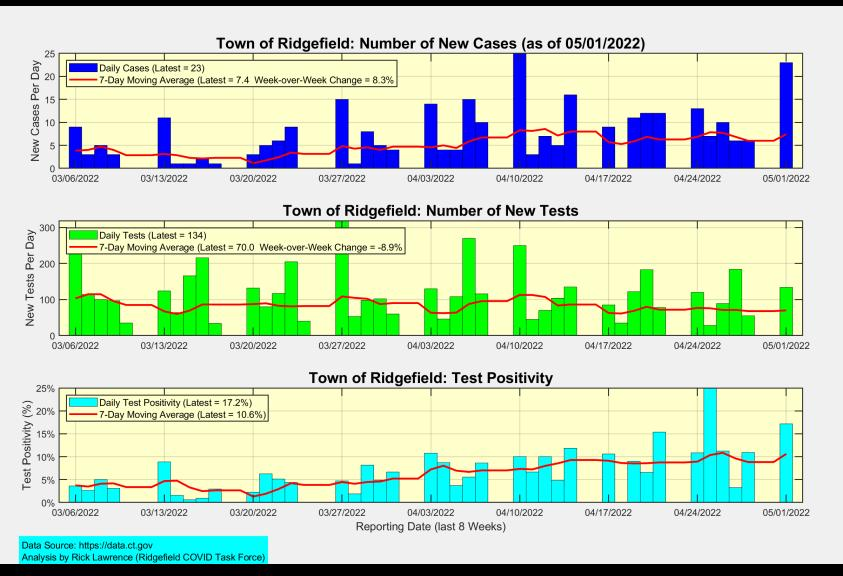
New Case Rates and Test Positivity for Connecticut, Fairfield County, and Ridgefield





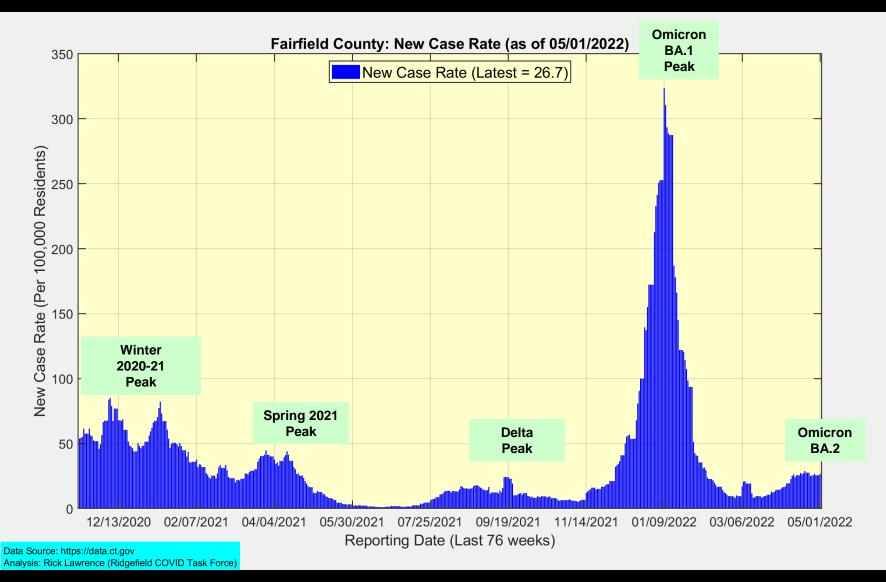


New Cases, New Tests, and Test Positivity for Ridgefield



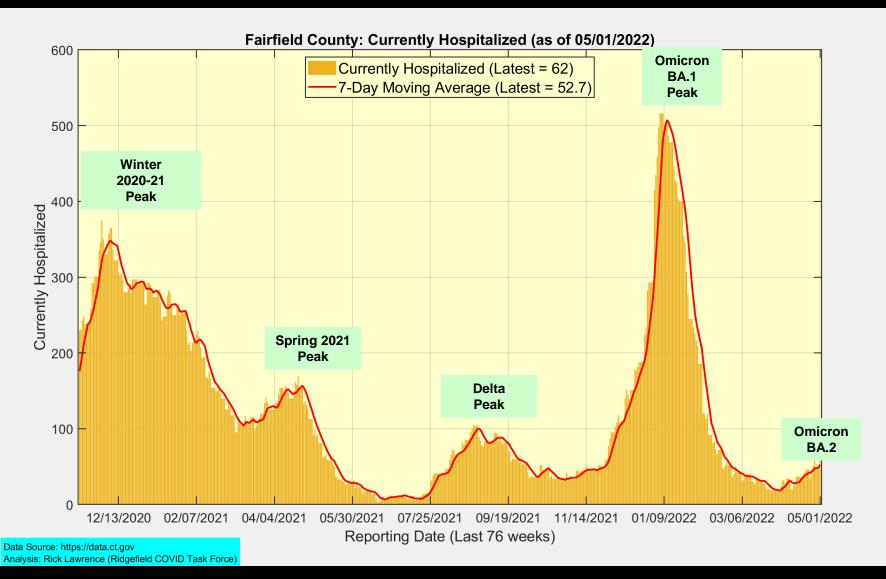


Fairfield County: New Case Rate

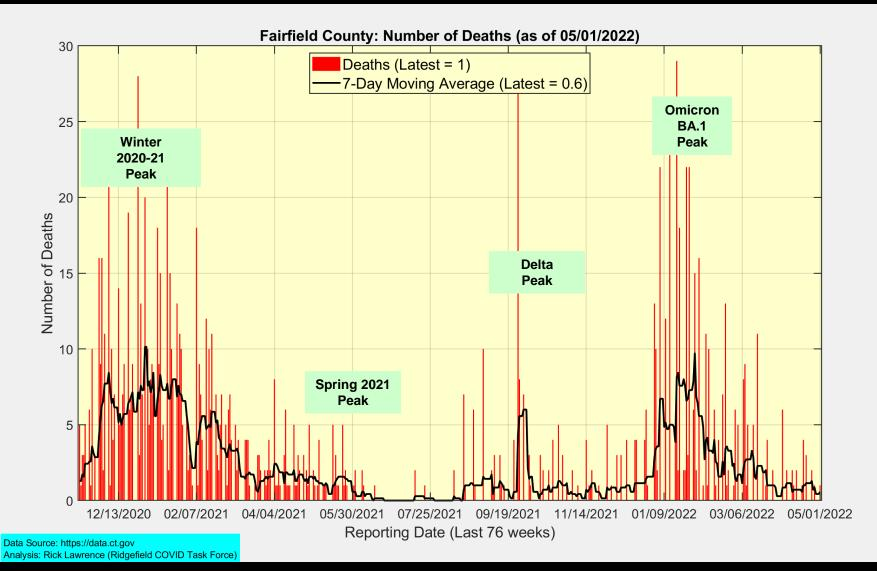




Fairfield County: Currently Hospitalized

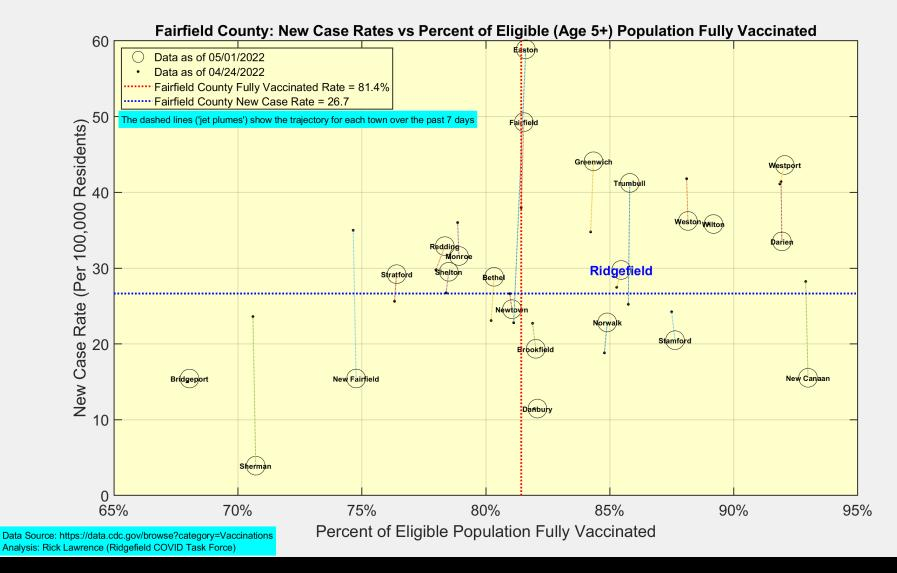


Fairfield County: Number of Deaths





New Case Rates vs Vaccination Rates for Towns in Fairfield County



Connecticut and US Vaccination Summary

Connecticut (as of Sunday May 01, 2022)	Cumulative	Daily
Doses Administered	7,620,544	6,241
Percent of Age 5+ Population Who Have Initiated Vaccination	95.0%	
Connecticut Rank Among 50 States and DC	1	
Percent of Age 5+ Population Who Have Completed Vaccination	83.4%	
Connecticut Rank Among 50 States and DC	4	
Percent of Age 18+ Population Who Have Received Booster Shot	55.9%	
Connecticut Rank Among 50 States and DC	11	
Percent of Age 5-11 Population Who Have Completed Vaccination	42.3%	
Connecticut Rank Among 50 States and DC	5	

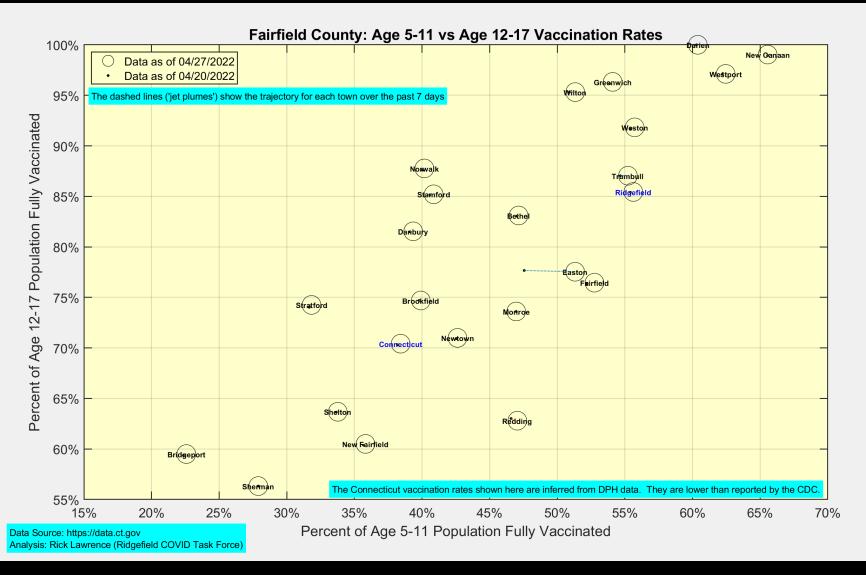
United States (as of Sunday May 01, 2022)	Cumulative	Daily
Doses Administered	576,148,079	507,534
Percent of Age 5+ Population Who Have Initiated Vaccination	82.5%	
Percent of Age 5+ Population Who Have Completed Vaccination	70.4%	
Percent of Age 18+ Population Who Have Received Booster Shot	49.3%	
Percent of Age 5-11 Population Who Have Completed Vaccination	28.7%	

Data Source: https://covid.cdc.gov/covid-data-tracker/#vaccinations.

The Daily numbers are the most recent 7-day moving averages.

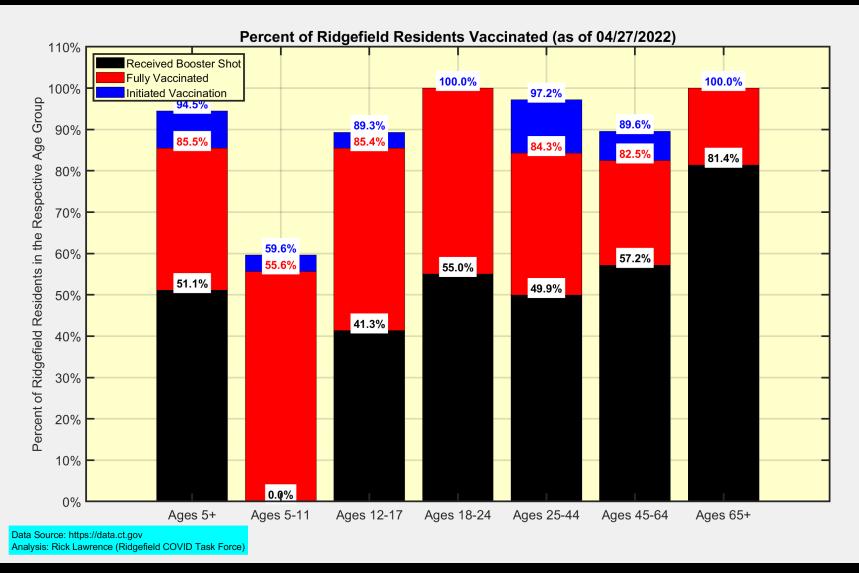


School-Age Vaccination Rates for Towns in Fairfield County





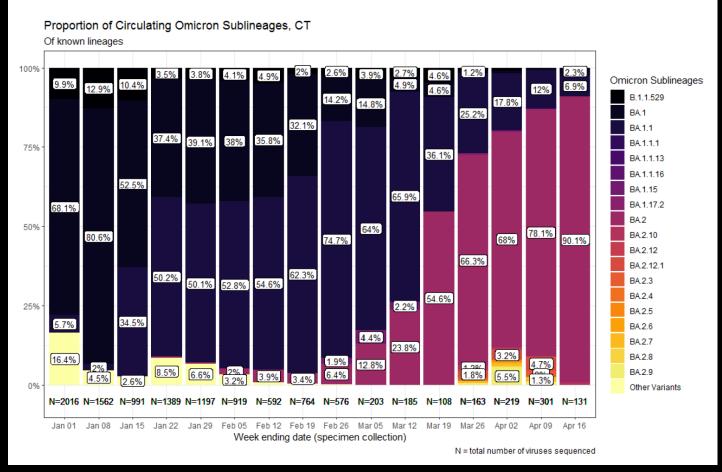
Latest Vaccination Rates for Ridgefield Residents





Latest Data for Connecticut shows over 90% prevalence of the BA.2 variant

The figure below shows the change in proportion of circulating variants of concern by week reported to DPH through April 27, 2022. Variants identified as Omicron are shown by sublineage and all other variants are included as "Other Variants". Data include sequences from specimens with dates of collection from 12/26/2021–04/18/2022.



Data Source: https://portal.ct.gov/-/media/Coronavirus/CTDPHCOVID19summary04282022.pdf

