### **Ridgefield COVID Summary**

#### **Ridgefield COVID-19 Task Force**



#### **Data downloaded from**

https://data.ct.gov/browse?category=Health+and+Human+Services https://covid.cdc.gov/covid-data-tracker/#vaccinations

**Tuesday, May 17, 2022** 

#### **Ridgefield Summary**

Ridgefield	Monday 05/16/2022	Sunday 05/15/2022	
Number of New Cases Reported	7	42	
New Case Rate (per 100,000 Residents)	64.7	67.0	
New Test Rate (per 100,000 Residents)	463.6	482.5	
Test Positivity	14.0%	13.9%	
Fairfield County	Monday 05/16/2022	Sunday 05/15/2022	
Fairfield County Number of New Cases Reported	<b>Monday 05/16/2022</b> 515	Sunday 05/15/2022 2362	
,	•		
Number of New Cases Reported	515	2362	
Number of New Cases Reported New Case Rate (per 100,000 Residents)	515 67.6	2362 66.8	

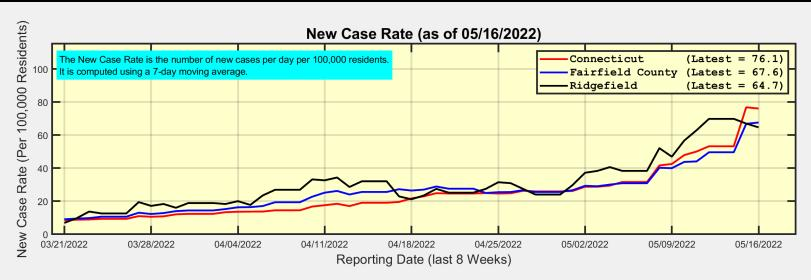
Data Source: https://data.ct.gov. This report reflects data reported to the State through Monday 05/16/2022.

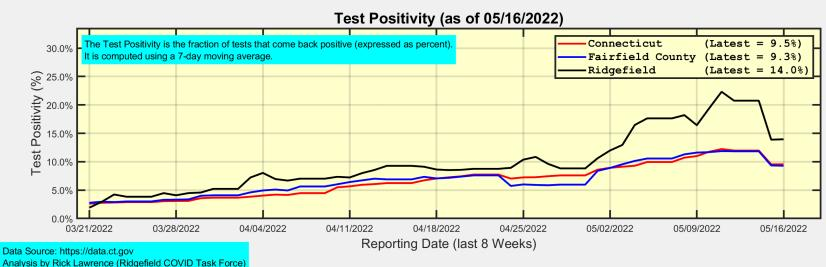
The New Case Rate, New Test Rate, and Test Positivity are computed using 7-day moving averages.

NOTE: The Number of New Cases Reported for Sunday is the TOTAL over the last THREE DAYS (Friday, Saturday, Sunday).

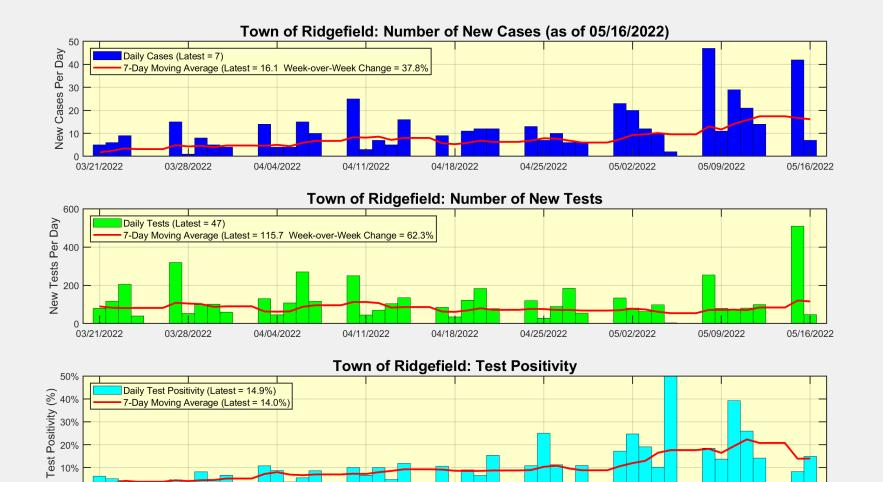


### New Case Rates and Test Positivity for Connecticut, Fairfield County, and Ridgefield





#### New Cases, New Tests, and Test Positivity for Ridgefield



Data Source: https://data.ct.gov Analysis by Rick Lawrence (Ridgefield COVID Task Force)

03/28/2022

04/04/2022



04/18/2022

Reporting Date (last 8 Weeks)

04/25/2022

05/02/2022

05/09/2022

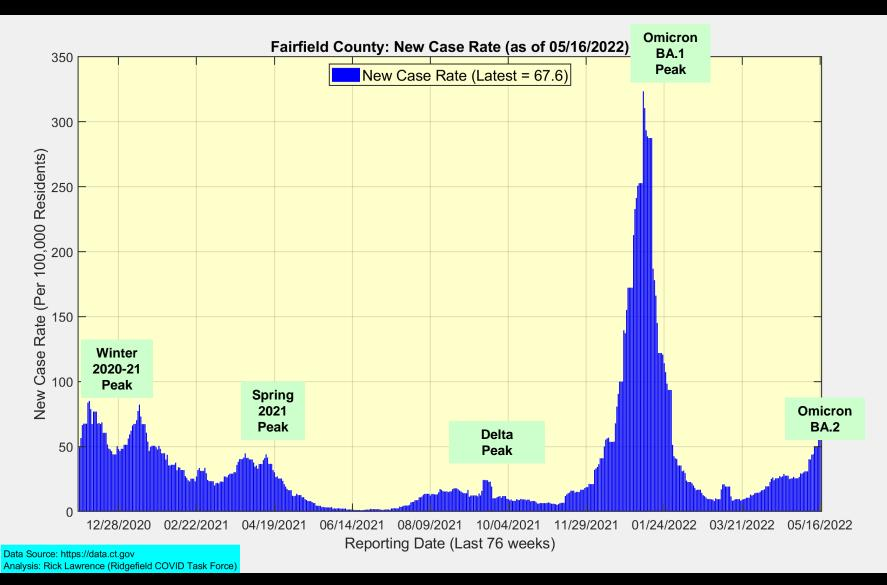
05/16/2022

04/11/2022

0%

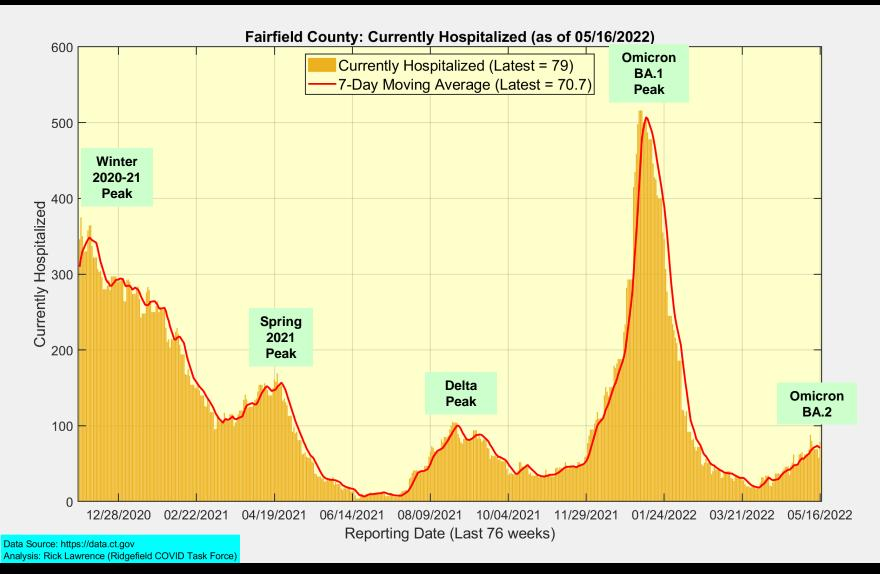
03/21/2022

# **Fairfield County: New Case Rate**



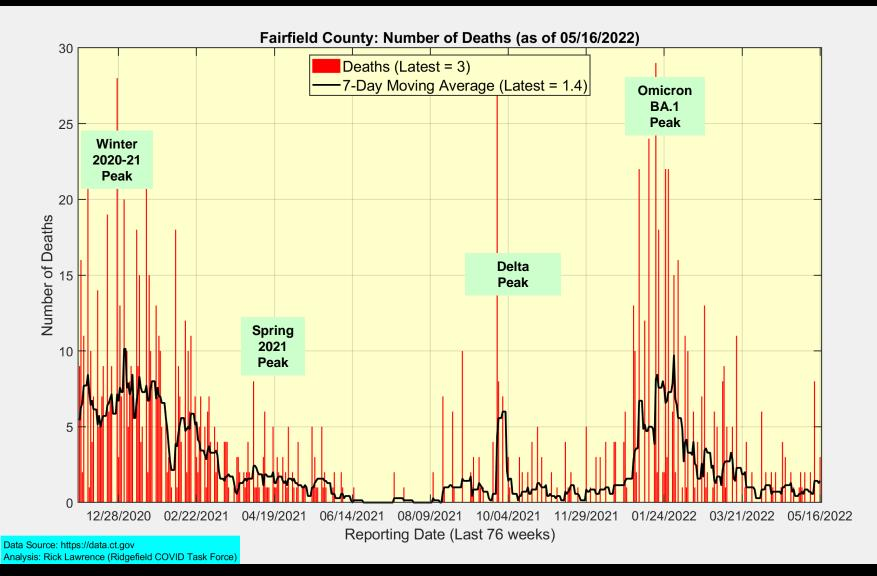


# **Fairfield County: Currently Hospitalized**



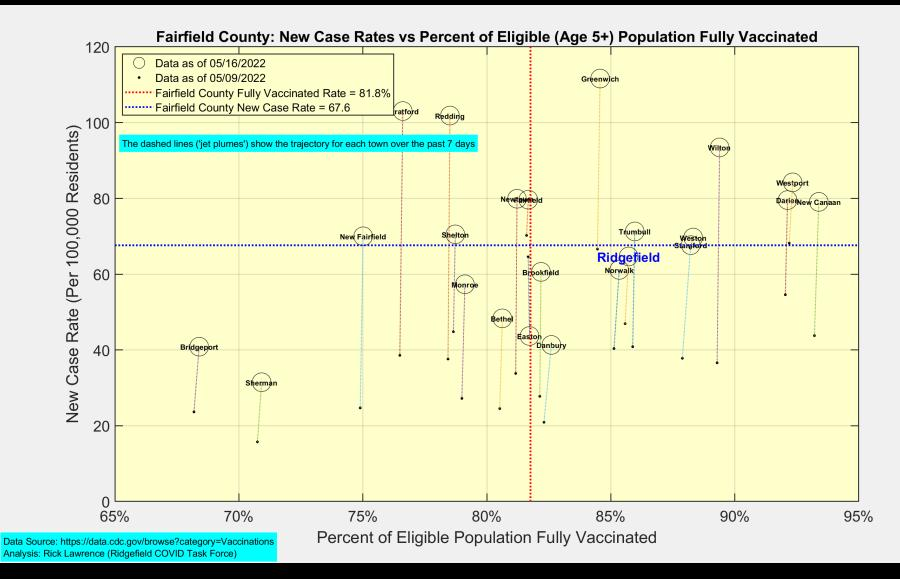


# **Fairfield County: Number of Deaths**





### **New Case Rates vs Vaccination Rates for Towns in Fairfield County**





# **Connecticut and US Vaccination Summary**

Connecticut (as of Tuesday May 17, 2022)	Cumulative	Daily
Doses Administered	7,706,266	5,660
Percent of Age 5+ Population Who Have Initiated Vaccination	95.0%	
Connecticut Rank Among 50 States and DC	1	
Percent of Age 5+ Population Who Have Completed Vaccination	83.8%	
Connecticut Rank Among 50 States and DC	3	
Percent of Age 18+ Population Who Have Received Booster Shot	56.2%	
Connecticut Rank Among 50 States and DC	13	
Percent of Age 5-11 Population Who Have Completed Vaccination	51.4%	
Connecticut Rank Among 50 States and DC	5	

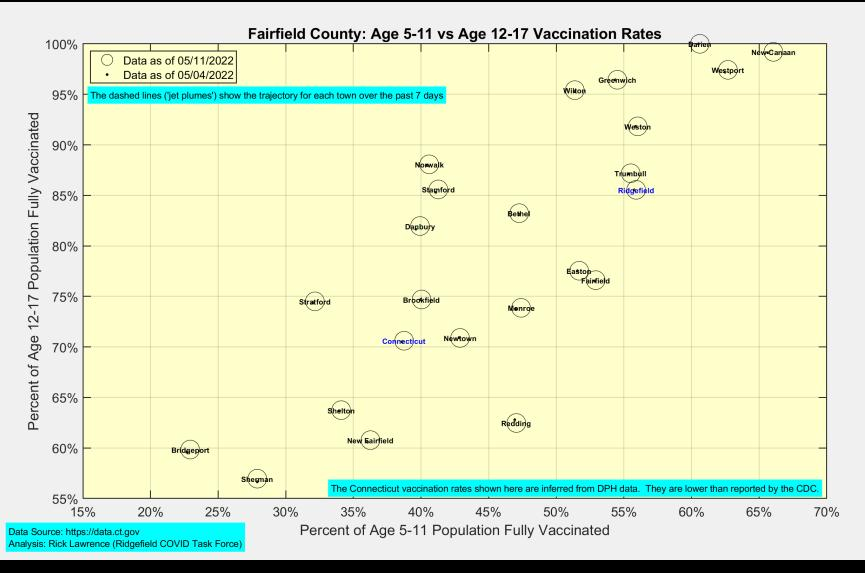
United States (as of Tuesday May 17, 2022)	Cumulative	Daily
Doses Administered	582,348,105	380,359
Percent of Age 5+ Population Who Have Initiated Vaccination	82.6%	
Percent of Age 5+ Population Who Have Completed Vaccination	70.7%	
Percent of Age 18+ Population Who Have Received Booster Shot	49.9%	
Percent of Age 5-11 Population Who Have Completed Vaccination	35.7%	

Data Source: https://covid.cdc.gov/covid-data-tracker/#vaccinations.

The Daily numbers are the most recent 7-day moving averages.

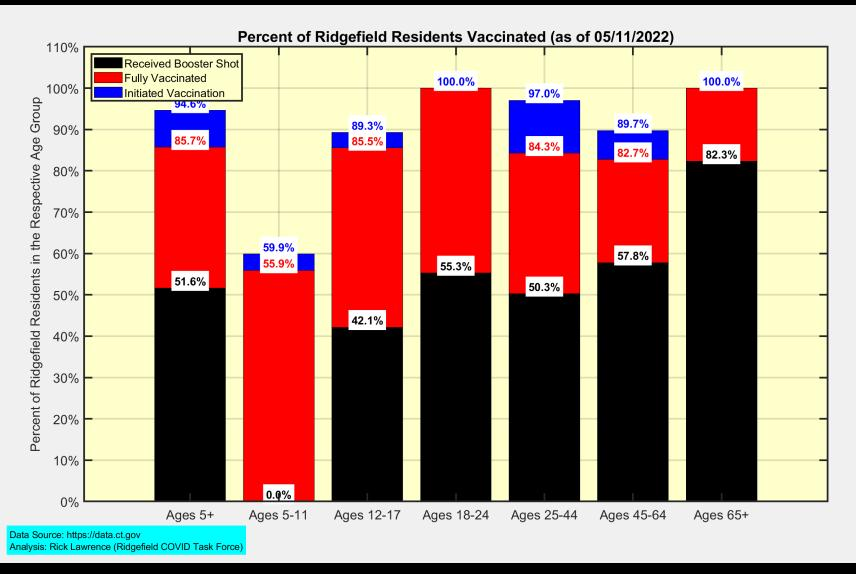


### **School-Age Vaccination Rates for Towns in Fairfield County**





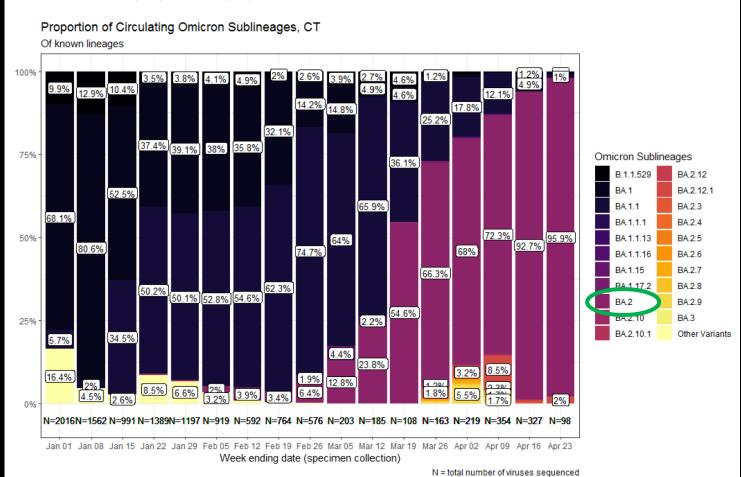
# **Latest Vaccination Rates for Ridgefield Residents**





#### Latest Data for Connecticut shows over 95% prevalence of the BA.2 variant

The figure below shows the change in proportion of circulating variants of concern by week reported to DPH through May 04, 2022. Variants identified as Omicron are shown by sublineage and all other variants are included as "Other Variants". Data include sequences from specimens with dates of collection from 12/26/2021–04/26/2022.



Data Source: https://portal.ct.gov/-/media/Coronavirus/CTDPHCOVID19summary05052022.pdf

