Ridgefield COVID Summary

Ridgefield COVID-19 Task Force



Data downloaded from https://data.ct.gov/browse?category=Health+and+Human+Services

Data downloaded on Monday, May 17, 2021 at 4:00 PM This reflects data through Sunday, May 16, 2021

Ridgefield Summary

Sunday 05/16/2021	Thursday 05/13/2021
0	0
1.7	2.3
397.2	394.9
0.4%	0.6%
Sunday 05/16/2021	Thursday 05/13/2021
151	59
7.3	8.0
507.5	530.3
1.4%	1.5%
	0 1.7 397.2 0.4% Sunday 05/16/2021 151 7.3 507.5

Data Source: https://data.ct.gov. This report reflects data reported to the State through Sunday 05/16/2021.

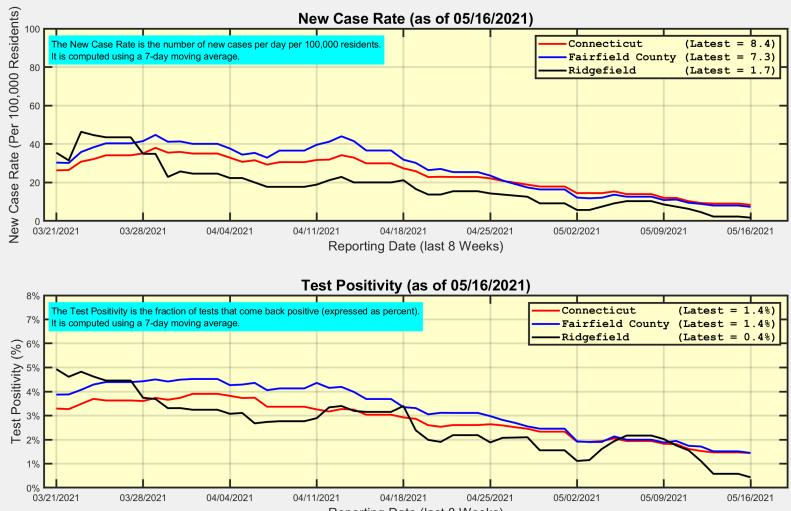
The New Case Rate, New Test Rate, and Test Positivity are computed using 7-day moving averages.

NOTE: The Number of New Cases Reported for Sunday is the TOTAL over the last THREE DAYS (Friday, Saturday, Sunday).

Our data science confirms CDC and other studies: *Wearing a Mask Reduces COVID Case Rates*



New Case Rates and Test Positivity for Connecticut, Fairfield County, and Ridgefield

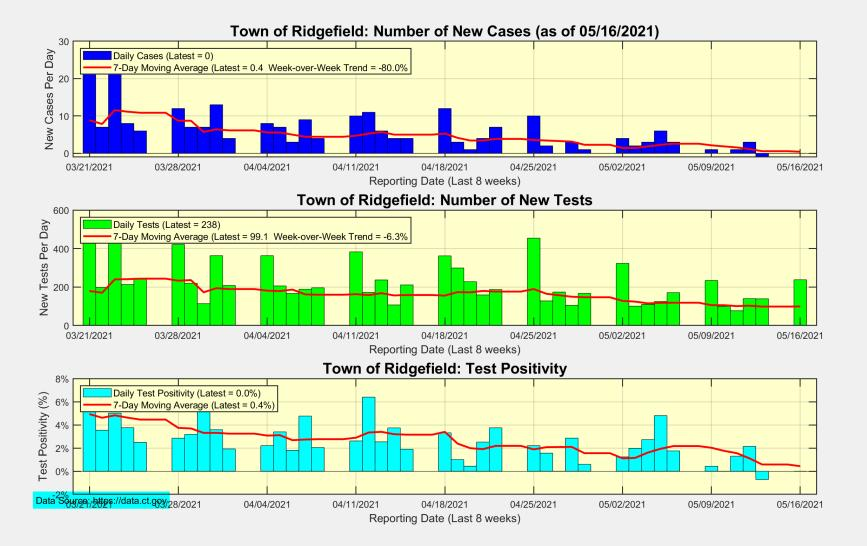


Reporting Date (last 8 Weeks)

Data Source: https://data.ct.gov

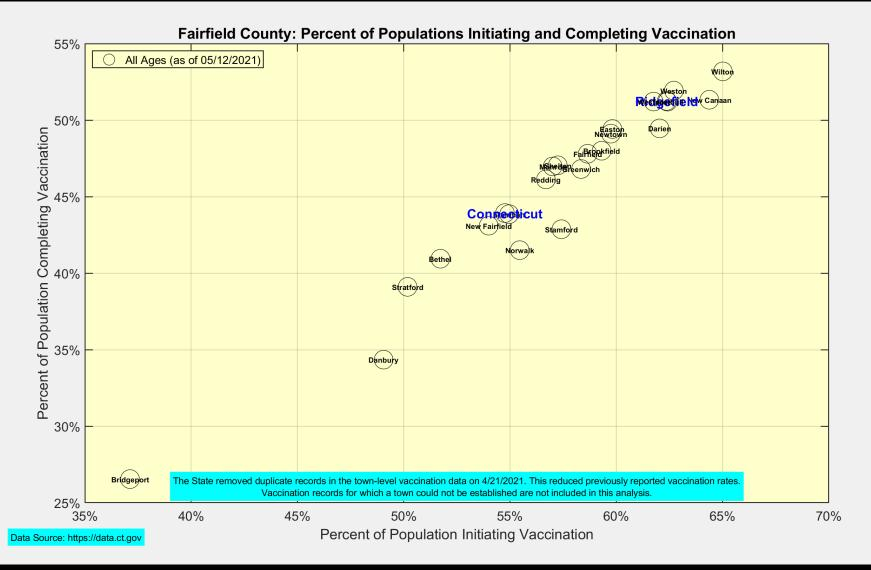


New Cases, New Tests, and Test Positivity for Ridgefield



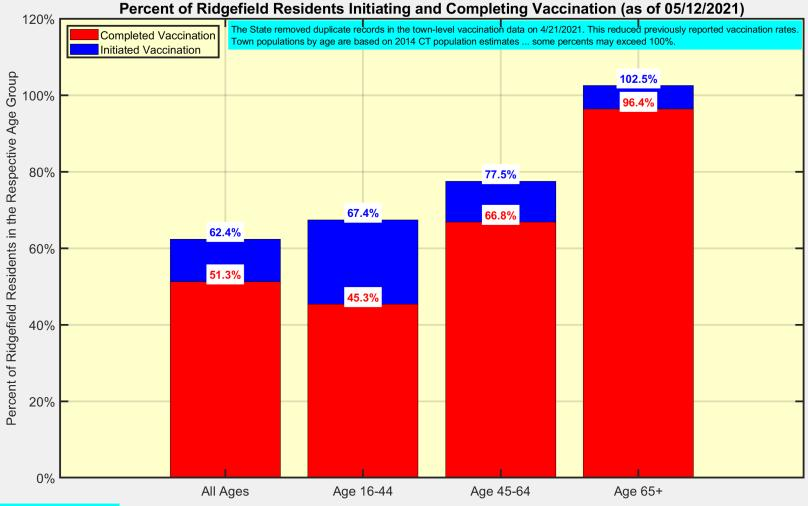


Latest Vaccination Rates for Towns in Fairfield County





Latest Vaccination Rates for Ridgefield Residents



Data Source: https://data.ct.gov



Comparison of Vaccination Numbers for Ridgefield Residents over the past Two Weeks

