#### **Ridgefield COVID Summary**

#### Ridgefield COVID-19 Task Force



#### **Data downloaded from**

https://data.ct.gov/browse?category=Health+and+Human+Services https://covid.cdc.gov/covid-data-tracker/#vaccinations

**Thursday, May 12, 2022** 

# **Ridgefield Summary**

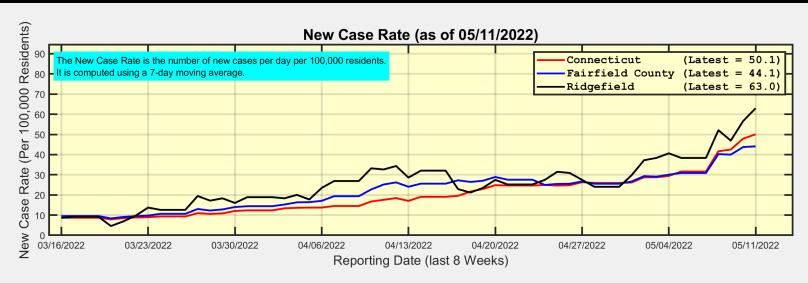
Ridgefield	Wednesday 05/11/2022	Tuesday 05/10/2022
Number of New Cases Reported	21	29
New Case Rate (per 100,000 Residents)	63.0	56.7
New Test Rate (per 100,000 Residents)	282.2	291.9
Test Positivity	22.3%	19.4%
Fairfield County	Wednesday 05/11/2022	Tuesday 05/10/2022
Fairfield County Number of New Cases Reported	Wednesday 05/11/2022 423	Tuesday 05/10/2022 491
-	,	, , ,
Number of New Cases Reported	423	491
Number of New Cases Reported New Case Rate (per 100,000 Residents)	423 44.1	491 43.8

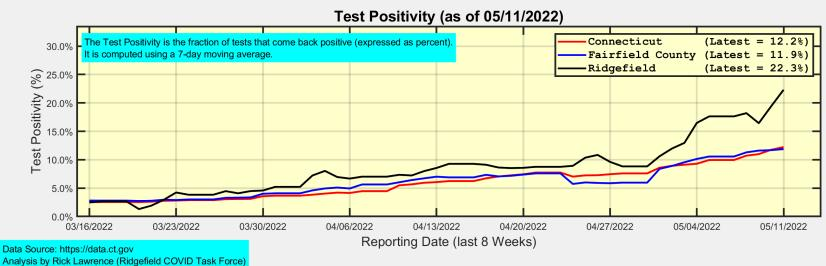
Data Source: https://data.ct.gov. This report reflects data reported to the State through Wednesday 05/11/2022.

The New Case Rate, New Test Rate, and Test Positivity are computed using 7-day moving averages.



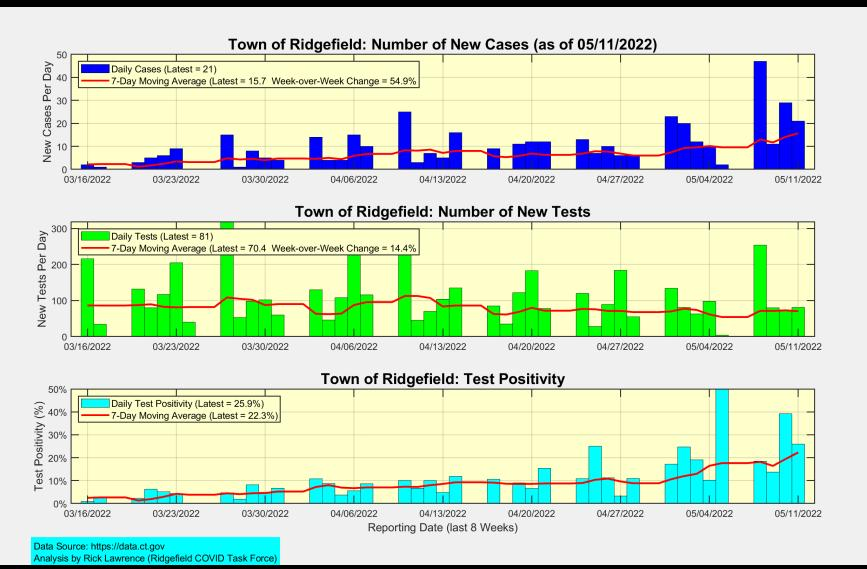
#### New Case Rates and Test Positivity for Connecticut, Fairfield County, and Ridgefield





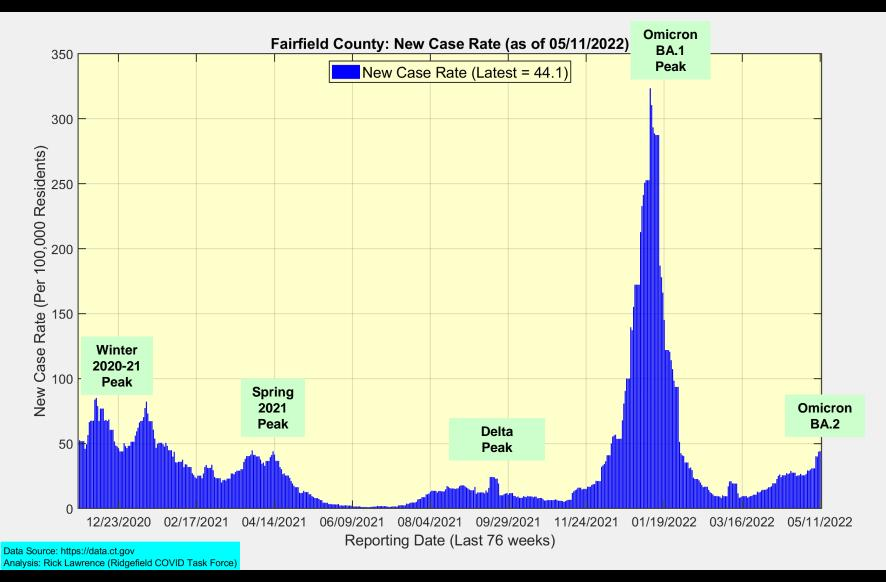


#### New Cases, New Tests, and Test Positivity for Ridgefield



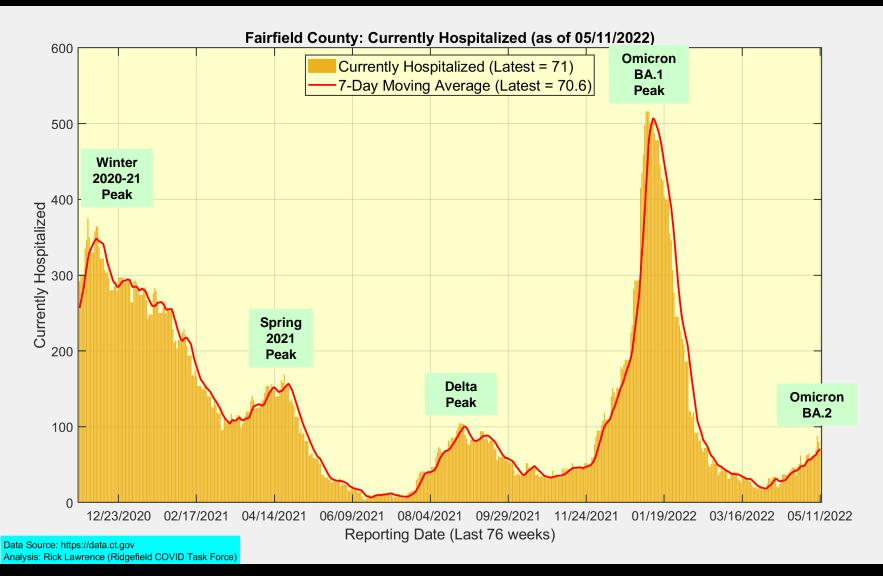


# **Fairfield County: New Case Rate**



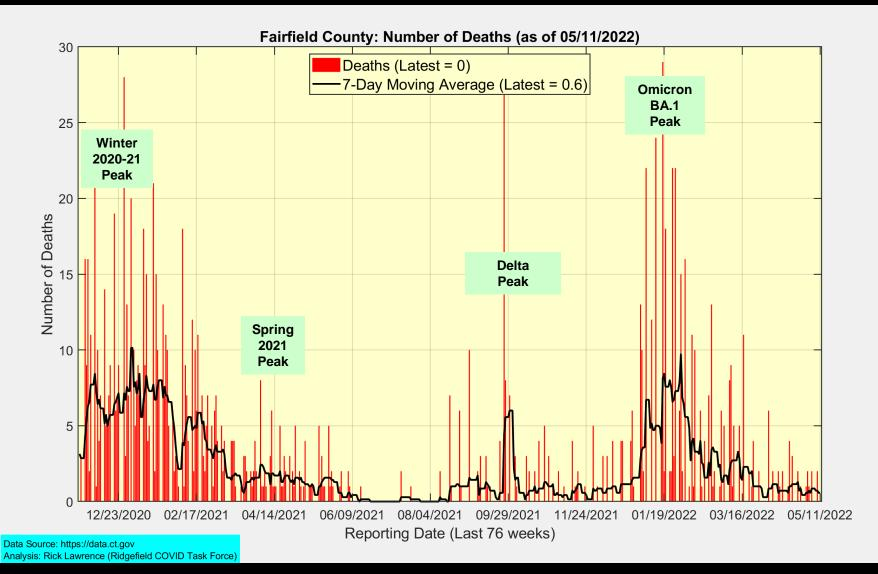


# **Fairfield County: Currently Hospitalized**



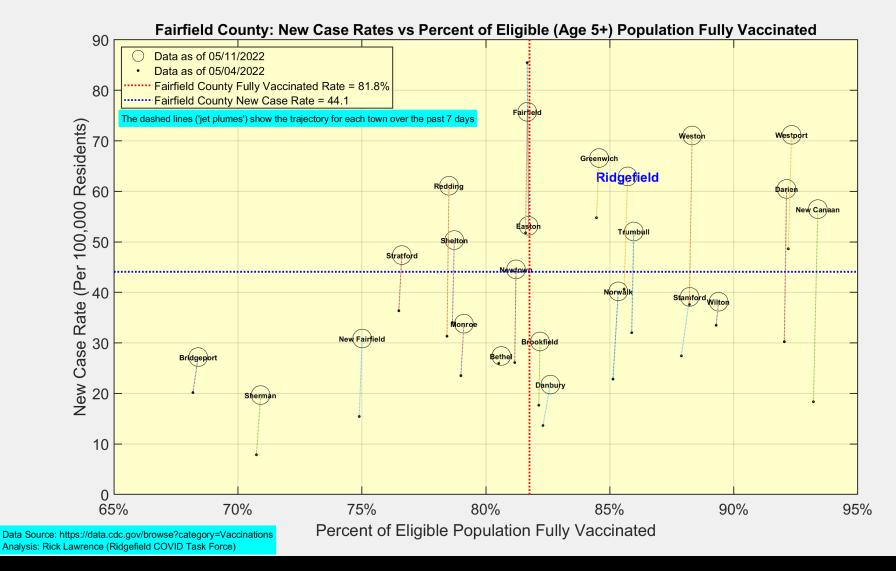


# **Fairfield County: Number of Deaths**





#### **New Case Rates vs Vaccination Rates for Towns in Fairfield County**



# **Connecticut and US Vaccination Summary**

Connecticut (as of Wednesday May 11, 2022)	Cumulative	Daily
Doses Administered	7,671,594	5,507
Percent of Age 5+ Population Who Have Initiated Vaccination	95.0%	
Connecticut Rank Among 50 States and DC	1	
Percent of Age 5+ Population Who Have Completed Vaccination	83.6%	
Connecticut Rank Among 50 States and DC	4	
Percent of Age 18+ Population Who Have Received Booster Shot	56.1%	
Connecticut Rank Among 50 States and DC	12	
Percent of Age 5-11 Population Who Have Completed Vaccination	50.6%	
Connecticut Rank Among 50 States and DC	5	

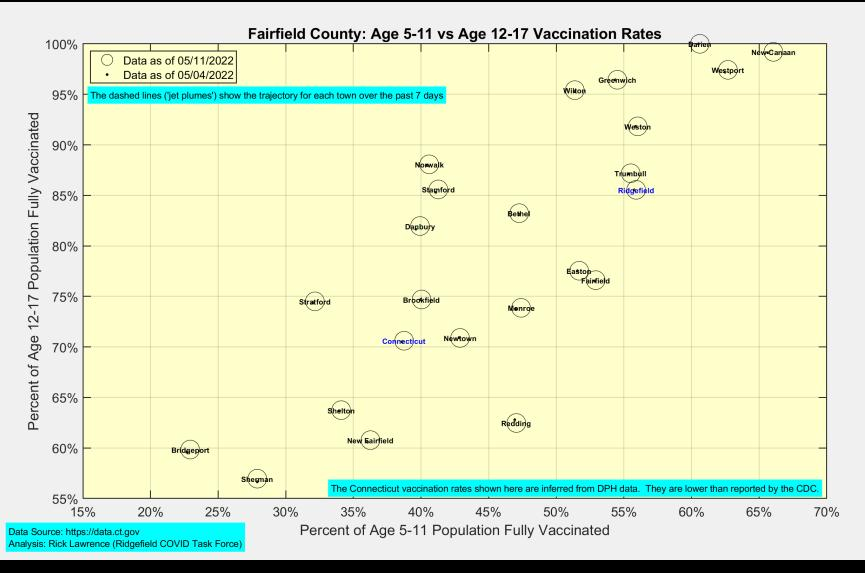
United States (as of Wednesday May 11, 2022)	Cumulative	Daily
Doses Administered	580,038,981	390,306
Percent of Age 5+ Population Who Have Initiated Vaccination	82.7%	
Percent of Age 5+ Population Who Have Completed Vaccination	70.5%	
Percent of Age 18+ Population Who Have Received Booster Shot	49.6%	
Percent of Age 5-11 Population Who Have Completed Vaccination	35.2%	

Data Source: https://covid.cdc.gov/covid-data-tracker/#vaccinations.

The Daily numbers are the most recent 7-day moving averages.

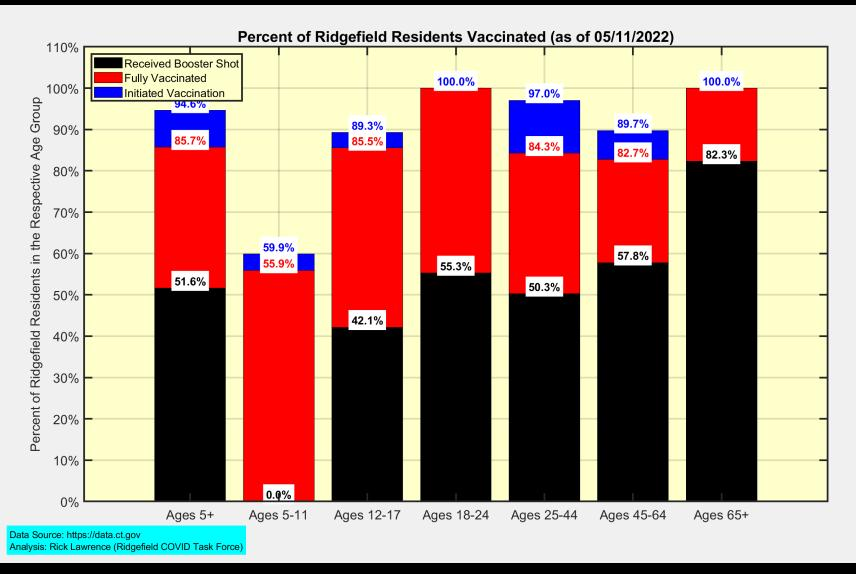


#### **School-Age Vaccination Rates for Towns in Fairfield County**





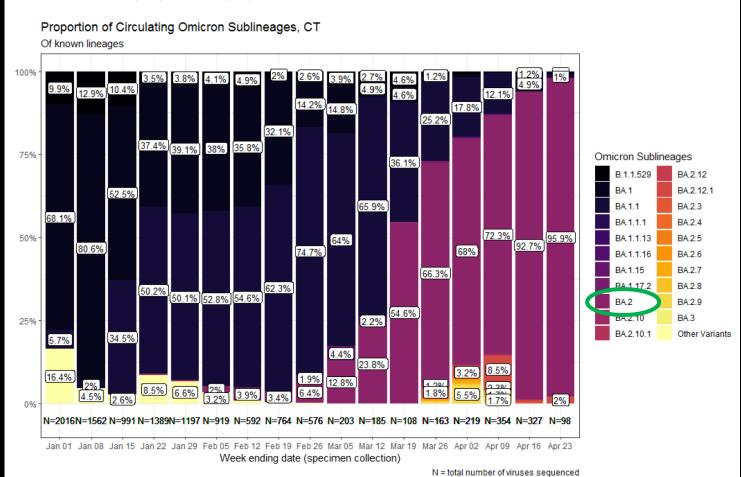
# **Latest Vaccination Rates for Ridgefield Residents**





#### Latest Data for Connecticut shows over 95% prevalence of the BA.2 variant

The figure below shows the change in proportion of circulating variants of concern by week reported to DPH through May 04, 2022. Variants identified as Omicron are shown by sublineage and all other variants are included as "Other Variants". Data include sequences from specimens with dates of collection from 12/26/2021–04/26/2022.



Data Source: https://portal.ct.gov/-/media/Coronavirus/CTDPHCOVID19summary05052022.pdf

