Ridgefield COVID Summary

Ridgefield COVID-19 Task Force



Data downloaded from

https://data.ct.gov/browse?category=Health+and+Human+Services https://covid.cdc.gov/covid-data-tracker/#vaccinations

Tuesday, May 10, 2022

Ridgefield Summary

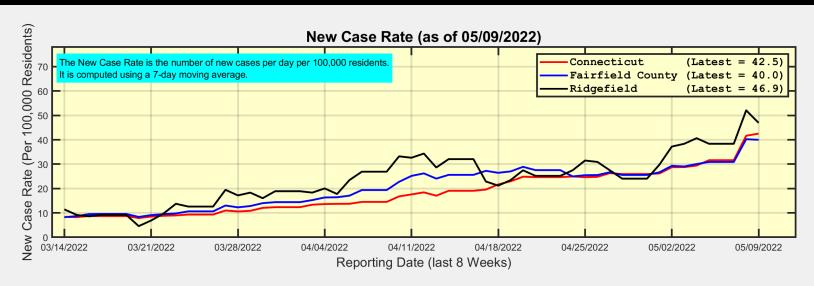
Ridgefield	Monday 05/09/2022	Sunday 05/08/2022	
Number of New Cases Reported	11	47	
New Case Rate (per 100,000 Residents)	46.9	52.1	
New Test Rate (per 100,000 Residents)	285.6	286.2	
Test Positivity	16.4%	18.2%	
Fairfield County	Monday 05/09/2022	Sunday 05/08/2022	
Fairfield County Number of New Cases Reported	Monday 05/09/2022 462	Sunday 05/08/2022 1226	
-	• • •	,	
Number of New Cases Reported	462	1226	
Number of New Cases Reported New Case Rate (per 100,000 Residents)	462 40.0	1226 40.2	

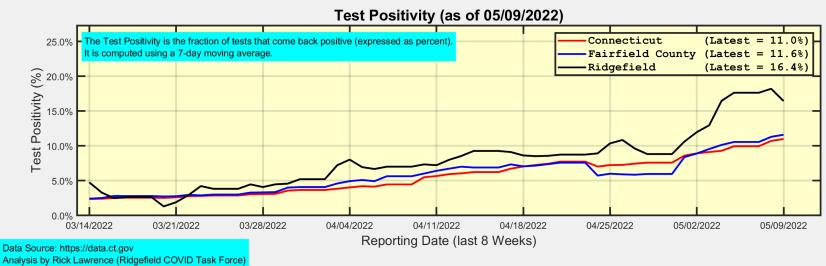
Data Source: https://data.ct.gov. This report reflects data reported to the State through Monday 05/09/2022.

The New Case Rate, New Test Rate, and Test Positivity are computed using 7-day moving averages.

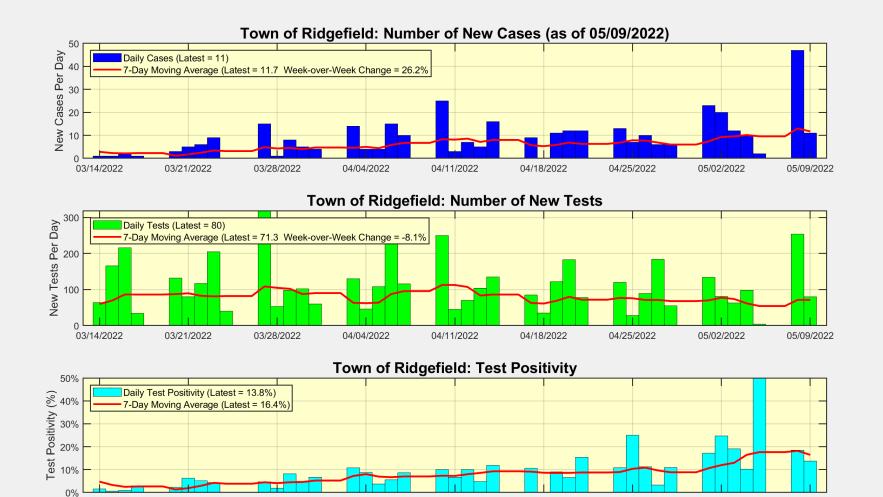
NOTE: The Number of New Cases Reported for Sunday is the TOTAL over the last THREE DAYS (Friday, Saturday, Sunday).

New Case Rates and Test Positivity for Connecticut, Fairfield County, and Ridgefield





New Cases, New Tests, and Test Positivity for Ridgefield



Data Source: https://data.ct.gov Analysis by Rick Lawrence (Ridgefield COVID Task Force)

03/21/2022

03/28/2022

03/14/2022



04/04/2022

04/11/2022

Reporting Date (last 8 Weeks)

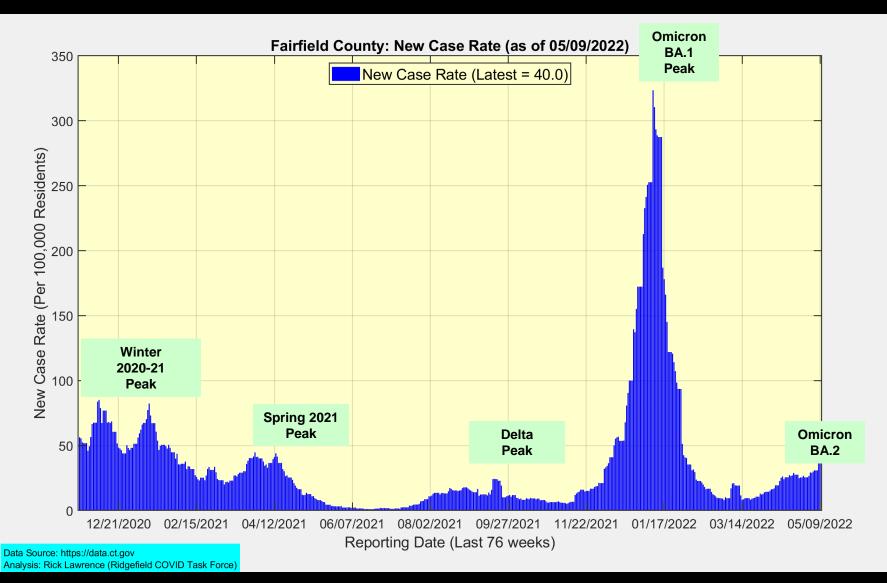
04/18/2022

04/25/2022

05/02/2022

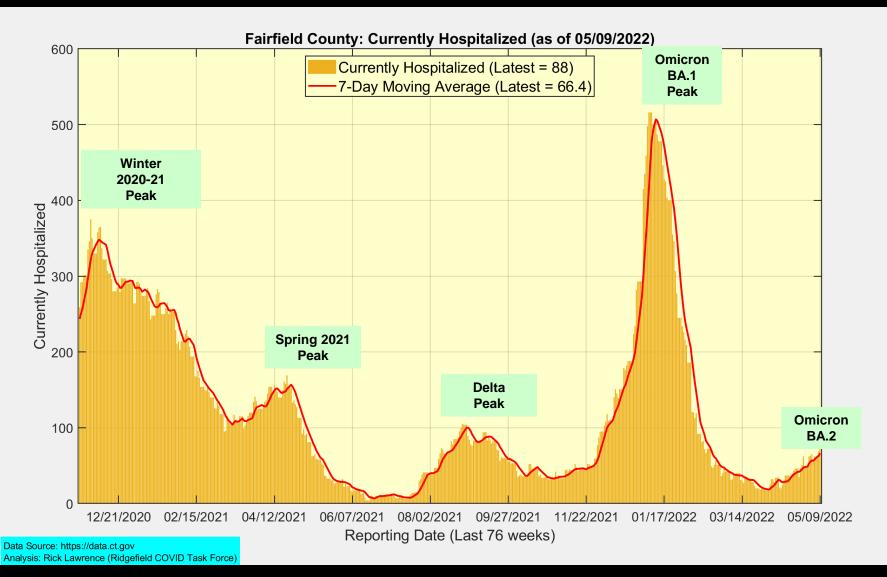
05/09/2022

Fairfield County: New Case Rate

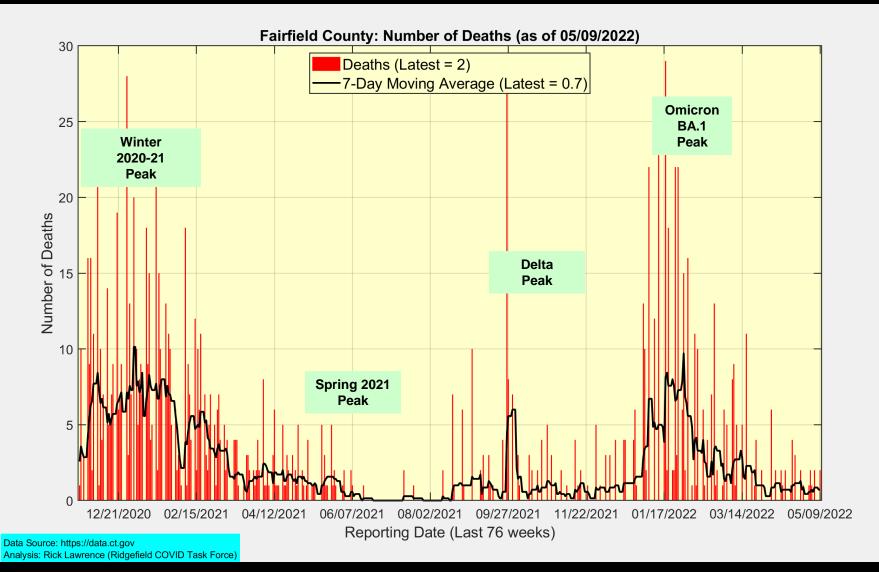




Fairfield County: Currently Hospitalized

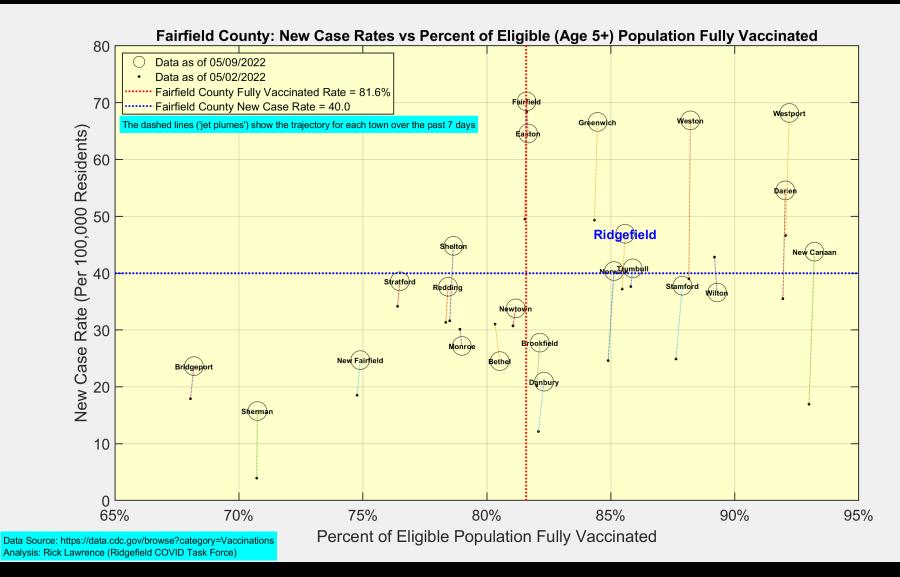


Fairfield County: Number of Deaths





New Case Rates vs Vaccination Rates for Towns in Fairfield County





Connecticut and US Vaccination Summary

Connecticut (as of Tuesday May 10, 2022)	Cumulative	Daily
Doses Administered	7,666,644	5,469
Percent of Age 5+ Population Who Have Initiated Vaccination	95.0%	
Connecticut Rank Among 50 States and DC	1	
Percent of Age 5+ Population Who Have Completed Vaccination	83.6%	
Connecticut Rank Among 50 States and DC	4	
Percent of Age 18+ Population Who Have Received Booster Shot	56.1%	
Connecticut Rank Among 50 States and DC	12	
Percent of Age 5-11 Population Who Have Completed Vaccination	50.6%	
Connecticut Rank Among 50 States and DC	5	

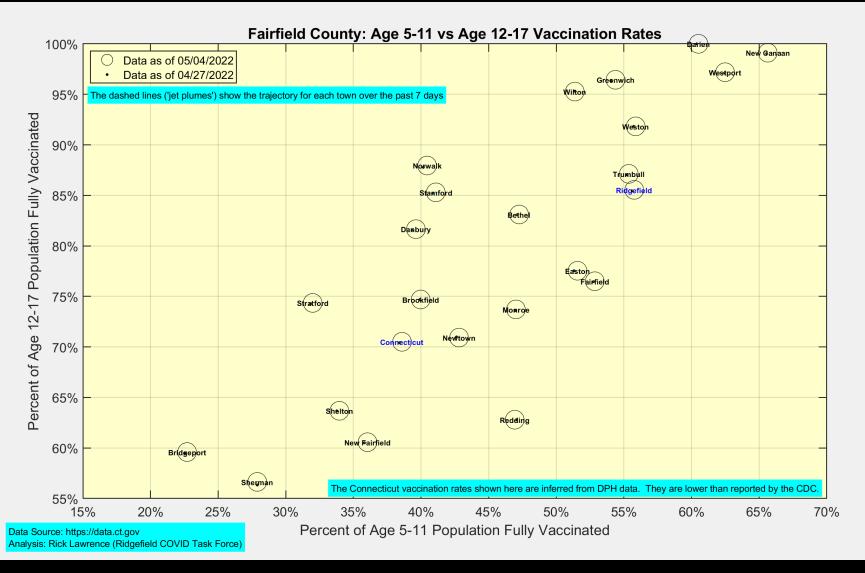
United States (as of Tuesday May 10, 2022)	Cumulative	Daily
Doses Administered	579,685,594	392,198
Percent of Age 5+ Population Who Have Initiated Vaccination	82.7%	
Percent of Age 5+ Population Who Have Completed Vaccination	70.5%	
Percent of Age 18+ Population Who Have Received Booster Shot	49.6%	
Percent of Age 5-11 Population Who Have Completed Vaccination	35.6%	

Data Source: https://covid.cdc.gov/covid-data-tracker/#vaccinations.

The Daily numbers are the most recent 7-day moving averages.

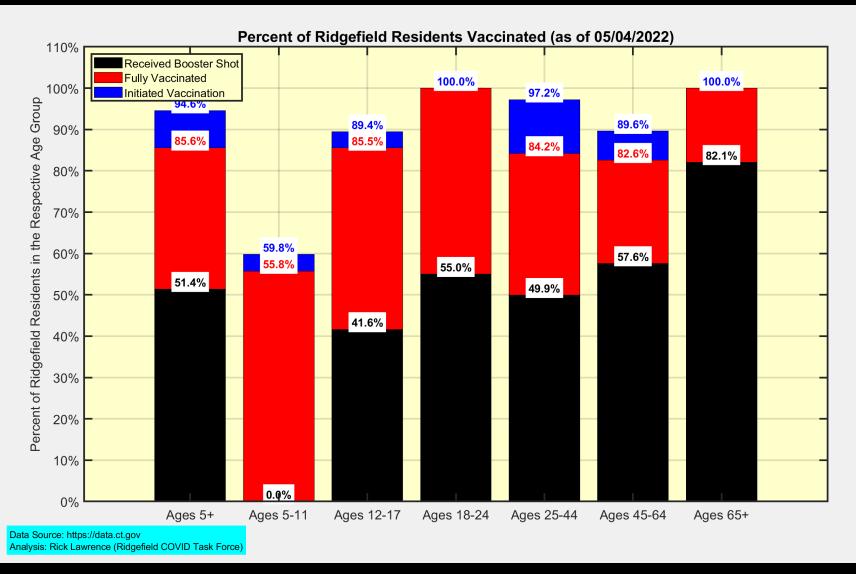


School-Age Vaccination Rates for Towns in Fairfield County





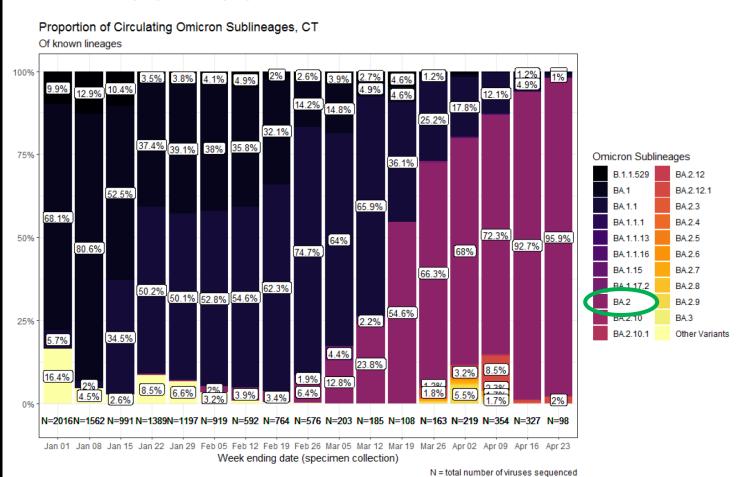
Latest Vaccination Rates for Ridgefield Residents





Latest Data for Connecticut shows over 95% prevalence of the BA.2 variant

The figure below shows the change in proportion of circulating variants of concern by week reported to DPH through May 04, 2022. Variants identified as Omicron are shown by sublineage and all other variants are included as "Other Variants". Data include sequences from specimens with dates of collection from 12/26/2021–04/26/2022.



Data Source: https://portal.ct.gov/-/media/Coronavirus/CTDPHCOVID19summary05052022.pdf

