Ridgefield COVID Summary

Ridgefield COVID-19 Task Force



Data downloaded from https://data.ct.gov/browse?category=Health+and+Human+Services https://covid.cdc.gov/covid-data-tracker/#vaccinations

Wednesday, April 06, 2022

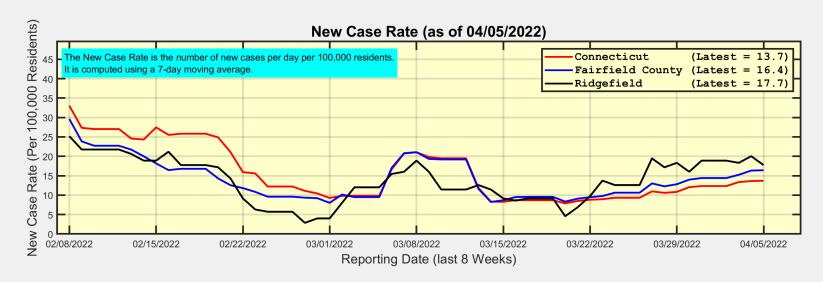
Ridgefield Summary

Ridgefield	Tuesday 04/05/2022	Monday 04/04/2022		
Number of New Cases Reported	4	4		
New Case Rate (per 100,000 Residents)	17.7	20.0		
New Test Rate (per 100,000 Residents)	255.3	249.6		
Test Positivity	7.0%	8.0%		
Fairfield County	Tuesday 04/05/2022	Monday 04/04/2022		
Number of New Cases Reported	147	165		
New Case Rate (per 100,000 Residents)	16.4	16.3		
New Test Rate (per 100,000 Residents)	321.9	330.9		
Test Positivity	5.1%	4.9%		
Currently Hospitalized	32	32		
Data Source: https://data.ct.gov. This report reflects data reported to the State through Tuesday 04/05/2022.				

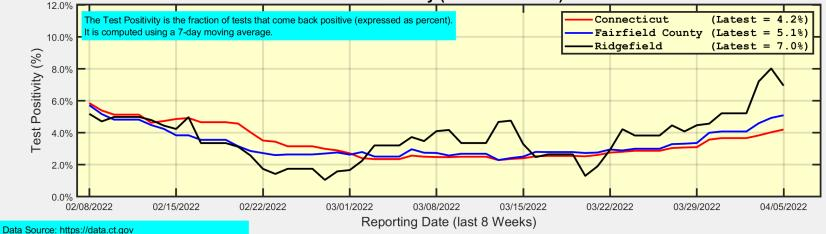
The New Case Rate, New Test Rate, and Test Positivity are computed using 7-day moving averages.



New Case Rates and Test Positivity for Connecticut, Fairfield County, and Ridgefield

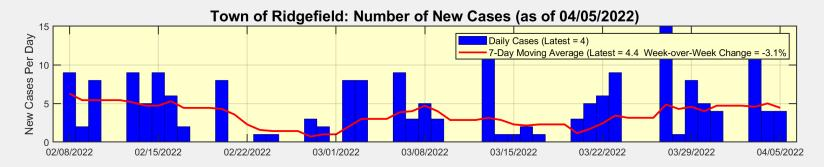


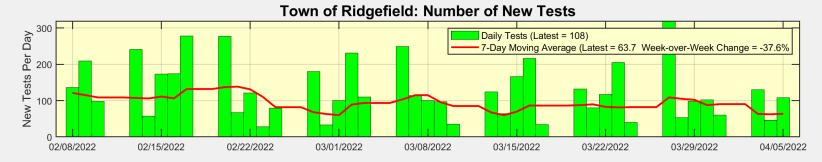
Test Positivity (as of 04/05/2022)



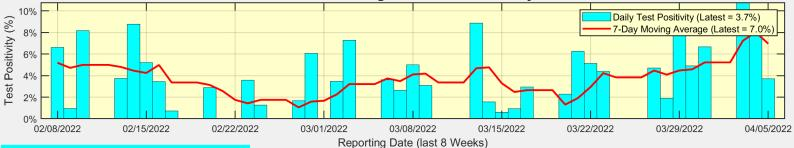


New Cases, New Tests, and Test Positivity for Ridgefield





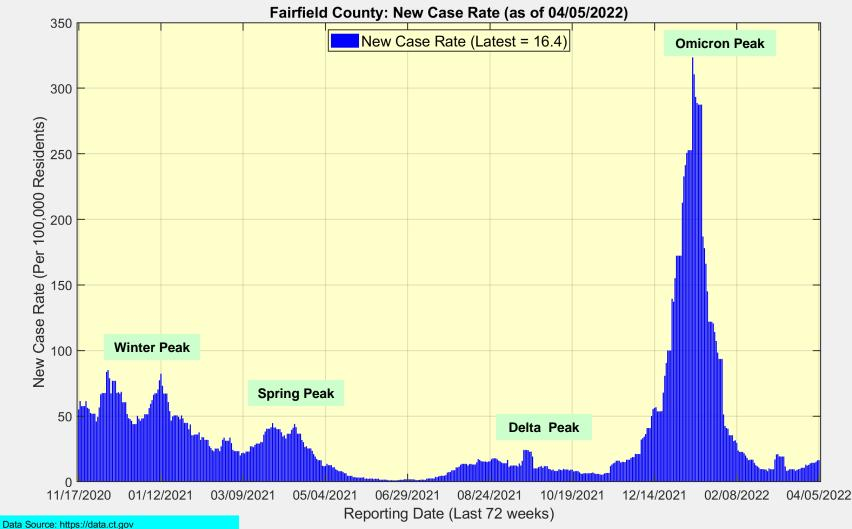
Town of Ridgefield: Test Positivity



Data Source: https://data.ct.gov Analysis by Rick Lawrence (Ridgefield COVID Task Force)

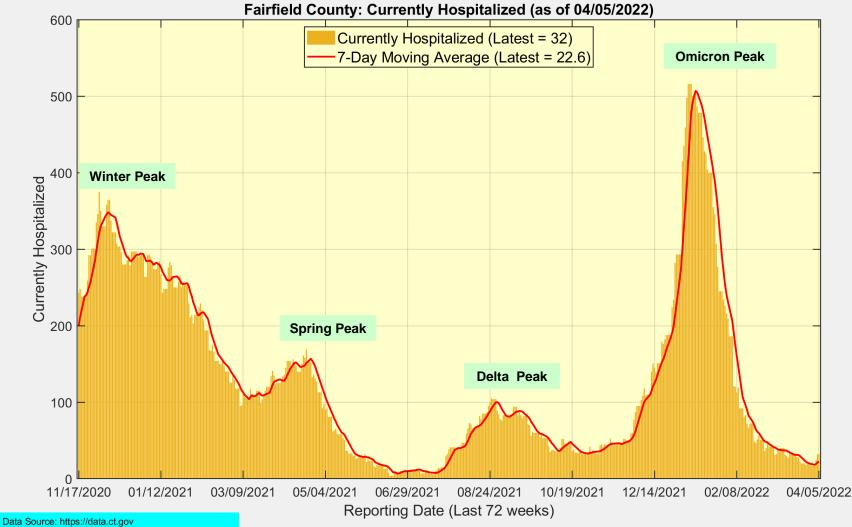


Fairfield County: New Case Rate



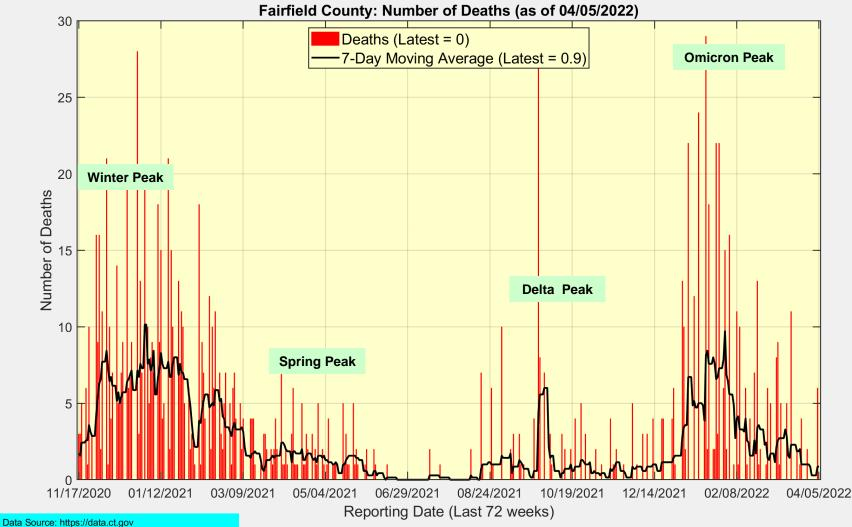


Fairfield County: Currently Hospitalized



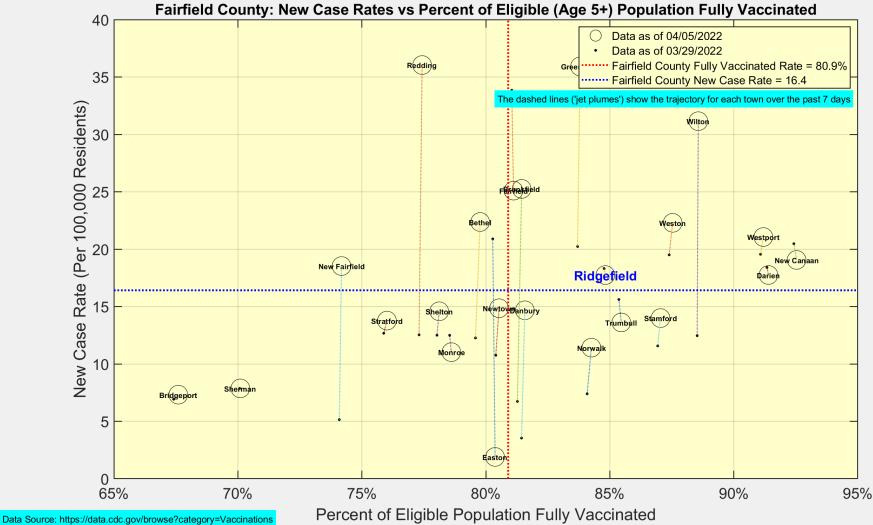


Fairfield County: Number of Deaths





New Case Rates vs Vaccination Rates for Towns in Fairfield County





Connecticut and US Vaccination Summary

Connecticut (as of Friday April 01, 2022)	Cumulative	Daily
Doses Administered	7,396,401	3,107
Percent of Age 5+ Population Who Have Initiated Vaccination	95.0%	
Connecticut Rank Among 50 States and DC	1	
Percent of Age 5+ Population Who Have Completed Vaccination	82.6%	
Connecticut Rank Among 50 States and DC	5	
Percent of Age 18+ Population Who Have Received Booster Shot	55.3%	
Connecticut Rank Among 50 States and DC	9	
Percent of Age 5-11 Population Who Have Completed Vaccination	41.4%	
Connecticut Rank Among 50 States and DC	5	

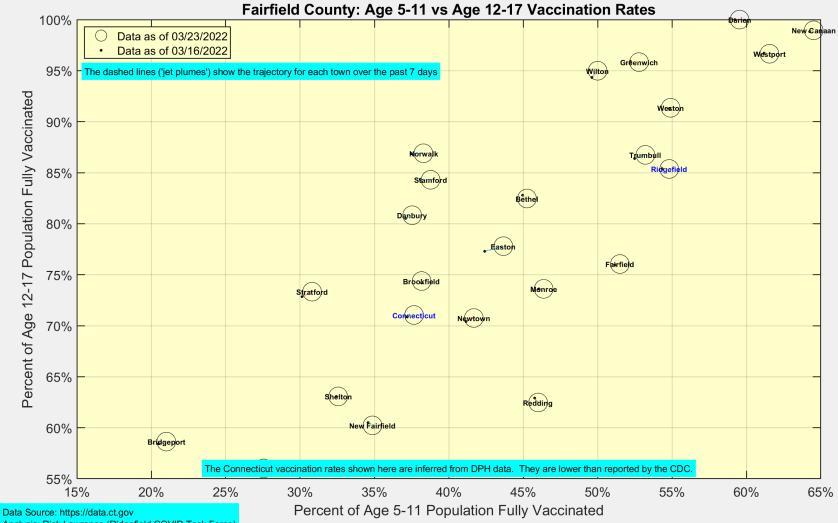
United States (as of Friday April 01, 2022)	Cumulative	Daily
Doses Administered	561,173,692	248,189
Percent of Age 5+ Population Who Have Initiated Vaccination	81.8%	
Percent of Age 5+ Population Who Have Completed Vaccination	69.7%	
Percent of Age 18+ Population Who Have Received Booster Shot	48.4%	
Percent of Age 5-11 Population Who Have Completed Vaccination	27.6%	

Data Source: https://covid.cdc.gov/covid-data-tracker/#vaccinations.

The Daily numbers are the most recent 7-day moving averages.

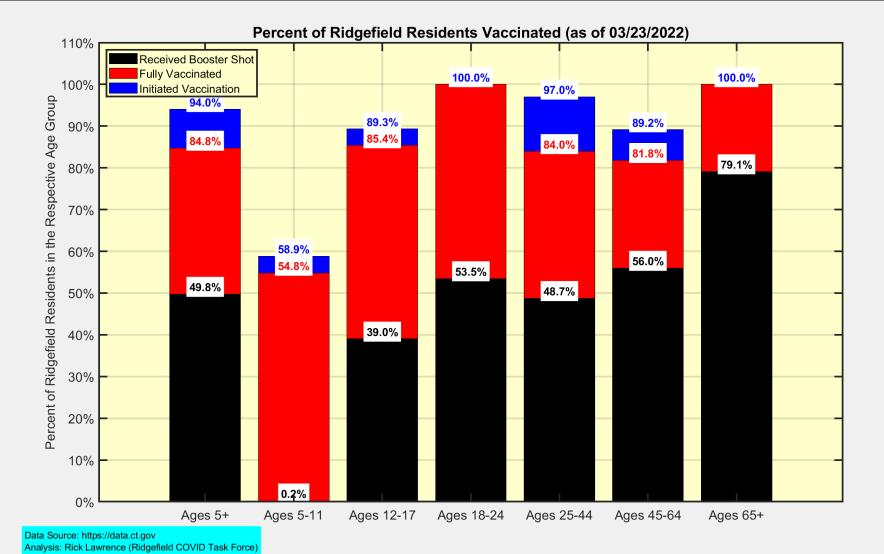


School-Age Vaccination Rates for Towns in Fairfield County





Latest Vaccination Rates for Ridgefield Residents

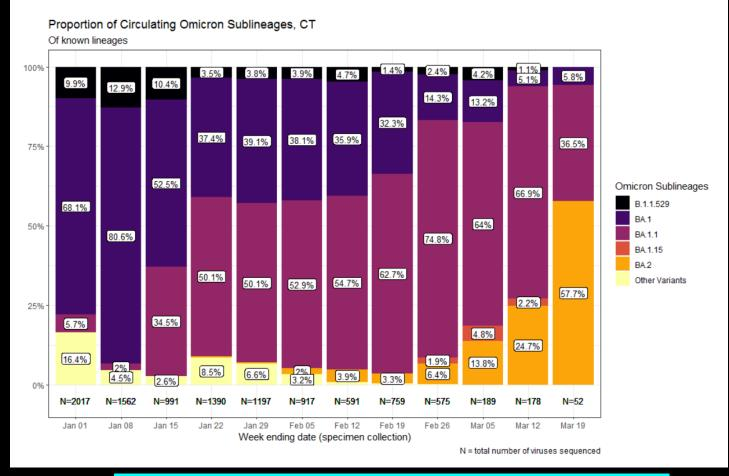


Slide 11



Latest Data for Connecticut shows increasing incidence of BA.2 variant

The figure below shows the change in proportion of circulating variants of concern by week reported to DPH through March 30, 2022. Variants identified as Omicron are shown by sublineage and all other variants are included as "Other Variants". Data include sequences from specimens with dates of collection from 12/26/2021–03/20/2022.



Data Source: https://portal.ct.gov/-/media/Coronavirus/CTDPHCOVID19summary03312022.pdf

