Ridgefield COVID Summary

Ridgefield COVID-19 Task Force



Data downloaded from https://data.ct.gov/browse?category=Health+and+Human+Services https://covid.cdc.gov/covid-data-tracker/#vaccinations

Friday, April 29, 2022

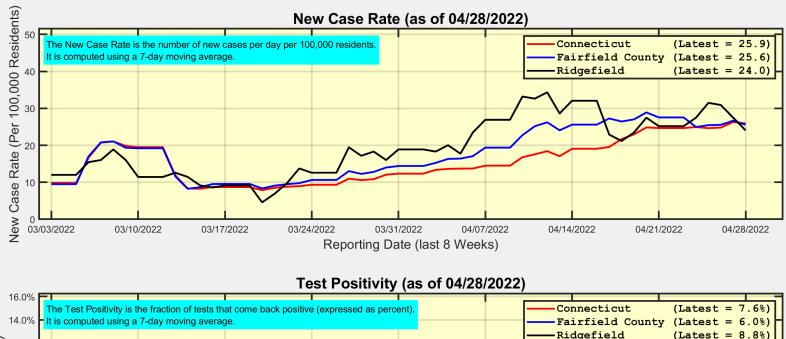
Ridgefield Summary

Ridgefield	Thursday 04/28/2022	Wednesday 04/27/2022	
Number of New Cases Reported	6	6	
New Case Rate (per 100,000 Residents)	24.0	27.5	
New Test Rate (per 100,000 Residents)	272.4	285.6	
Test Positivity	8.8%	9.6%	
Fairfield County	Thursday 04/28/2022	Wednesday 04/27/2022	
Number of New Cases Reported	253	335	
New Case Rate (per 100,000 Residents)	25.6	26.7	
New Test Rate (per 100,000 Residents)	428.5	455.4	
Test Positivity	6.0%	5.9%	
Currently Hospitalized	49	62	
Data Source: https://data.ct.gov. This rep	oort reflects data reported to the State the	hrough Thursday 04/28/2022.	

The New Case Rate, New Test Rate, and Test Positivity are computed using 7-day moving averages.



New Case Rates and Test Positivity for Connecticut, Fairfield County, and Ridgefield

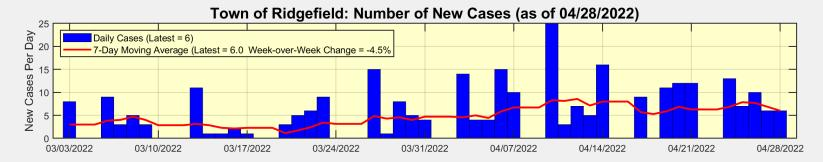


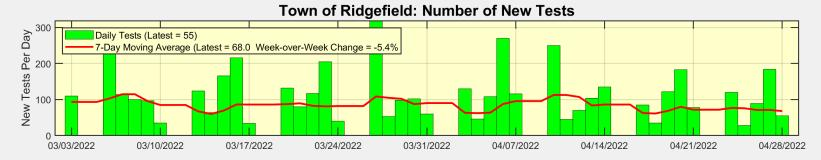


Data Source: https://data.ct.gov Analysis by Rick Lawrence (Ridgefield COVID Task Force)

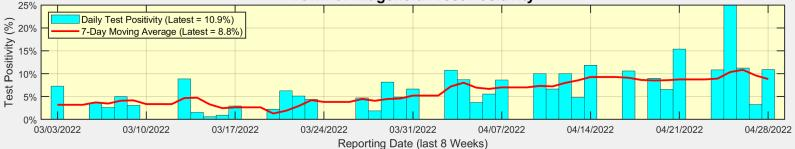


New Cases, New Tests, and Test Positivity for Ridgefield





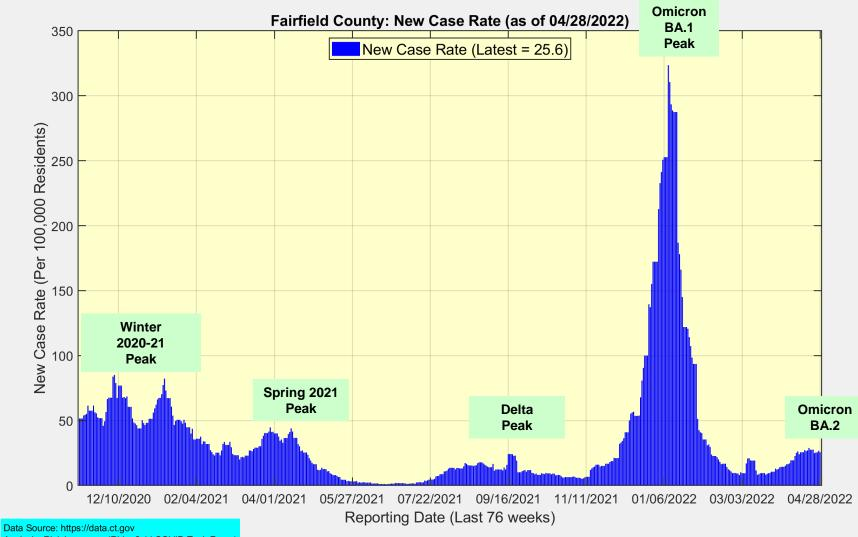
Town of Ridgefield: Test Positivity



Data Source: https://data.ct.gov Analysis by Rick Lawrence (Ridgefield COVID Task Force)

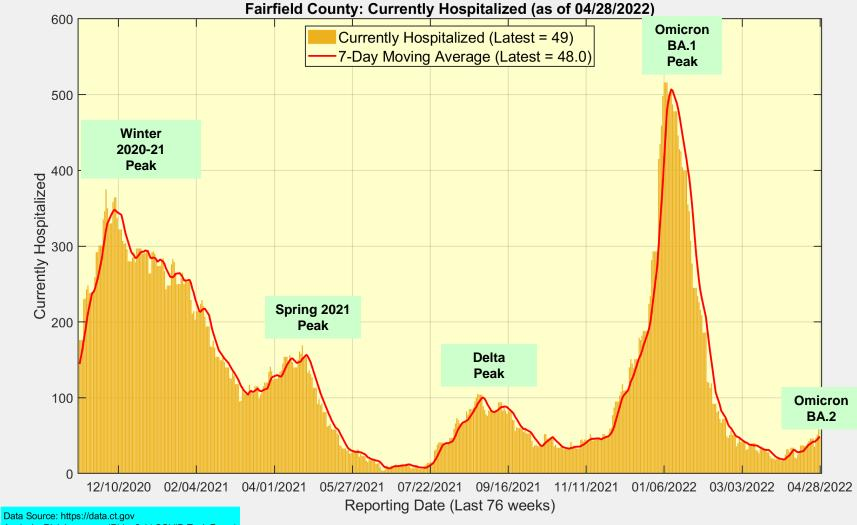


Fairfield County: New Case Rate



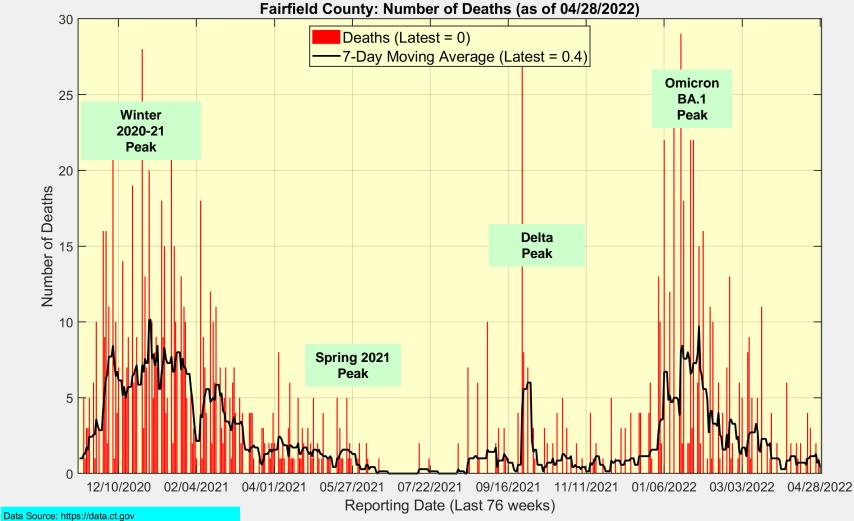


Fairfield County: Currently Hospitalized



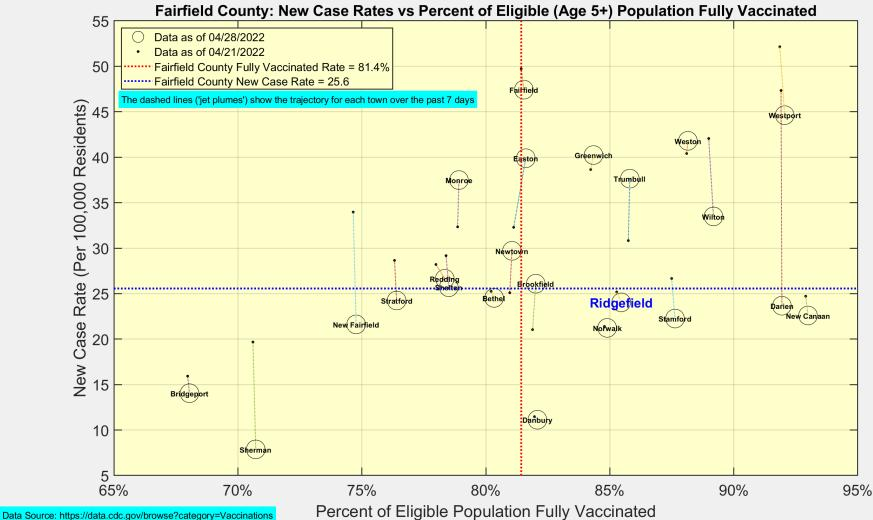


Fairfield County: Number of Deaths





New Case Rates vs Vaccination Rates for Towns in Fairfield County





Connecticut and US Vaccination Summary

Connecticut (as of Friday April 29, 2022)	Cumulative	Daily
Doses Administered	7,606,087	6,450
Percent of Age 5+ Population Who Have Initiated Vaccination	95.0%	
Connecticut Rank Among 50 States and DC	1	
Percent of Age 5+ Population Who Have Completed Vaccination	83.4%	
Connecticut Rank Among 50 States and DC	4	
Percent of Age 18+ Population Who Have Received Booster Shot	55.9%	
Connecticut Rank Among 50 States and DC	11	
Percent of Age 5-11 Population Who Have Completed Vaccination	42.8%	
Connecticut Rank Among 50 States and DC	5	

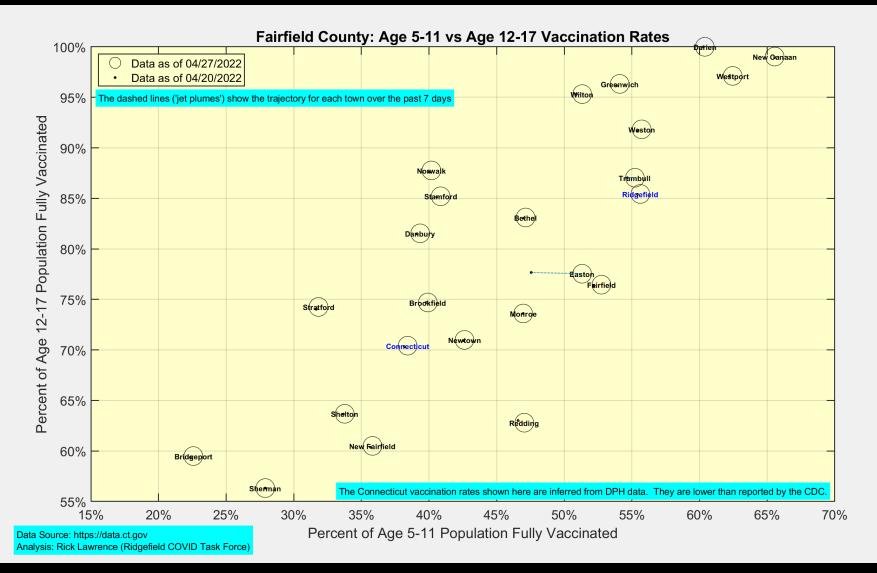
United States (as of Friday April 29, 2022)	Cumulative	Daily	
Doses Administered	575,257,890	517,329	
Percent of Age 5+ Population Who Have Initiated Vaccination	82.4%		
Percent of Age 5+ Population Who Have Completed Vaccination	70.3%		
Percent of Age 18+ Population Who Have Received Booster Shot	49.3%		
Percent of Age 5-11 Population Who Have Completed Vaccination	28.3%		

Data Source: https://covid.cdc.gov/covid-data-tracker/#vaccinations.

The Daily numbers are the most recent 7-day moving averages.

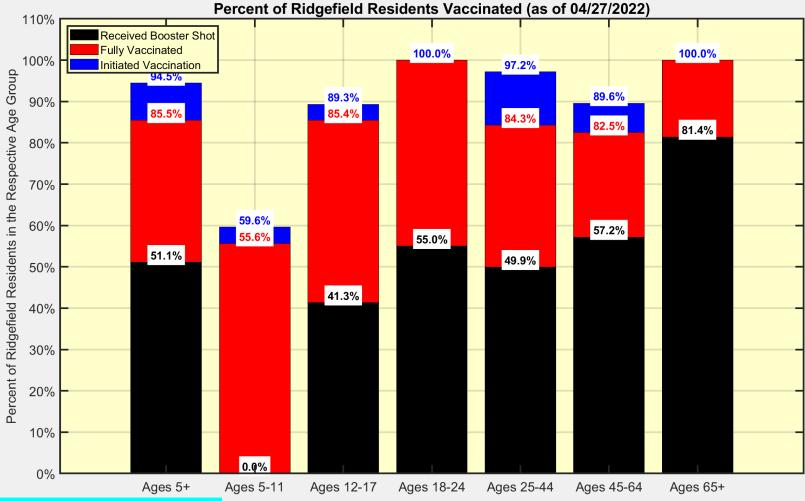


School-Age Vaccination Rates for Towns in Fairfield County





Latest Vaccination Rates for Ridgefield Residents

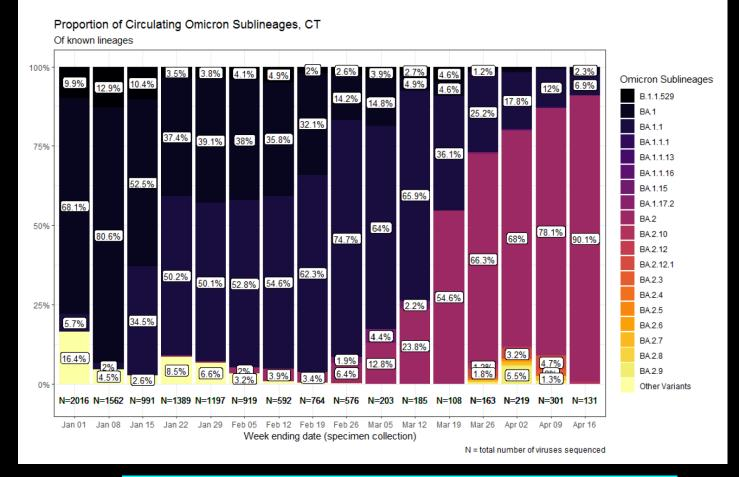


Data Source: https://data.ct.gov Analysis: Rick Lawrence (Ridgefield COVID Task Force)



Latest Data for Connecticut shows over 90% prevalence of the BA.2 variant

The figure below shows the change in proportion of circulating variants of concern by week reported to DPH through April 27, 2022. Variants identified as Omicron are shown by sublineage and all other variants are included as "Other Variants". Data include sequences from specimens with dates of collection from 12/26/2021–04/18/2022.



Data Source: https://portal.ct.gov/-/media/Coronavirus/CTDPHCOVID19summary04282022.pdf

