Ridgefield COVID Summary

Ridgefield COVID-19 Task Force



Data downloaded from

https://data.ct.gov/browse?category=Health+and+Human+Services

Data downloaded on Tuesday, March 23, 2021 at 4:00 PM This reflects data through Monday, March 22, 2021

Ridgefield Summary

Ridgefield	Monday 03/22/2021	Sunday 03/21/2021
Number of New Cases Reported	7	27
New Case Rate (per 100,000 Residents)	31.5	35.5
New Test Rate (per 100,000 Residents)	682.3	719.5
Test Positivity	4.6%	4.9%
Fairfield County	Monday 03/22/2021	Sunday 03/21/2021
Fairfield County Number of New Cases Reported	Monday 03/22/2021 258	Sunday 03/21/2021 909
,	,	
Number of New Cases Reported	258	909
Number of New Cases Reported New Case Rate (per 100,000 Residents)	258 30.1	909 30.3

Data Source: https://data.ct.gov. This report reflects data reported to the State through Monday 03/22/2021.

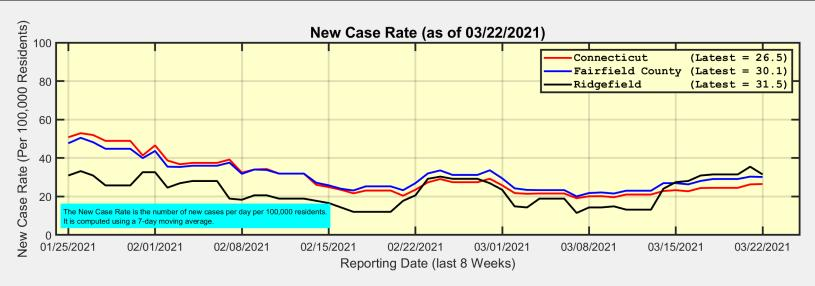
The New Case Rate, New Test Rate, and Test Positivity are computed using 7-day moving averages.

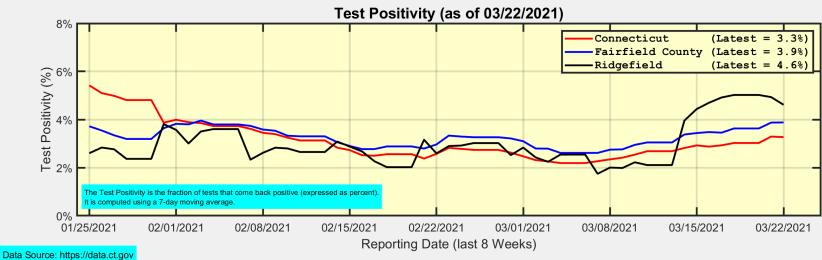
NOTE: The Number of New Cases Reported for Sunday is the TOTAL over the last THREE DAYS (Friday, Saturday, Sunday).

Our data science confirms CDC and other studies: Wearing a Mask Reduces COVID Case Rates



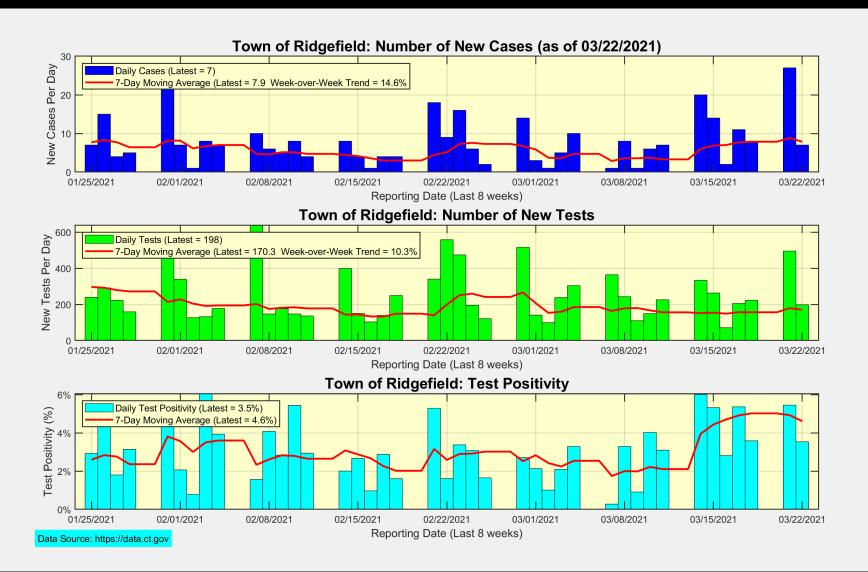
New Case Rates and Test Positivity for Connecticut, Fairfield County, and Ridgefield





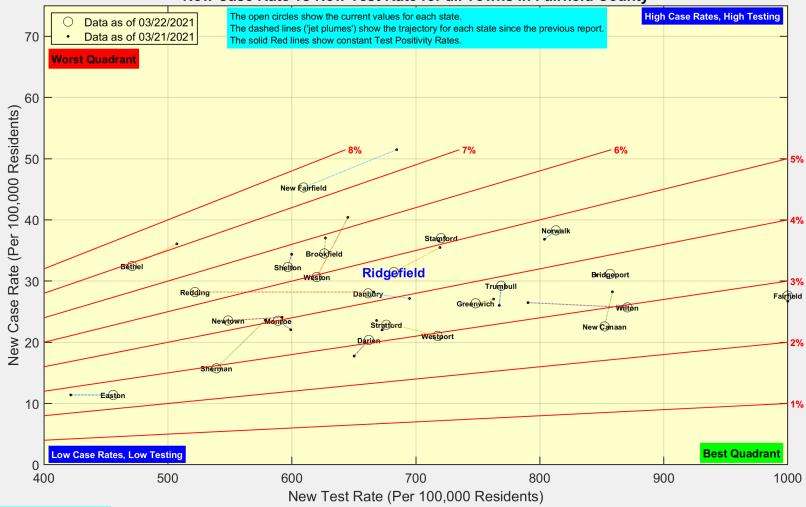


New Cases, New Tests, and Test Positivity for Ridgefield



All Towns in Fairfield County

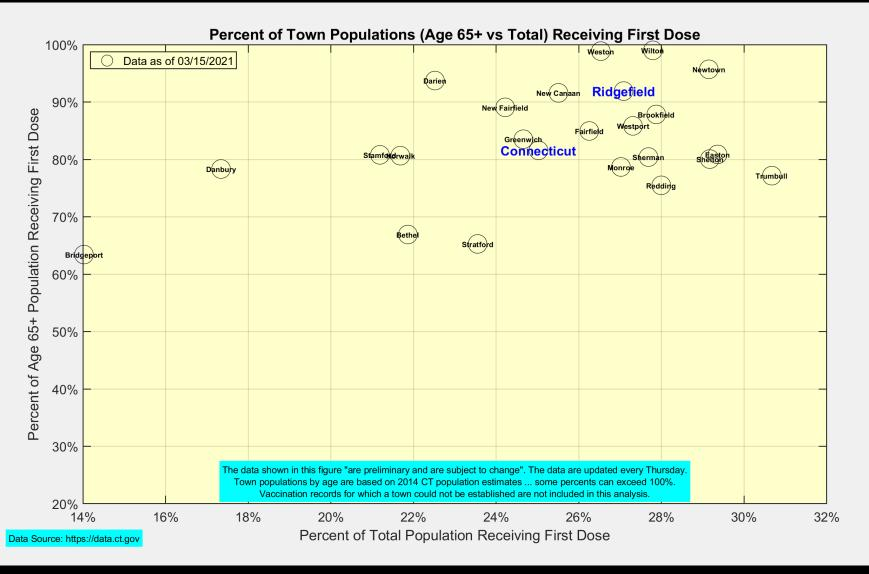




Data Source: https://data.ct.gov



Latest Vaccination Rates for Towns in Fairfield County





Number of Ridgefield Residents Receiving First Dose (Weekly)

