#### **Ridgefield COVID Summary**

#### Ridgefield COVID-19 Task Force



#### **Data downloaded from**

https://data.ct.gov/browse?category=Health+and+Human+Services https://covid.cdc.gov/covid-data-tracker/#vaccinations

Tuesday, February 22, 2022

#### **Ridgefield Summary**

Ridgefield	Monday 02/21/2022	Sunday 02/20/2022
Number of New Cases Reported	0	7
New Case Rate (per 100,000 Residents)	12.6	14.9
New Test Rate (per 100,000 Residents)	534.0	527.2
Test Positivity	2.4%	2.8%
Fairfield County	Monday 02/21/2022	Sunday 02/20/2022
Number of New Cases Reported	<b>Monday 02/21/2022</b> 76	<b>Sunday 02/20/2022</b> 260
	<u> </u>	
Number of New Cases Reported	76	260
Number of New Cases Reported New Case Rate (per 100,000 Residents)	76 12.5	260 14.3

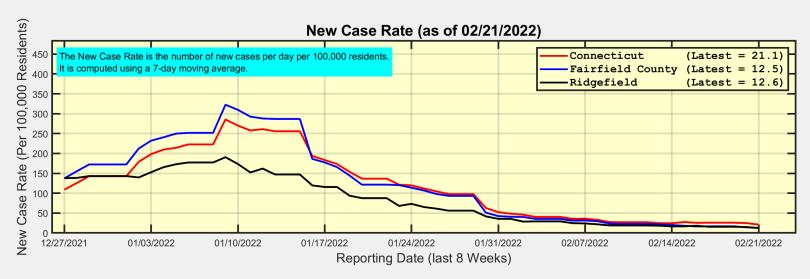
Data Source: https://data.ct.gov. This report reflects data reported to the State through Monday 02/21/2022.

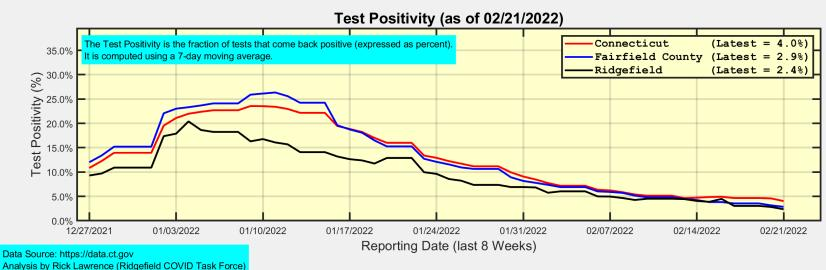
The New Case Rate, New Test Rate, and Test Positivity are computed using 7-day moving averages.

NOTE: The Number of New Cases Reported for Sunday is the TOTAL over the last THREE DAYS (Friday, Saturday, Sunday).



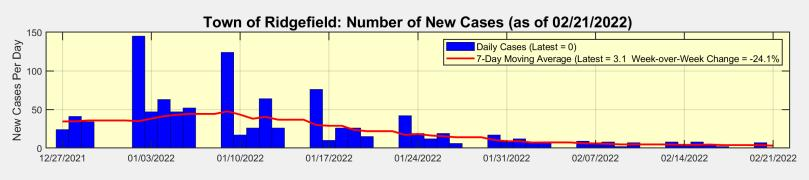
#### New Case Rates and Test Positivity for Connecticut, Fairfield County, and Ridgefield

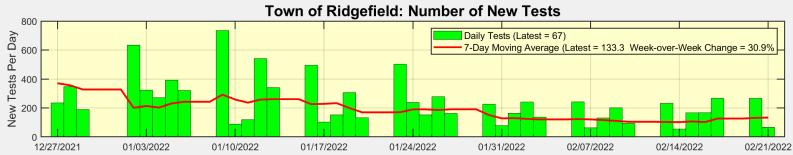


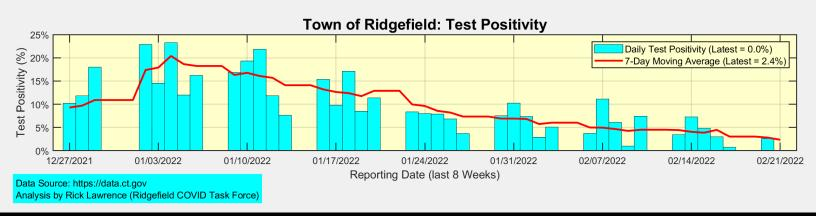




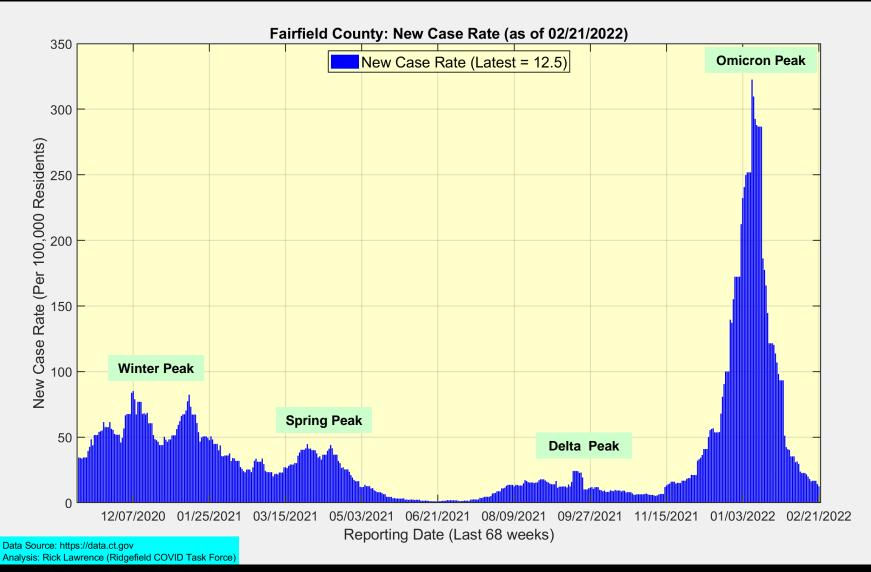
#### New Cases, New Tests, and Test Positivity for Ridgefield





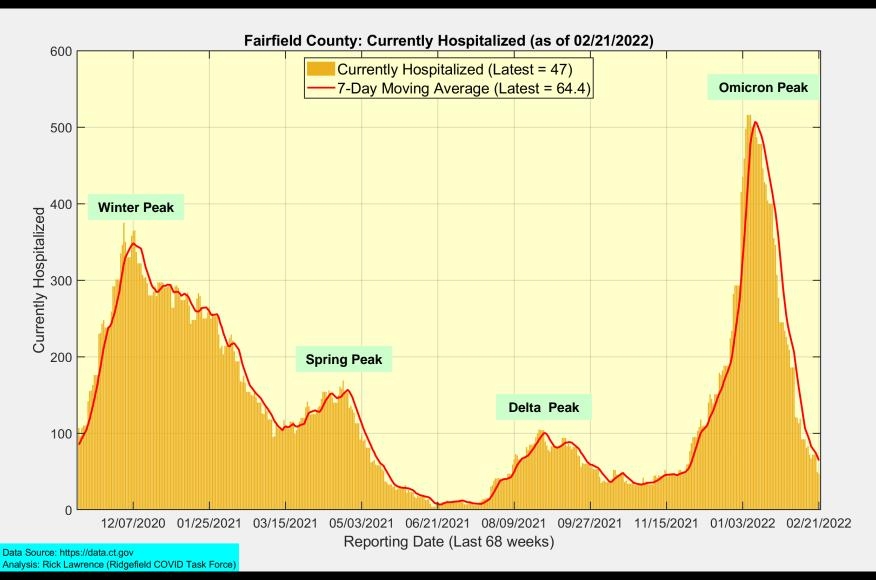


# **Fairfield County: New Case Rate**



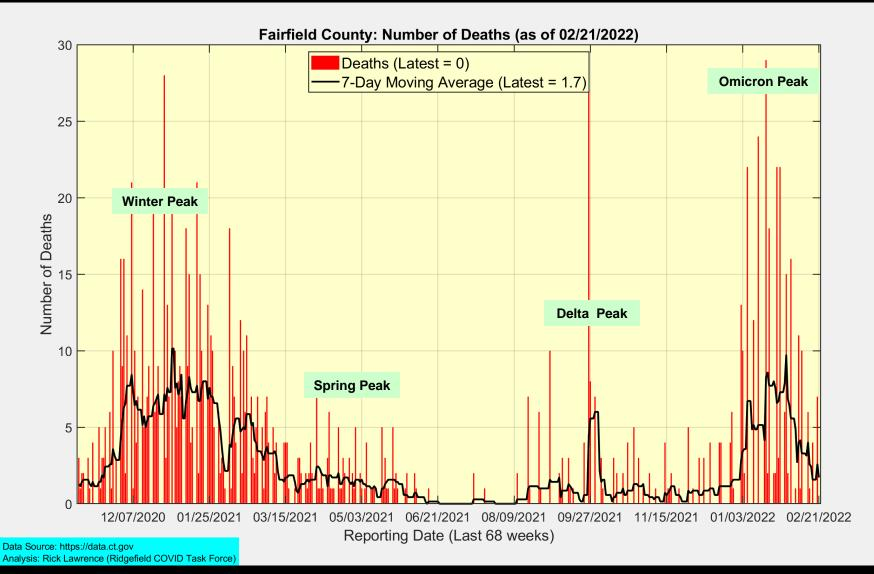


# **Fairfield County: Currently Hospitalized**



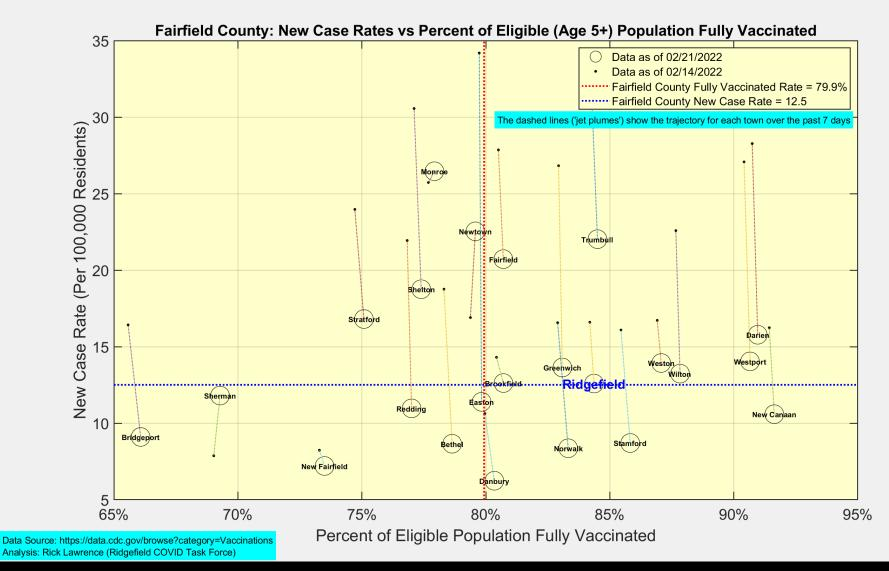


# **Fairfield County: Number of Deaths**





## **New Case Rates vs Vaccination Rates for Towns in Fairfield County**





# **Connecticut and US Vaccination Summary**

Connecticut (as of Tuesday February 22, 2022)	Cumulative	Daily
Doses Administered	7,263,901	5,835
Percent of Age 5+ Population Who Have Initiated Vaccination	95.0%	
Connecticut Rank Among 50 States and DC	1	
Percent of Age 5+ Population Who Have Completed Vaccination	81.8%	
Connecticut Rank Among 50 States and DC	5	
Percent of Age 18+ Population Who Have Received Booster Shot	53.2%	
Connecticut Rank Among 50 States and DC	12	
Percent of Age 5-11 Population Who Have Completed Vaccination	38.2%	
Connecticut Rank Among 50 States and DC	5	

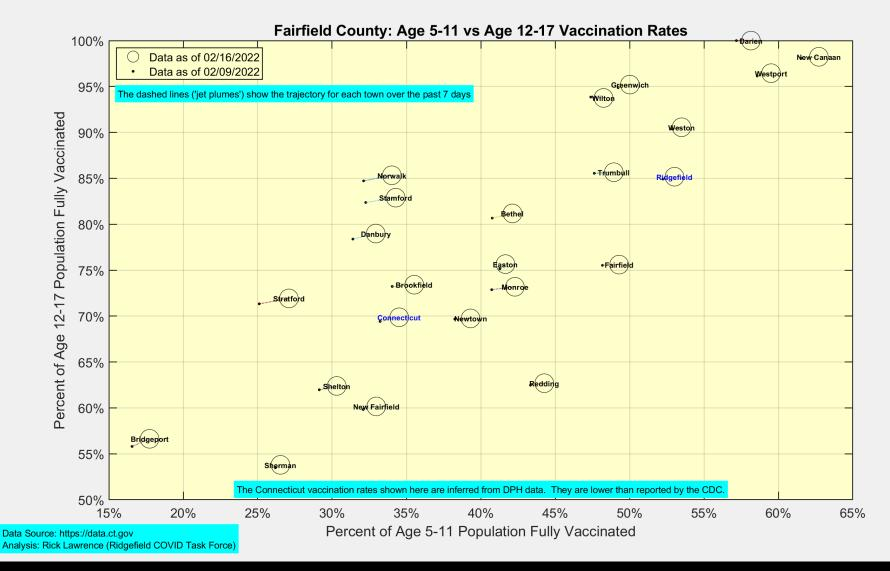
United States (as of Tuesday February 22, 2022)	Cumulative	Daily
Doses Administered	550,924,900	425,178
Percent of Age 5+ Population Who Have Initiated Vaccination	81.0%	
Percent of Age 5+ Population Who Have Completed Vaccination	68.8%	
Percent of Age 18+ Population Who Have Received Booster Shot	46.7%	
Percent of Age 5-11 Population Who Have Completed Vaccination	24.9%	

Data Source: https://covid.cdc.gov/covid-data-tracker/#vaccinations.

The Daily numbers are the most recent 7-day moving averages.

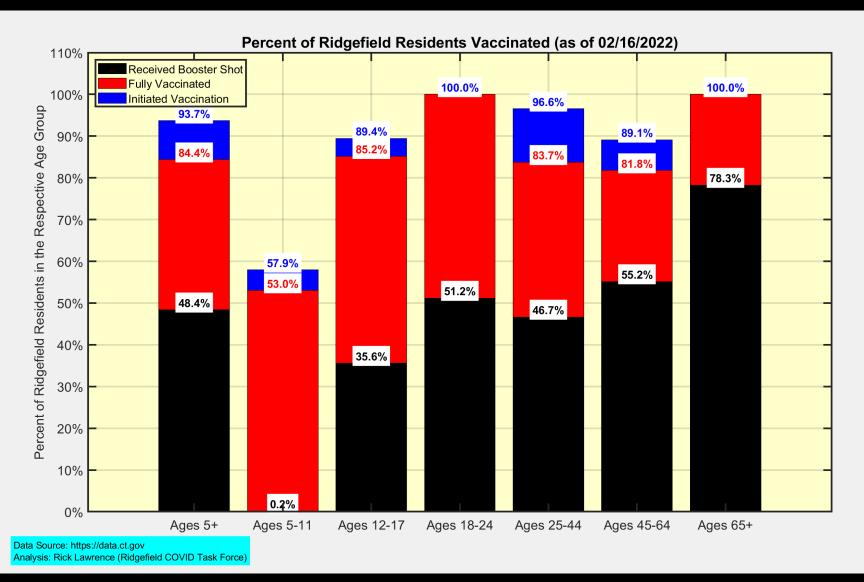


## **School-Age Vaccination Rates for Towns in Fairfield County**





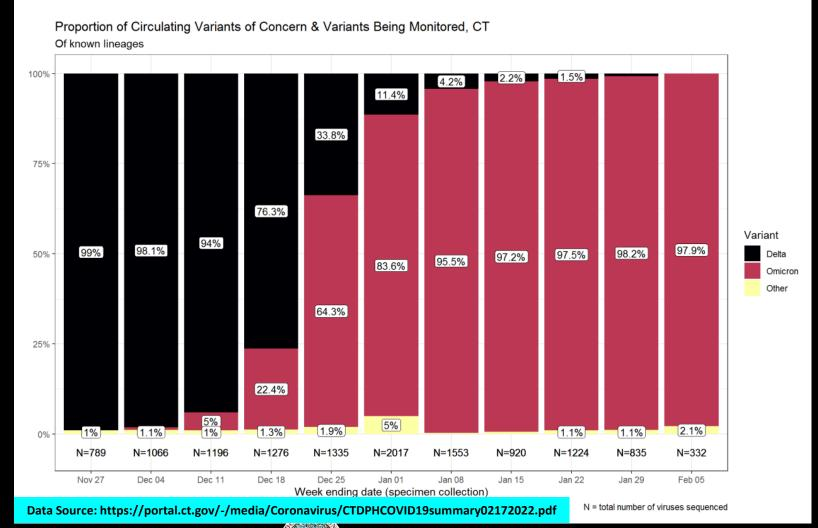
# **Latest Vaccination Rates for Ridgefield Residents**





#### Latest Data for Connecticut shows Omicron continues to be dominant

The plot below, based on data reported to DPH through February 16, 2022, shows the change in proportion of circulating variants of concern by week. Data include sequences from specimens with dates of collection from 11/21/2021–02/05/2022.



#### Connecticut DPH data continues to confirm the effectiveness of getting Boosted

