Ridgefield COVID Summary

Ridgefield COVID-19 Task Force



Data downloaded from https://data.ct.gov/browse?category=Health+and+Human+Services https://covid.cdc.gov/covid-data-tracker/#vaccinations

Friday, October 07, 2022

Ridgefield Summary

| Thursday 10/06/2022 | Wednesday 10/05/2022 |
|---------------------|---|
| 2 | 2 |
| 8.6 | 8.0 |
| 108.2 | 77.8 |
| 7.9% | 10.3% |
| | |
| Thursday 10/06/2022 | Wednesday 10/05/2022 |
| 158 | 109 |
| 13.4 | 13.5 |
| 147.5 | 147.3 |
| 9.1% | 9.2% |
| 012/0 | |
| | 2 8.6 108.2 7.9% Thursday 10/06/2022 158 13.4 |

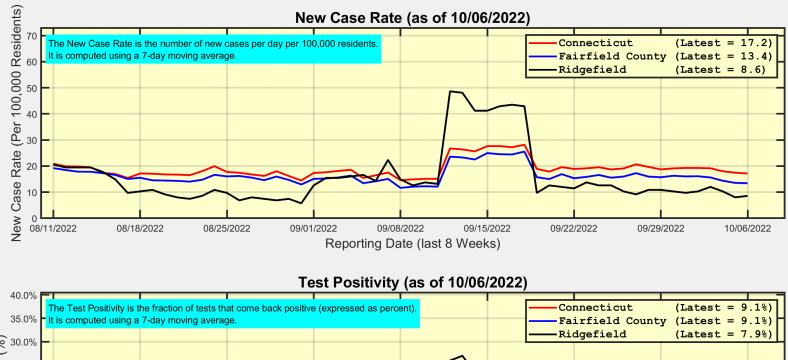
Data Source: https://data.ct.gov. This report reflects data reported to the State through Thursday 10/06/2022.

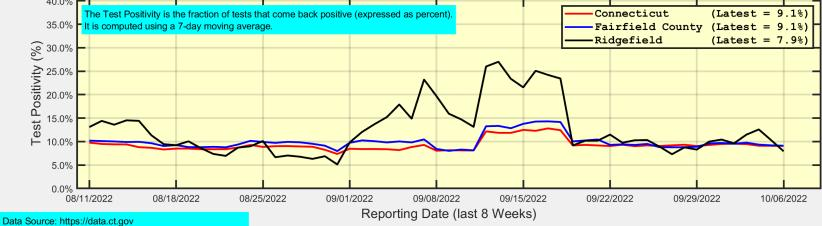
The New Case Rate, New Test Rate, and Test Positivity are computed using 7-day moving averages.

These data do not include Covid-19 tests administered at home and hence under-estimate the actual number of cases.



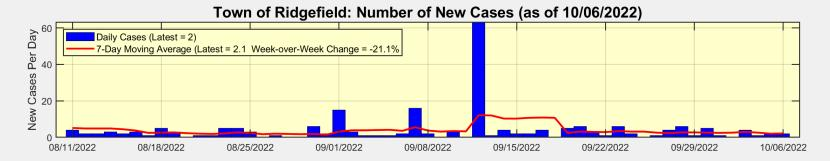
New Case Rates and Test Positivity for Connecticut, Fairfield County, and Ridgefield

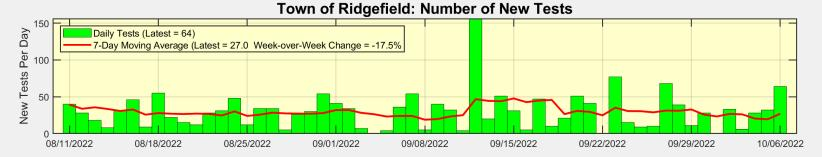






New Cases, New Tests, and Test Positivity for Ridgefield



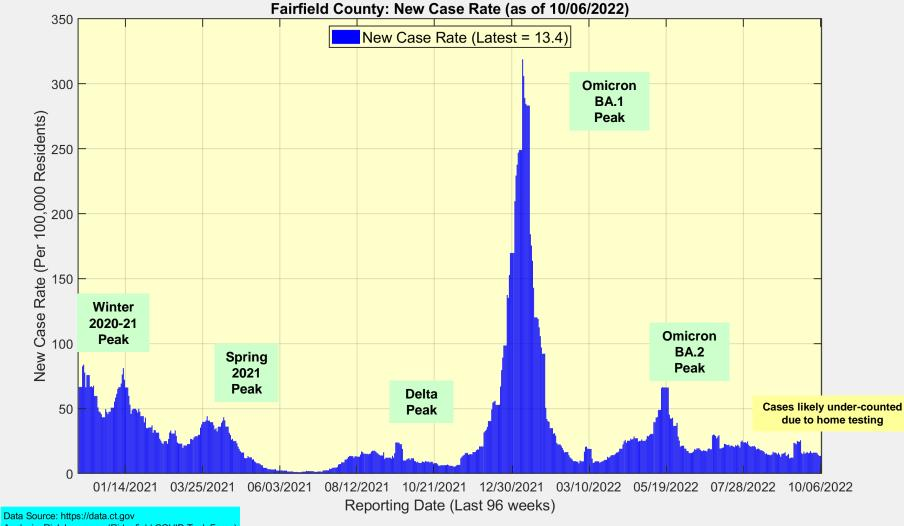


Town of Ridgefield: Test Positivity 80% Daily Test Positivity (Latest = 3.1%) Test Positivity (%) 7-Day Moving Average (Latest = 7.9%) 60% 40% 20% 0% 08/11/2022 08/18/2022 08/25/2022 09/01/2022 09/08/2022 09/15/2022 09/22/2022 09/29/2022 10/06/2022 Reporting Date (last 8 Weeks)

Data Source: https://data.ct.gov

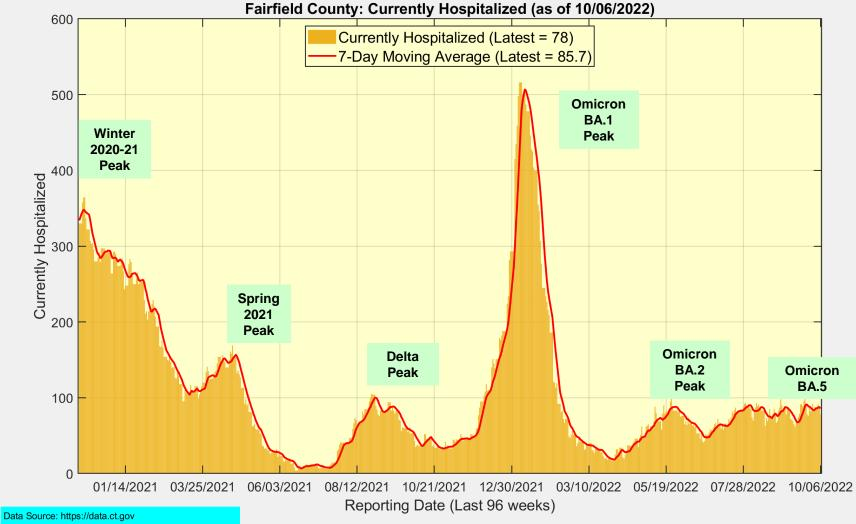


Fairfield County: New Case Rate



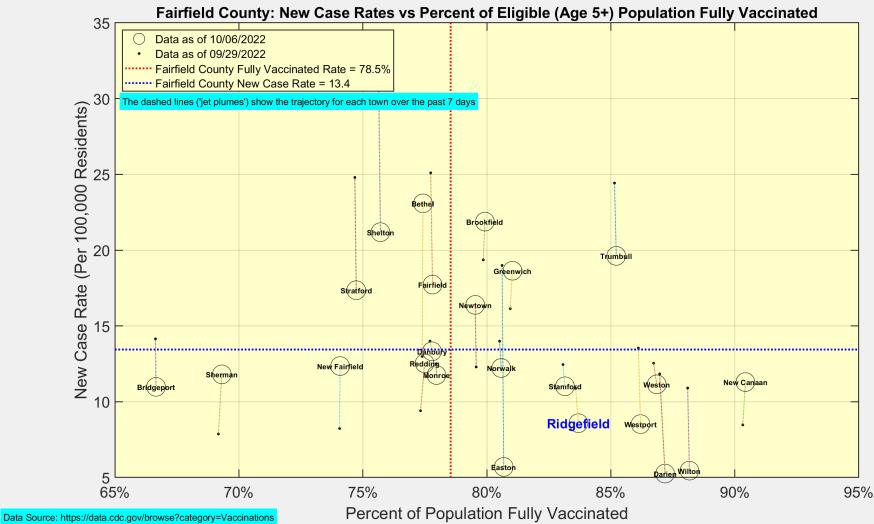


Fairfield County: Currently Hospitalized



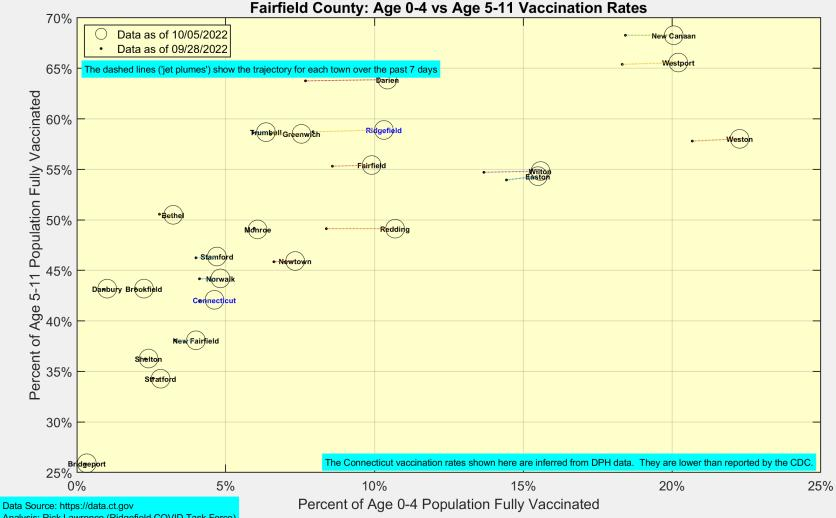


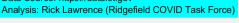
New Case Rates vs Vaccination Rates for Towns in Fairfield County





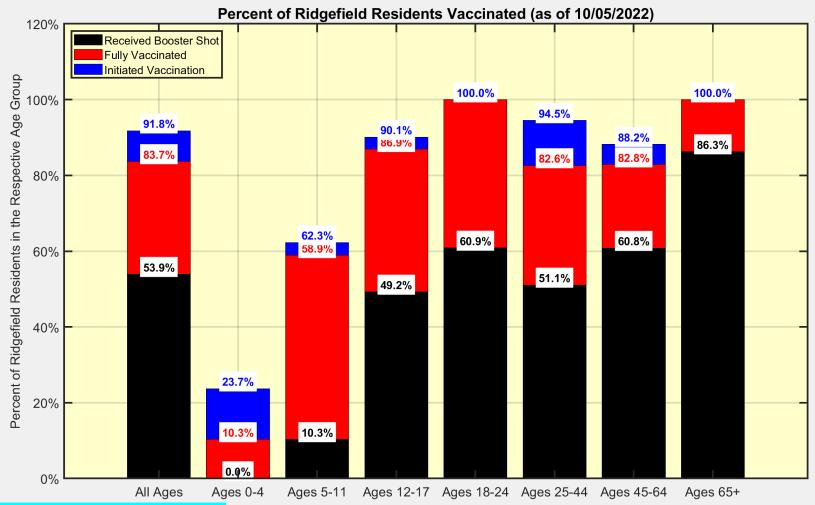
Child Vaccination Rates for Towns in Fairfield County







Latest Vaccination Rates for Ridgefield Residents



Data Source: https://data.ct.gov

