# **Ridgefield COVID Summary**

#### **Ridgefield COVID-19 Task Force**



#### **Data downloaded from**

https://data.ct.gov/browse?category=Health+and+Human+Services https://covid.cdc.gov/covid-data-tracker/#vaccinations

Thursday, October 06, 2022

### **Ridgefield Summary**

Ridgefield	Wednesday 10/05/2022	Tuesday 10/04/2022
Number of New Cases Reported	2	1
New Case Rate (per 100,000 Residents)	8.0	10.3
New Test Rate (per 100,000 Residents)	77.8	81.8
Test Positivity	10.3%	12.6%
Fairfield County	Wednesday 10/05/2022	Tuesday 10/04/2022
Fairfield County Number of New Cases Reported	Wednesday 10/05/2022 109	Tuesday 10/04/2022 120
•	,	,
Number of New Cases Reported	109	120
Number of New Cases Reported New Case Rate (per 100,000 Residents)	109 13.5	120 14.4

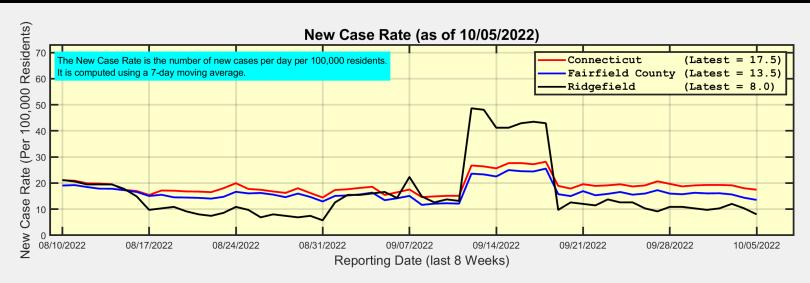
Data Source: https://data.ct.gov. This report reflects data reported to the State through Wednesday 10/05/2022.

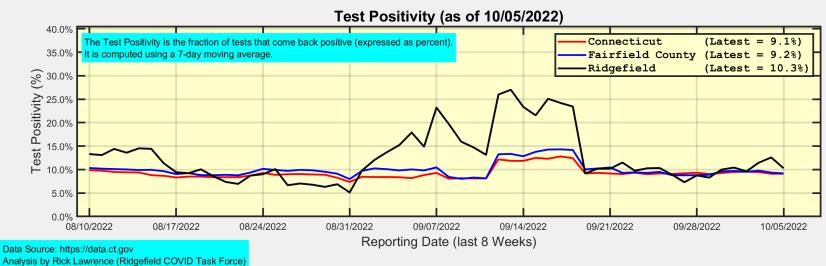
The New Case Rate, New Test Rate, and Test Positivity are computed using 7-day moving averages.

These data do not include Covid-19 tests administered at home and hence under-estimate the actual number of cases.



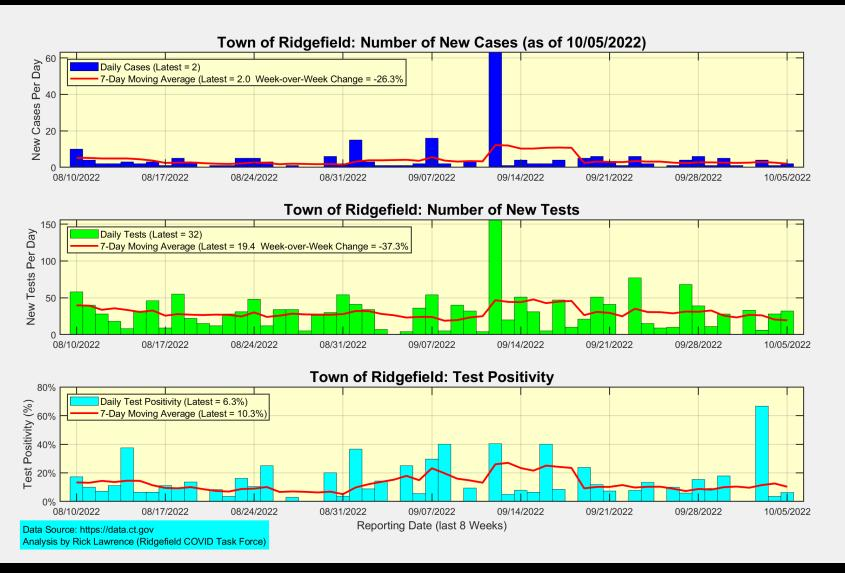
## New Case Rates and Test Positivity for Connecticut, Fairfield County, and Ridgefield





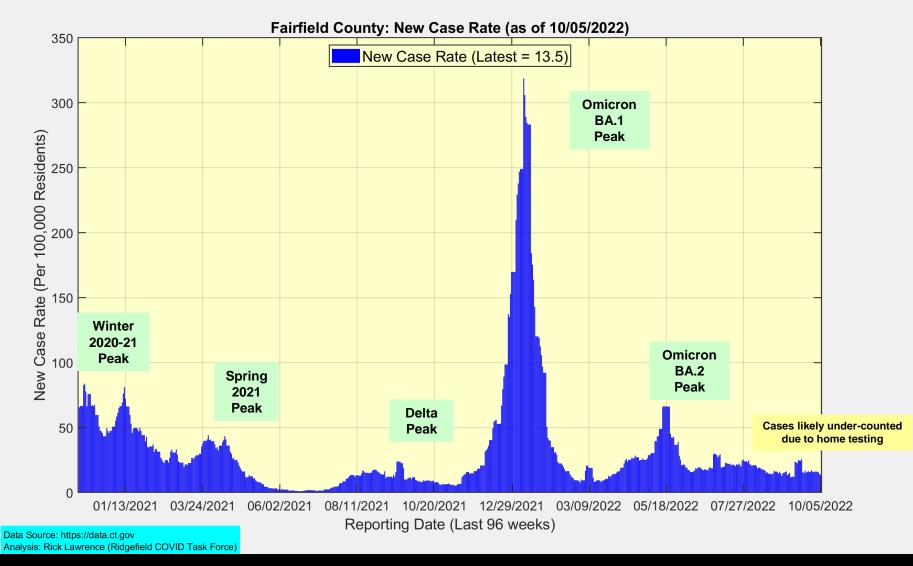


### New Cases, New Tests, and Test Positivity for Ridgefield



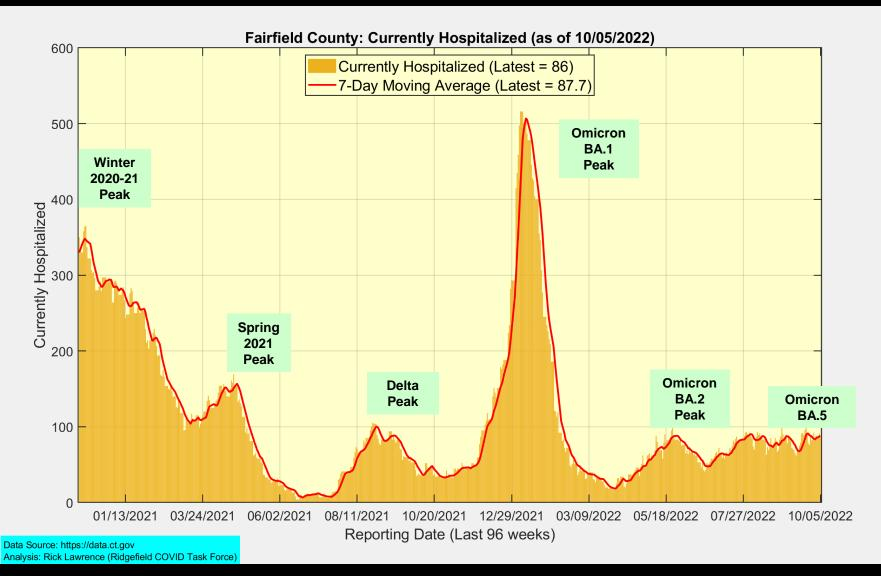


# **Fairfield County: New Case Rate**

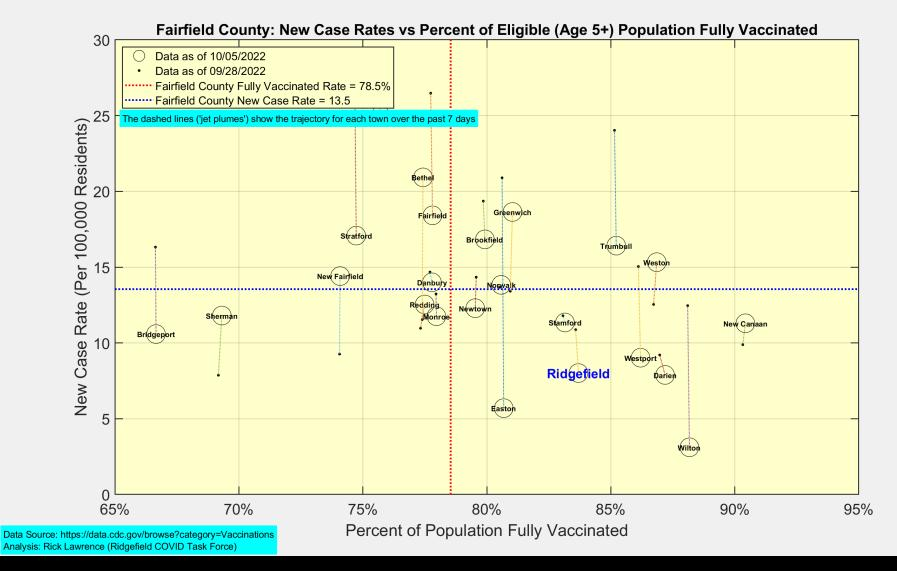




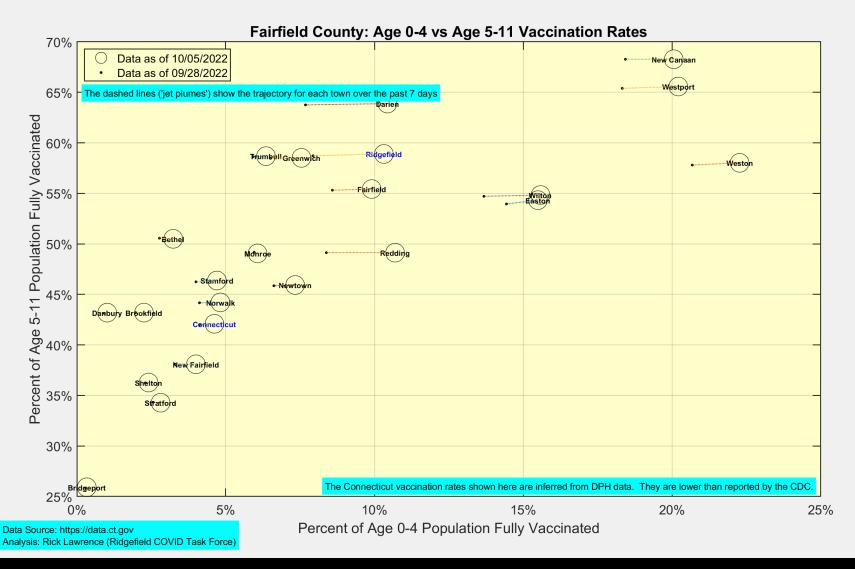
# **Fairfield County: Currently Hospitalized**



# **New Case Rates vs Vaccination Rates for Towns in Fairfield County**

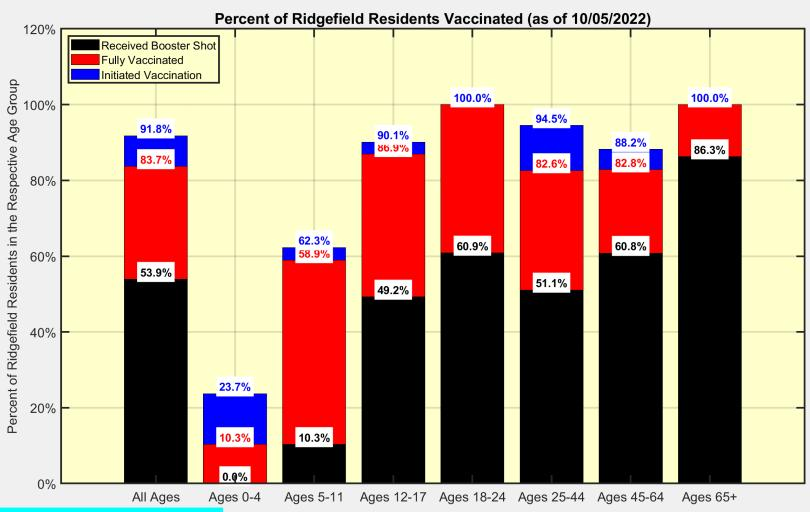


# **Child Vaccination Rates for Towns in Fairfield County**





# **Latest Vaccination Rates for Ridgefield Residents**



Data Source: https://data.ct.gov Analysis: Rick Lawrence (Ridgefield COVID Task Force)

