## **Ridgefield COVID Summary**

#### **Ridgefield COVID-19 Task Force**



#### **Data downloaded from**

https://data.ct.gov/browse?category=Health+and+Human+Services https://covid.cdc.gov/covid-data-tracker/#vaccinations

Wednesday, October 05, 2022

#### **Ridgefield Summary**

Ridgefield	Tuesday 10/04/2022	Monday 10/03/2022
Number of New Cases Reported	1	4
New Case Rate (per 100,000 Residents)	10.3	12.0
New Test Rate (per 100,000 Residents)	81.8	104.7
Test Positivity	12.6%	11.5%
Fairfield County	Tuesday 10/04/2022	Monday 10/03/2022
Fairfield County  Number of New Cases Reported	Tuesday 10/04/2022 120	<b>Monday 10/03/2022</b> 165
•	, , ,	<u> </u>
Number of New Cases Reported	120	165
Number of New Cases Reported New Case Rate (per 100,000 Residents)	120 14.4	165 15.6

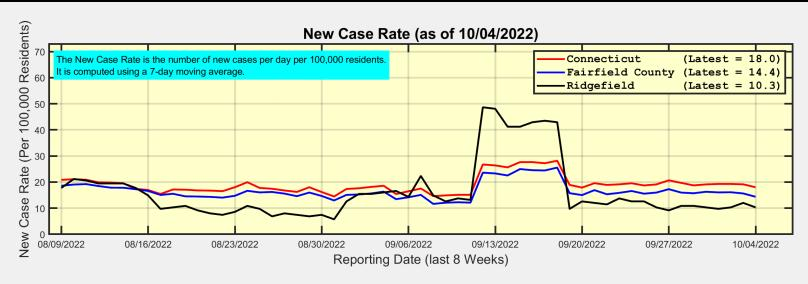
Data Source: https://data.ct.gov. This report reflects data reported to the State through Tuesday 10/04/2022.

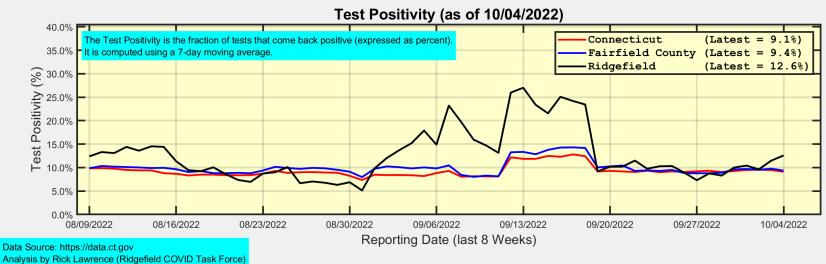
The New Case Rate, New Test Rate, and Test Positivity are computed using 7-day moving averages.

These data do not include Covid-19 tests administered at home and hence under-estimate the actual number of cases.



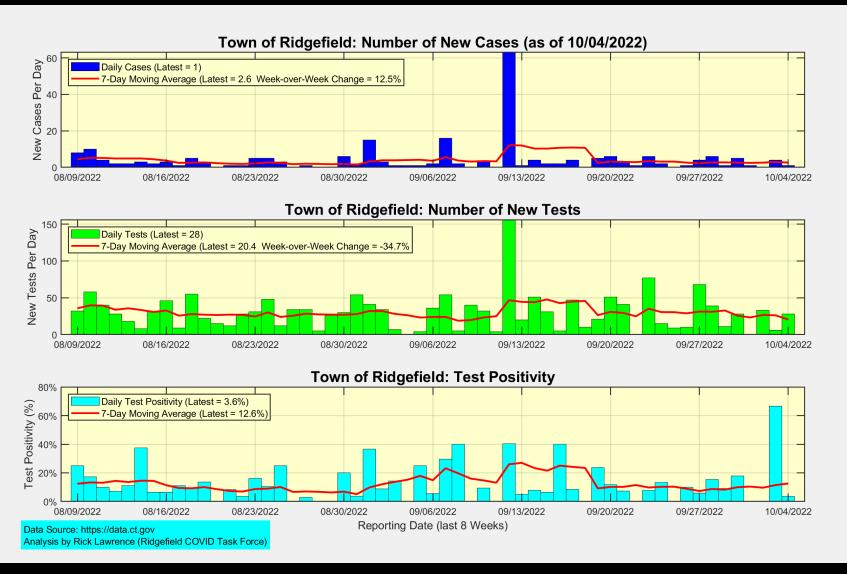
#### New Case Rates and Test Positivity for Connecticut, Fairfield County, and Ridgefield





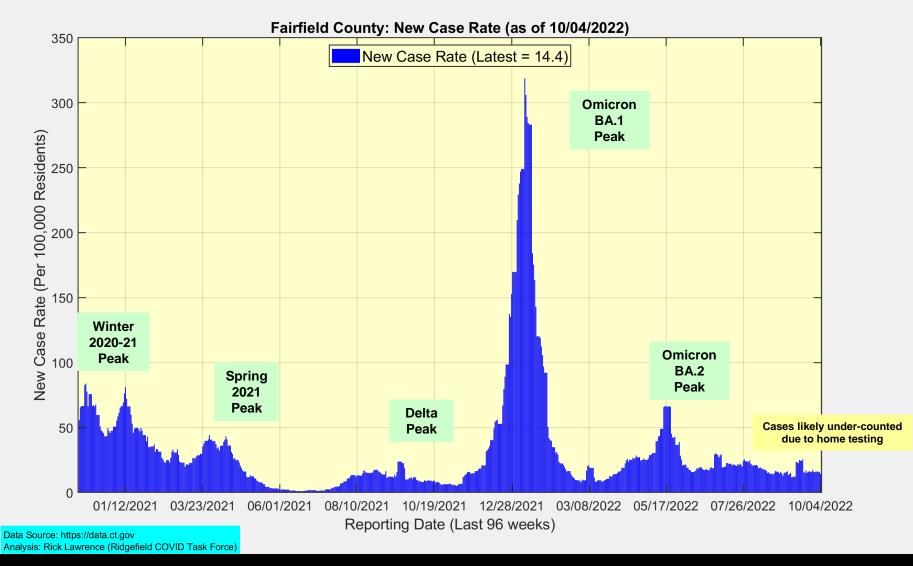


#### New Cases, New Tests, and Test Positivity for Ridgefield

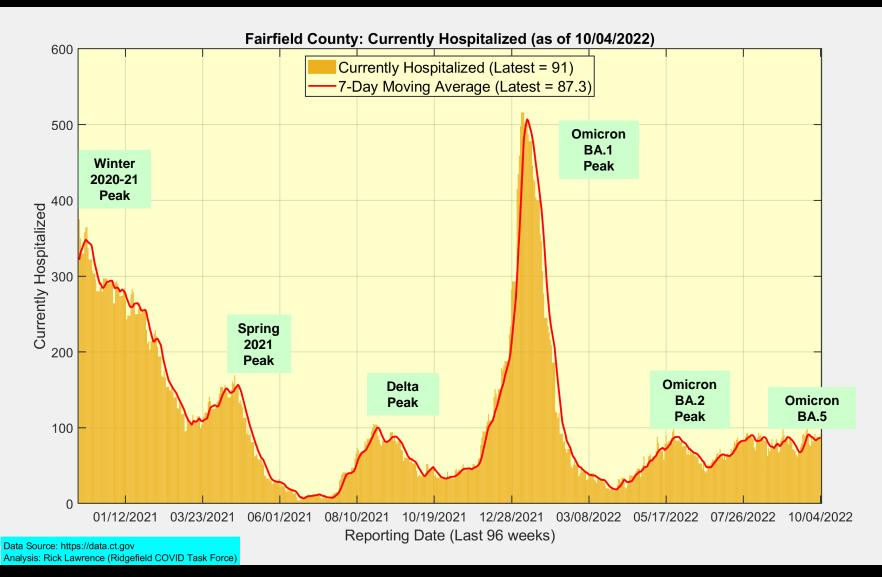




# **Fairfield County: New Case Rate**

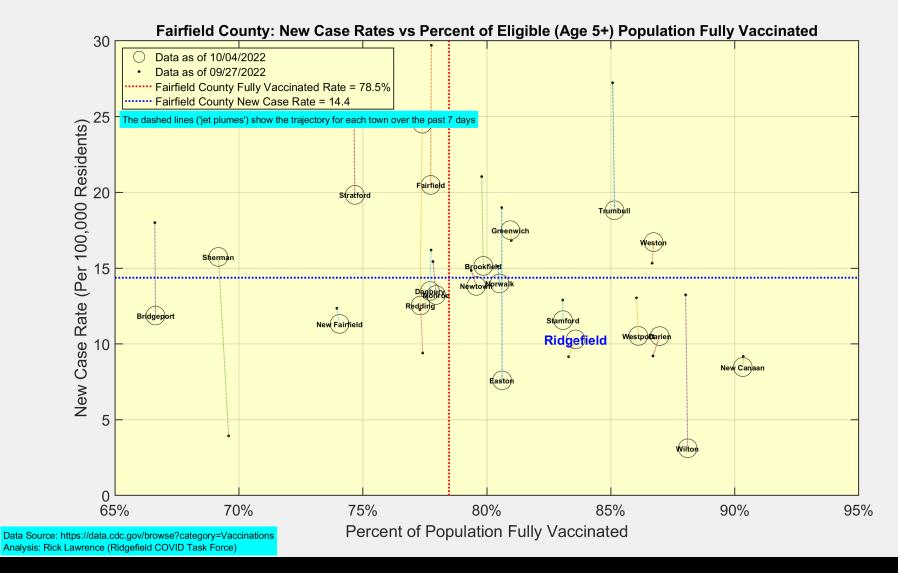


# **Fairfield County: Currently Hospitalized**

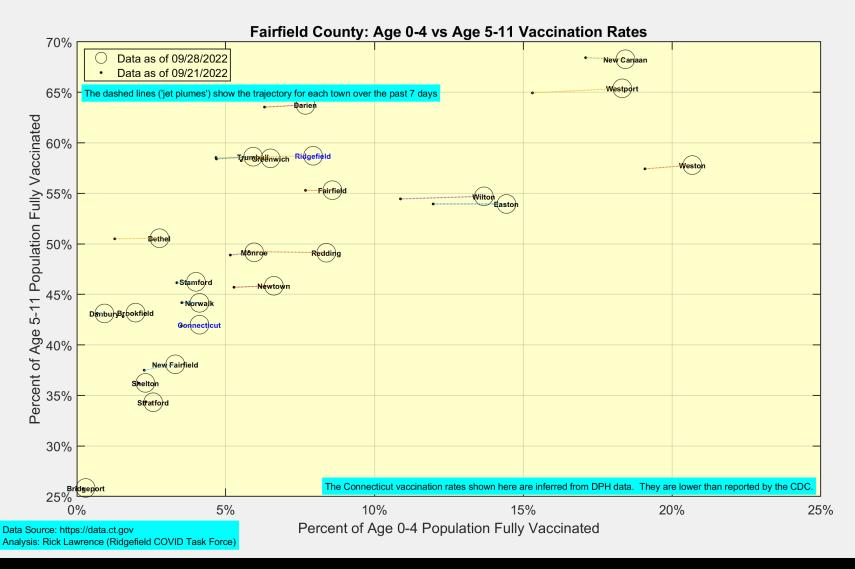




## **New Case Rates vs Vaccination Rates for Towns in Fairfield County**

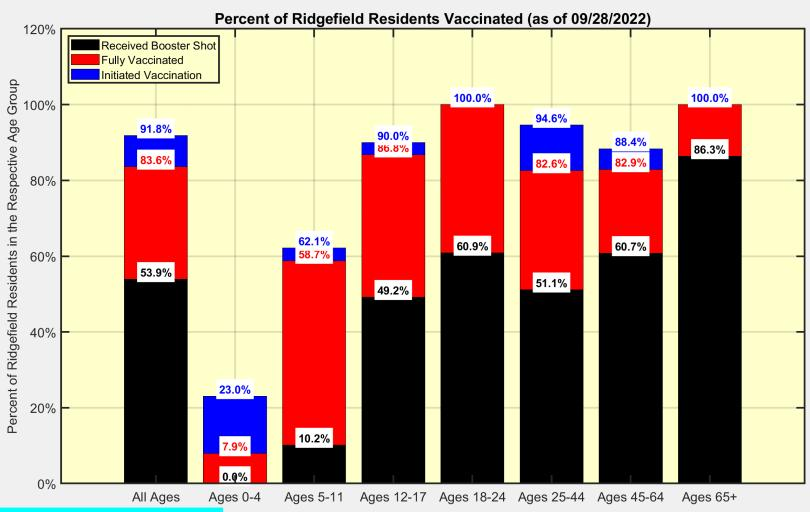


## **Child Vaccination Rates for Towns in Fairfield County**





# **Latest Vaccination Rates for Ridgefield Residents**



Data Source: https://data.ct.gov Analysis: Rick Lawrence (Ridgefield COVID Task Force)

