Ridgefield COVID Summary

Ridgefield COVID-19 Task Force



Data downloaded from

https://data.ct.gov/browse?category=Health+and+Human+Services https://covid.cdc.gov/covid-data-tracker/#vaccinations

Friday, October 21, 2022

Ridgefield Summary

Ridgefield	Thursday 10/20/2022	Wednesday 10/19/2022
Number of New Cases Reported	3	3
New Case Rate (per 100,000 Residents)	16.6	15.5
New Test Rate (per 100,000 Residents)	95.0	86.4
Test Positivity	17.5%	17.9%
Fairfield County	Thursday 10/20/2022	Wednesday 10/19/2022
Fairfield County Number of New Cases Reported	Thursday 10/20/2022 132	Wednesday 10/19/2022 120
-	,	,
Number of New Cases Reported	132	120
Number of New Cases Reported New Case Rate (per 100,000 Residents)	132 11.7	120 11.7

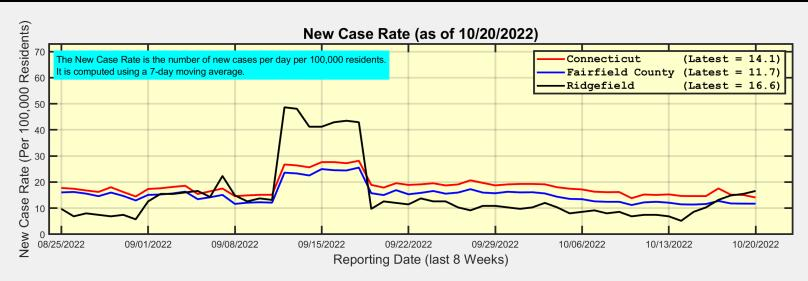
Data Source: https://data.ct.gov. This report reflects data reported to the State through Thursday 10/20/2022.

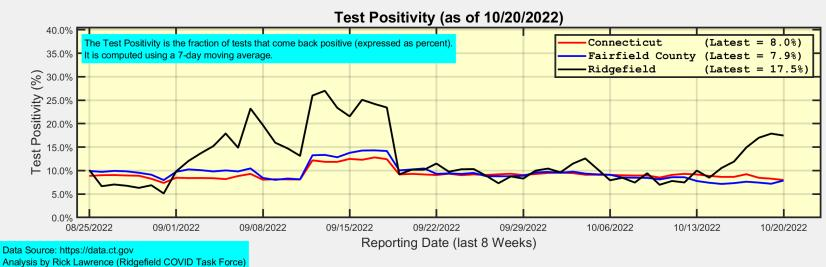
The New Case Rate, New Test Rate, and Test Positivity are computed using 7-day moving averages.

These data do not include Covid-19 tests administered at home and hence under-estimate the actual number of cases.

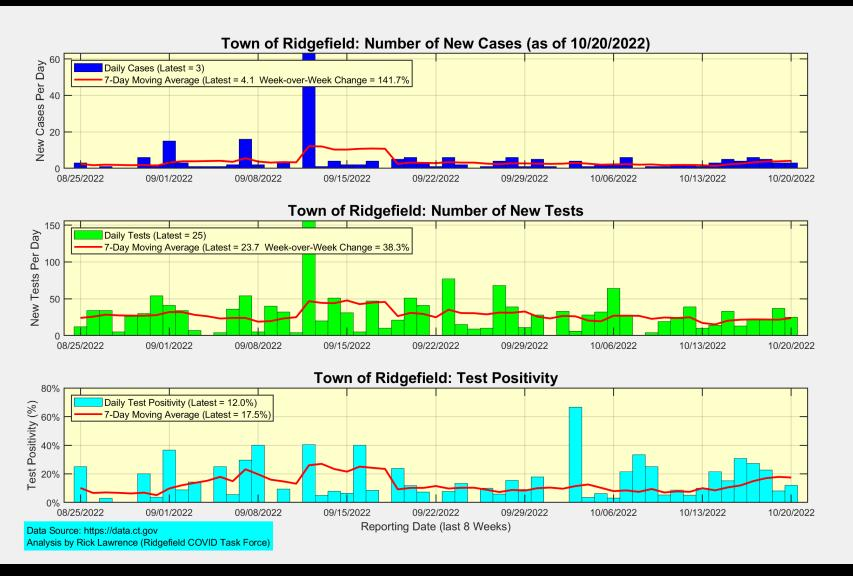


New Case Rates and Test Positivity for Connecticut, Fairfield County, and Ridgefield

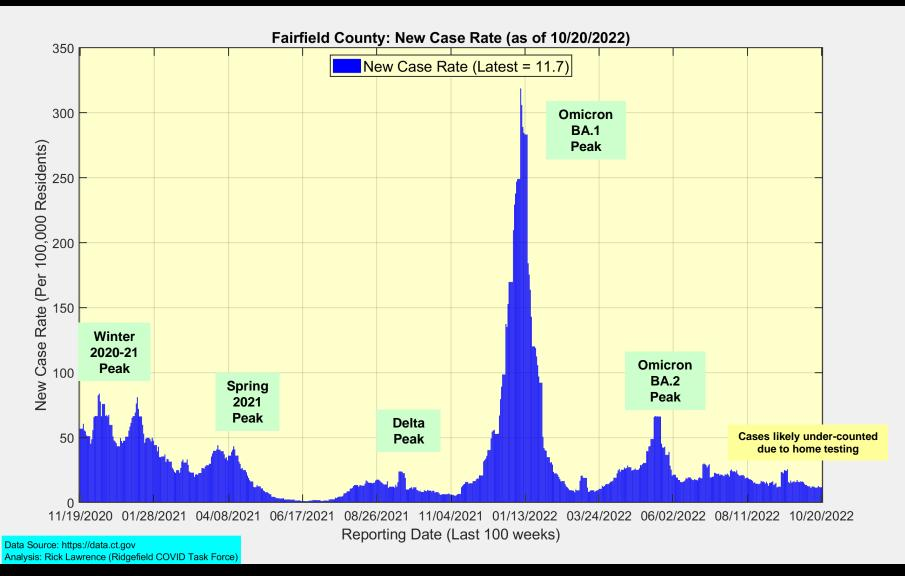




New Cases, New Tests, and Test Positivity for Ridgefield

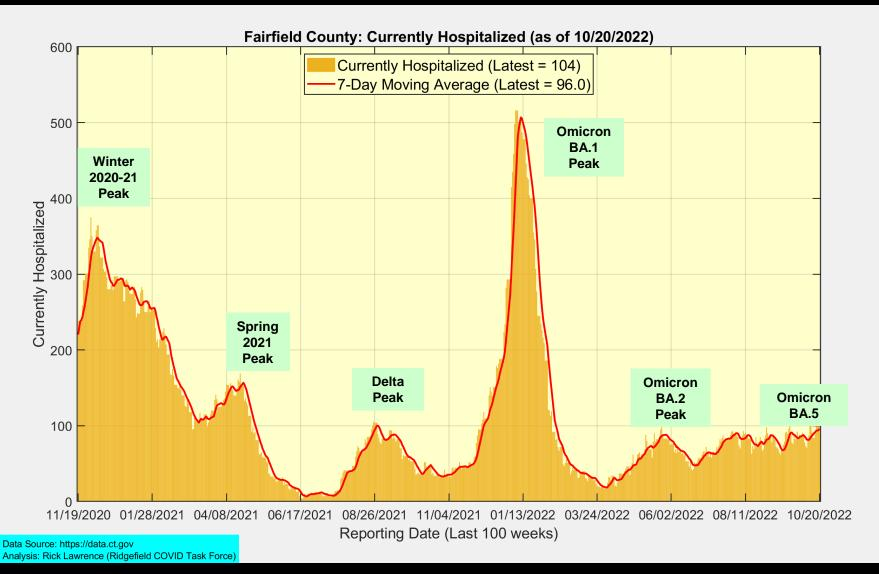


Fairfield County: New Case Rate



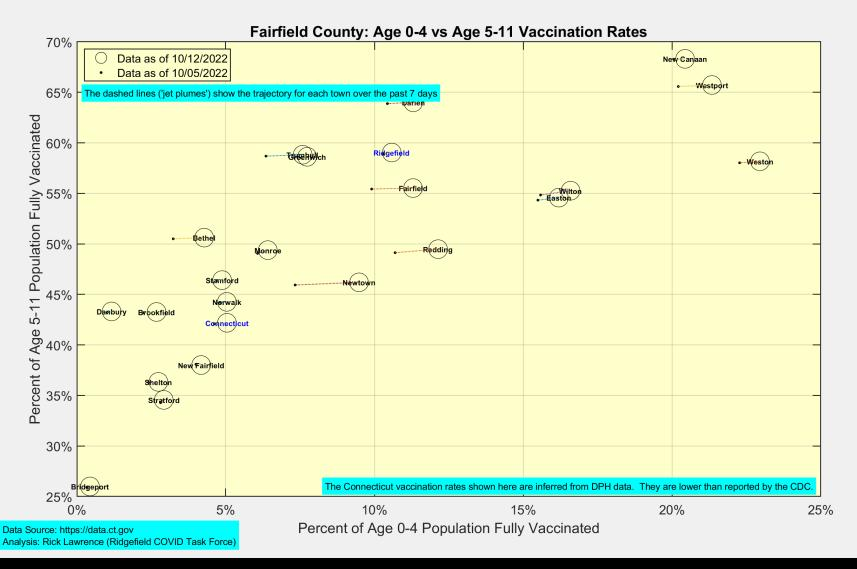


Fairfield County: Currently Hospitalized



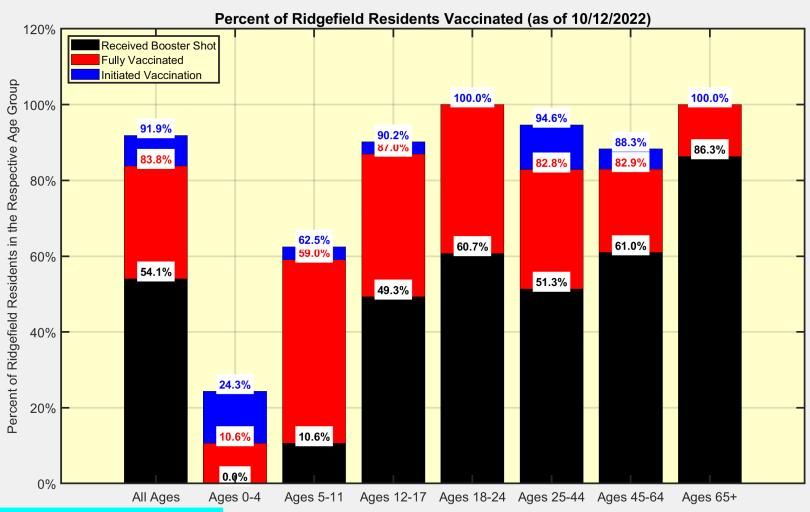


Child Vaccination Rates for Towns in Fairfield County





Latest Vaccination Rates for Ridgefield Residents



Data Source: https://data.ct.gov Analysis: Rick Lawrence (Ridgefield COVID Task Force)

