Ridgefield COVID Summary

Ridgefield COVID-19 Task Force



Data downloaded from

https://data.ct.gov/browse?category=Health+and+Human+Services https://covid.cdc.gov/covid-data-tracker/#vaccinations

Wednesday, October 19, 2022

Ridgefield Summary

Ridgefield	Tuesday 10/18/2022	Monday 10/17/2022
Number of New Cases Reported	5	6
New Case Rate (per 100,000 Residents)	14.9	13.2
New Test Rate (per 100,000 Residents)	87.6	88.1
Test Positivity	17.0%	14.9%
Fairfield County	Tuesday 10/18/2022	Monday 10/17/2022
Fairfield County Number of New Cases Reported	Tuesday 10/18/2022 124	Monday 10/17/2022 160
	,	, , ,
Number of New Cases Reported	124	160
Number of New Cases Reported New Case Rate (per 100,000 Residents)	124 11.8	160 12.8

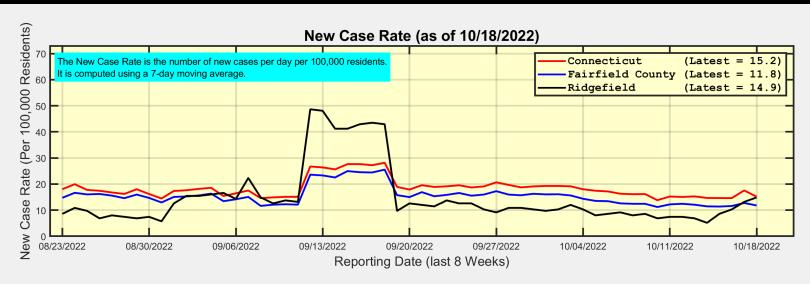
Data Source: https://data.ct.gov. This report reflects data reported to the State through Tuesday 10/18/2022.

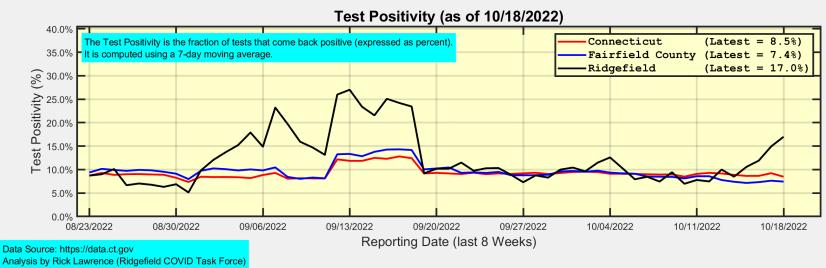
The New Case Rate, New Test Rate, and Test Positivity are computed using 7-day moving averages.

These data do not include Covid-19 tests administered at home and hence under-estimate the actual number of cases.



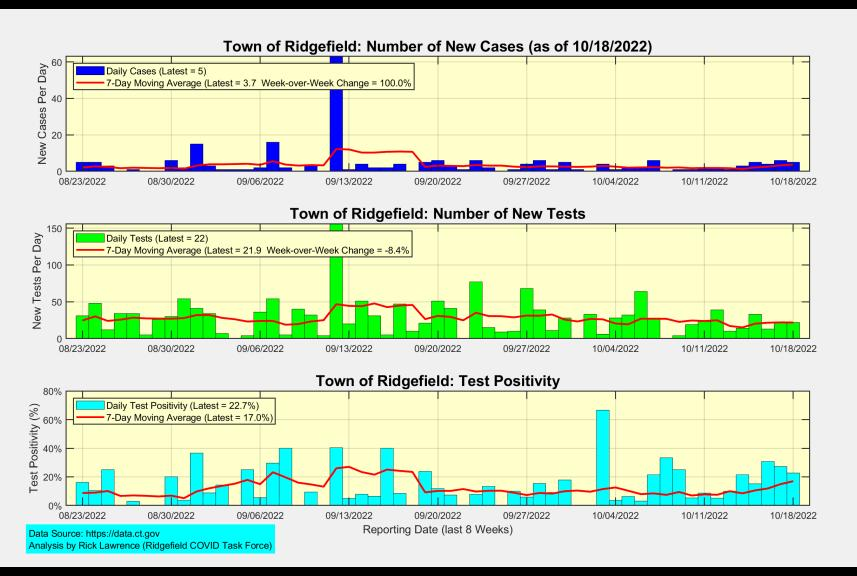
New Case Rates and Test Positivity for Connecticut, Fairfield County, and Ridgefield



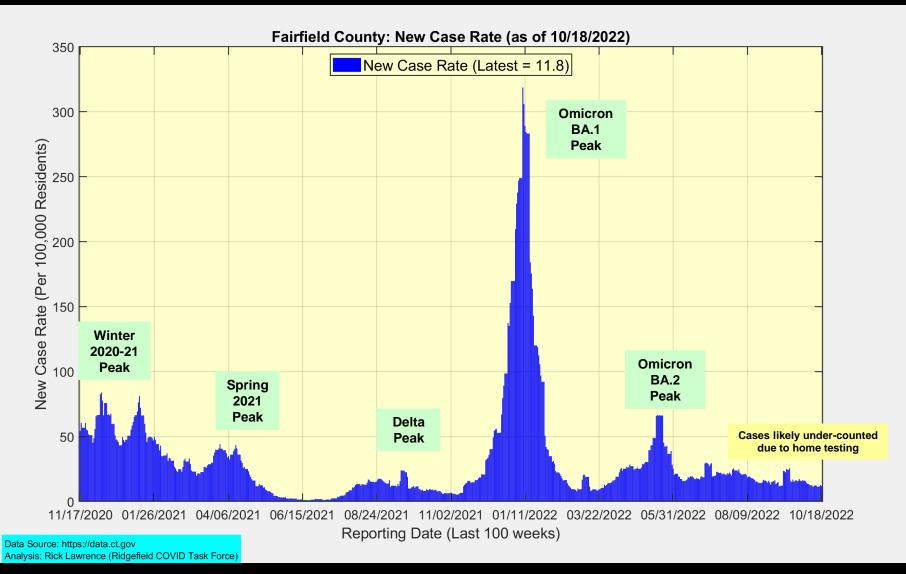




New Cases, New Tests, and Test Positivity for Ridgefield

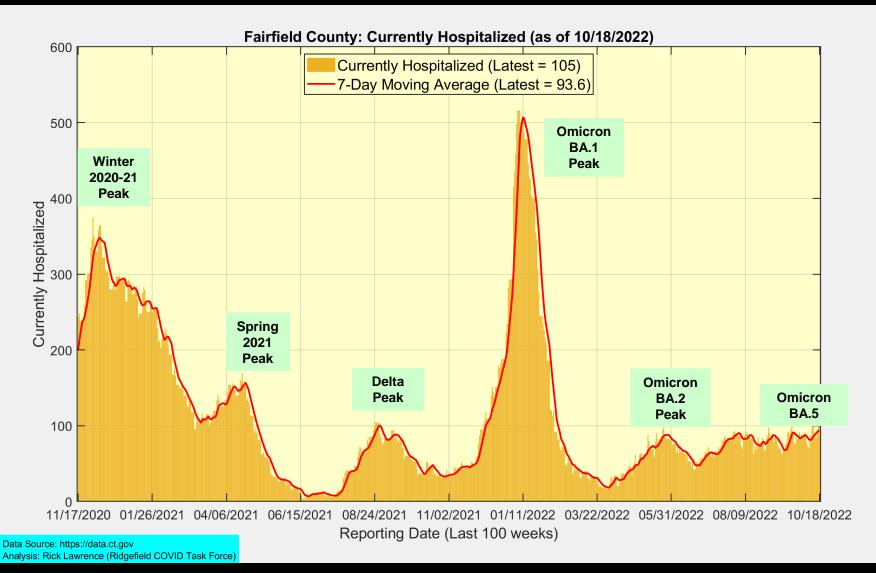


Fairfield County: New Case Rate



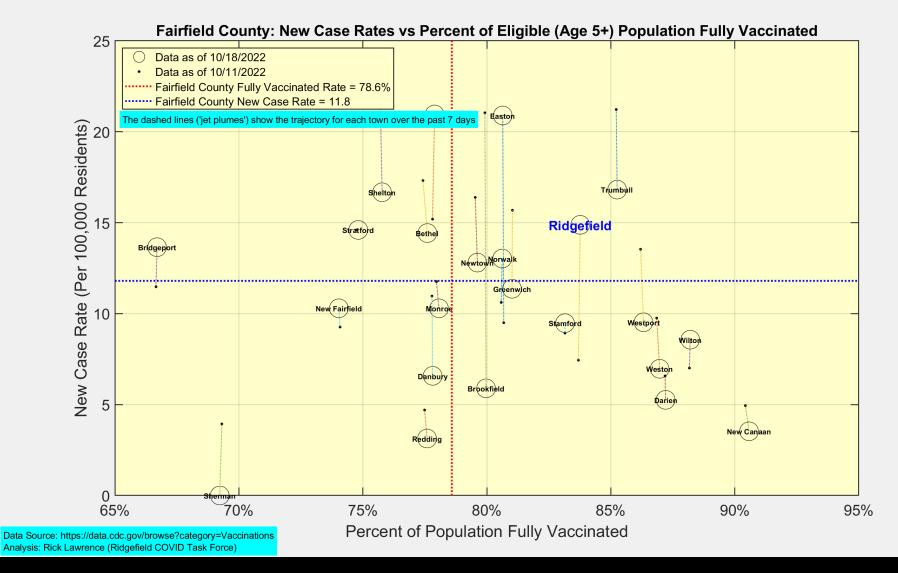


Fairfield County: Currently Hospitalized

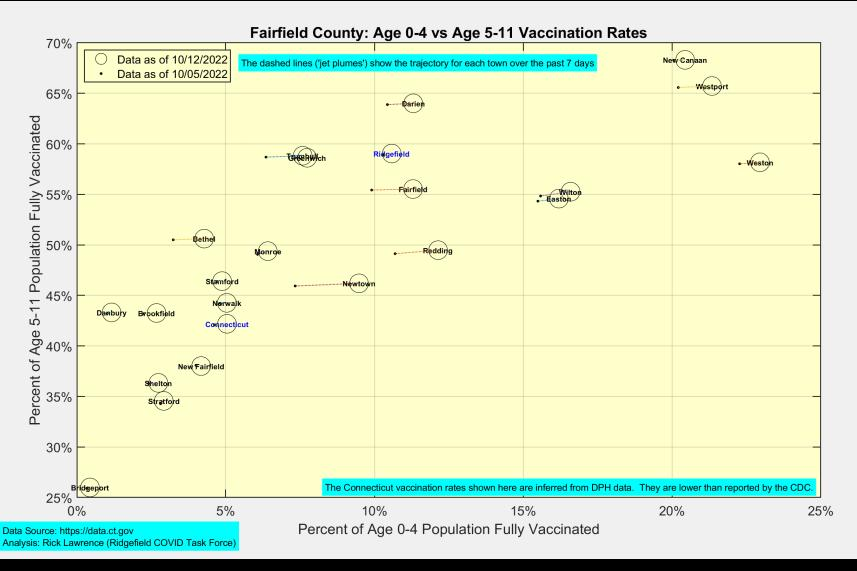




New Case Rates vs Vaccination Rates for Towns in Fairfield County

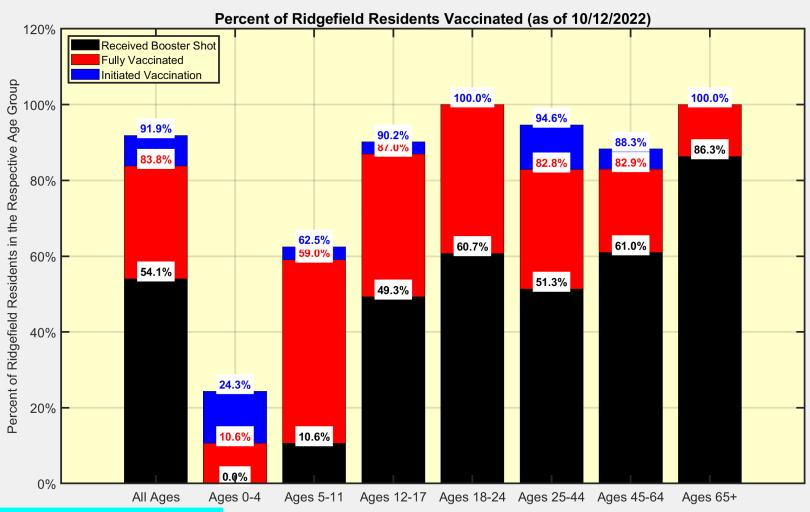


Child Vaccination Rates for Towns in Fairfield County





Latest Vaccination Rates for Ridgefield Residents



Data Source: https://data.ct.gov Analysis: Rick Lawrence (Ridgefield COVID Task Force)

