#### **Ridgefield COVID Summary**

#### **Ridgefield COVID-19 Task Force**



Data downloaded from https://data.ct.gov/browse?category=Health+and+Human+Services https://covid.cdc.gov/covid-data-tracker/#vaccinations

Tuesday, October 18, 2022

# **Ridgefield Summary**

| Ridgefield   | Monday 10/17/2022        | Sunday 10/16/2022       |
|--|--------------------------|-------------------------|
| Number of New Cases Reported   | 6                        | 4                       |
| New Case Rate (per 100,000 Residents)  | 13.2                     | 10.3                    |
| New Test Rate (per 100,000 Residents)  | 88.1                     | 86.4                    |
| Test Positivity  | 14.9%                    | 11.9%                   |
|  |                          |                         |
|  |                          |                         |
| Fairfield County   | Monday 10/17/2022        | Sunday 10/16/2022       |
| Fairfield County Number of New Cases Reported  | Monday 10/17/2022<br>160 | Sunday 10/16/2022<br>77 |
|  |                          |                         |
| Number of New Cases Reported   | 160                      | 77                      |
| Number of New Cases Reported<br>New Case Rate (per 100,000 Residents)  | 160<br>12.8              | 77<br>11.6              |
| Number of New Cases Reported<br>New Case Rate (per 100,000 Residents)<br>New Test Rate (per 100,000 Residents) | 160<br>12.8<br>167.2     | 77<br>11.6<br>158.2     |

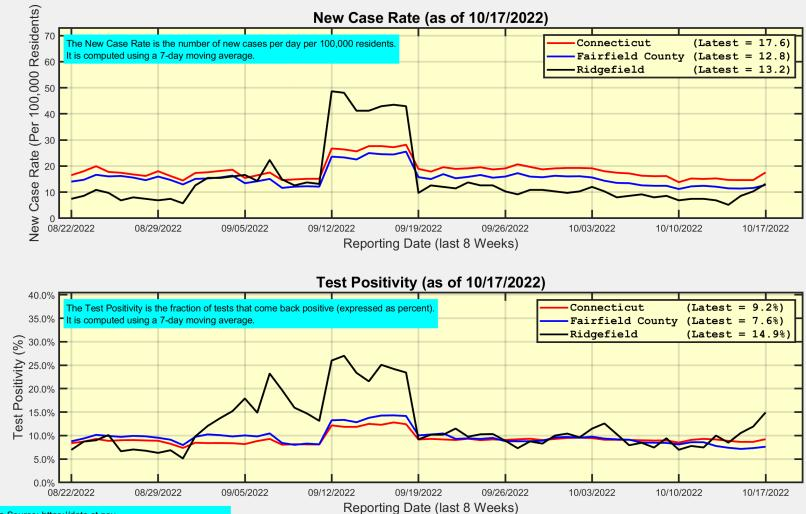
Data Source: https://data.ct.gov. This report reflects data reported to the State through Monday 10/17/2022.

The New Case Rate, New Test Rate, and Test Positivity are computed using 7-day moving averages.

These data do not include Covid-19 tests administered at home and hence under-estimate the actual number of cases.



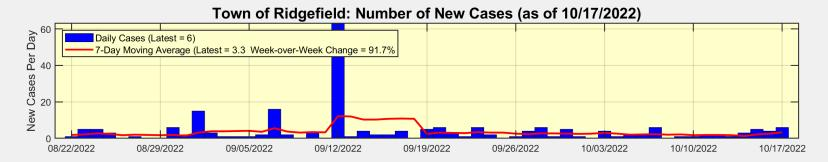
#### New Case Rates and Test Positivity for Connecticut, Fairfield County, and Ridgefield

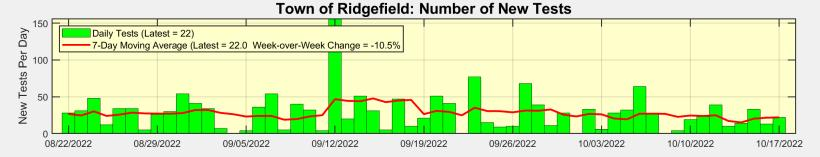


Data Source: https://data.ct.gov Analysis by Rick Lawrence (Ridgefield COVID Task Force)

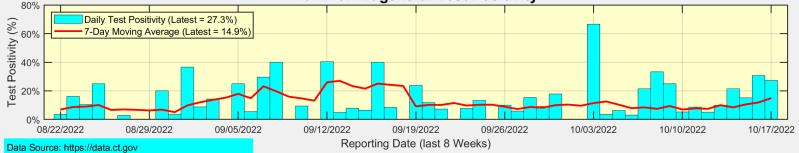


#### New Cases, New Tests, and Test Positivity for Ridgefield





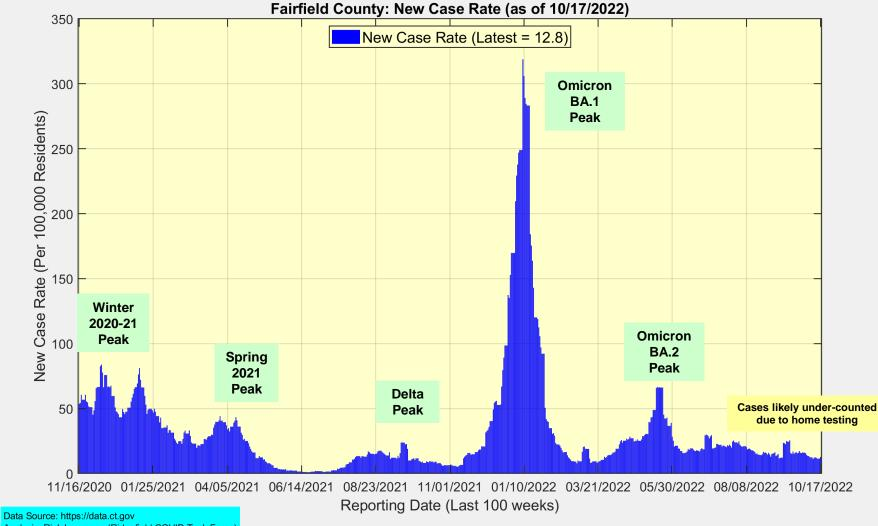
#### Town of Ridgefield: Test Positivity



Analysis by Rick Lawrence (Ridgefield COVID Task Force)



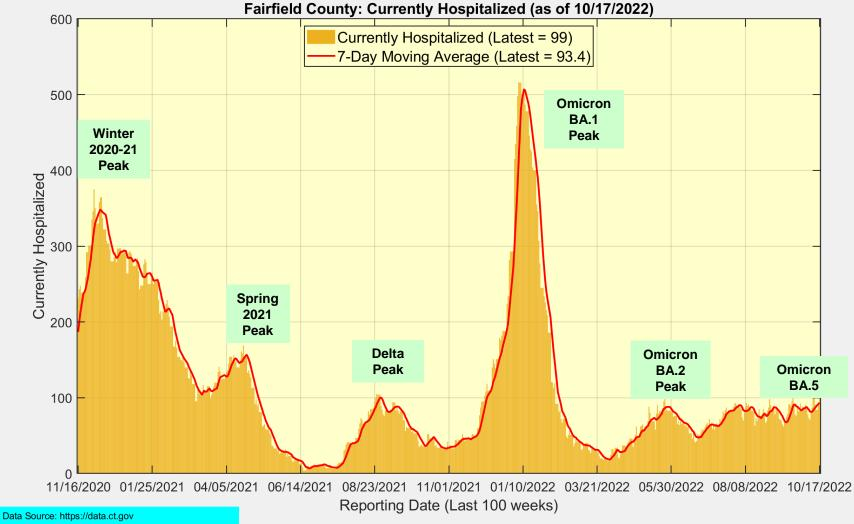
## Fairfield County: New Case Rate



Analysis: Rick Lawrence (Ridgefield COVID Task Force)



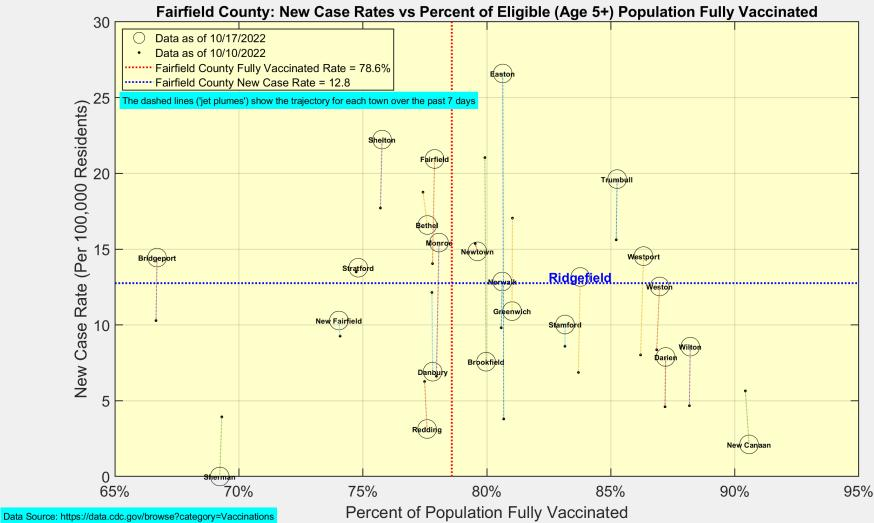
# **Fairfield County: Currently Hospitalized**



Analysis: Rick Lawrence (Ridgefield COVID Task Force)

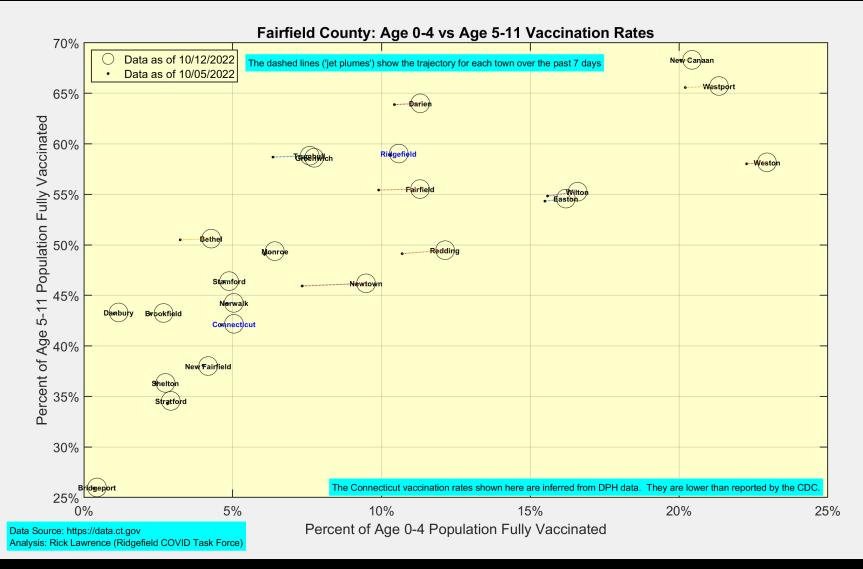


## New Case Rates vs Vaccination Rates for Towns in Fairfield County



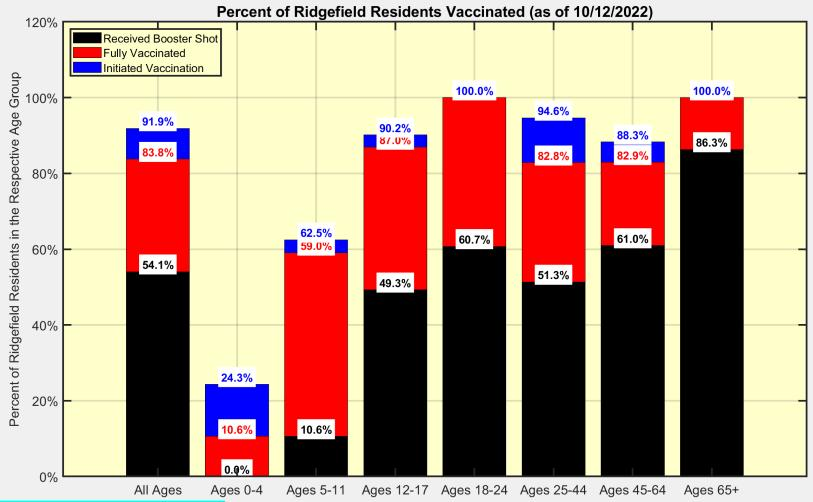


### **Child Vaccination Rates for Towns in Fairfield County**





### Latest Vaccination Rates for Ridgefield Residents



Data Source: https://data.ct.gov

Analysis: Rick Lawrence (Ridgefield COVID Task Force)

