Ridgefield COVID Summary

Ridgefield COVID-19 Task Force



Data downloaded from https://data.ct.gov/browse?category=Health+and+Human+Services https://covid.cdc.gov/covid-data-tracker/#vaccinations

Monday, October 17, 2022

Ridgefield Summary

| Ridgefield | Sunday 10/16/2022 | Saturday 10/15/2022 |
|--|--------------------------------|---------------------------|
| Number of New Cases Reported | 4 | 5 |
| New Case Rate (per 100,000 Residents) | 10.3 | 8.6 |
| New Test Rate (per 100,000 Residents) | 86.4 | 81.3 |
| Test Positivity | 11.9% | 10.6% |
| | | |
| | | |
| Fairfield County | Sunday 10/16/2022 | Saturday 10/15/2022 |
| Fairfield County Number of New Cases Reported | Sunday 10/16/2022 77 | Saturday 10/15/2022 76 |
| | | |
| Number of New Cases Reported | 77 | 76 |
| Number of New Cases Reported New Case Rate (per 100,000 Residents) | 77 11.6 | 76 11.4 |
| Number of New Cases Reported New Case Rate (per 100,000 Residents) New Test Rate (per 100,000 Residents) | 77 11.6 158.2 | 76 11.4 159.2 |

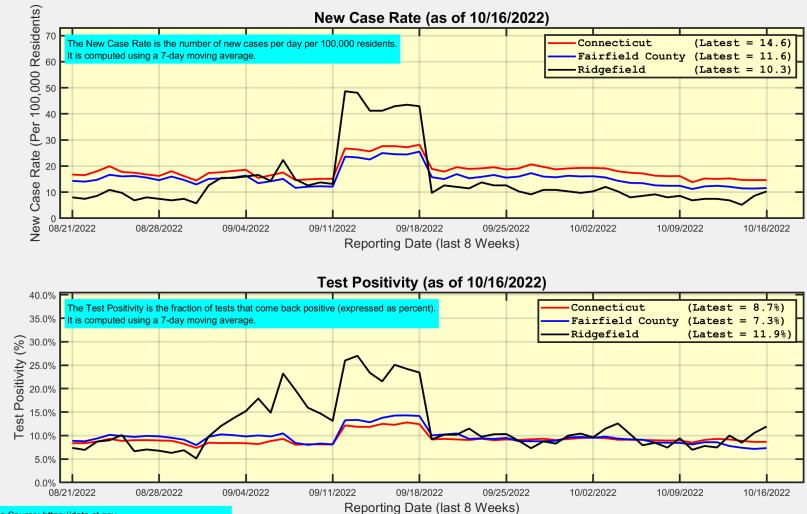
Data Source: https://data.ct.gov. This report reflects data reported to the State through Sunday 10/16/2022.

The New Case Rate, New Test Rate, and Test Positivity are computed using 7-day moving averages.

These data do not include Covid-19 tests administered at home and hence under-estimate the actual number of cases.



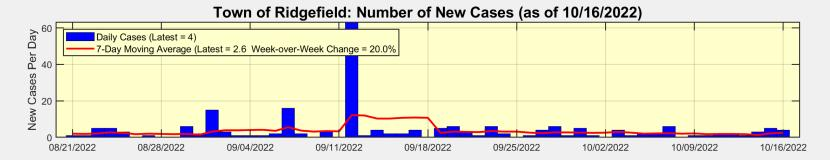
New Case Rates and Test Positivity for Connecticut, Fairfield County, and Ridgefield

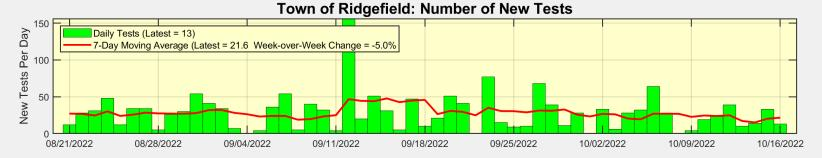


Data Source: https://data.ct.gov Analysis by Rick Lawrence (Ridgefield COVID Task Force)



New Cases, New Tests, and Test Positivity for Ridgefield

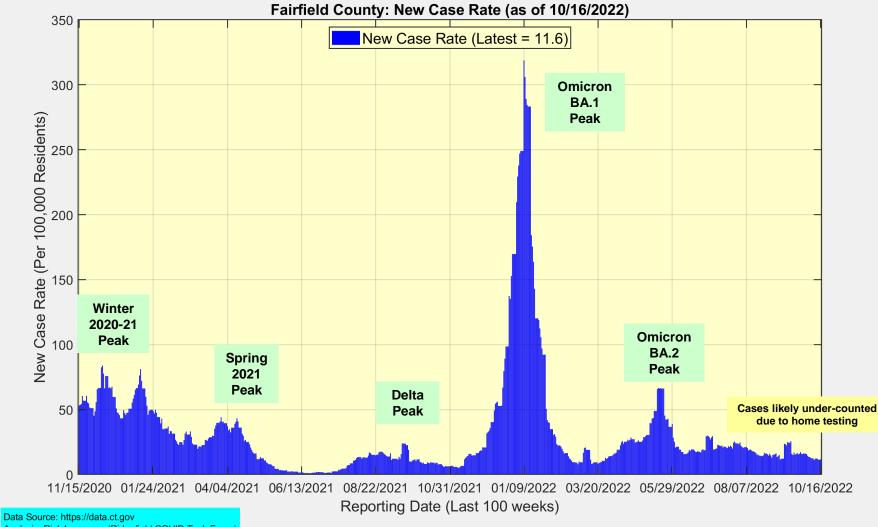




Town of Ridgefield: Test Positivity 80% Daily Test Positivity (Latest = 30.8%) Test Positivity (%) 7-Day Moving Average (Latest = 11.9%) 60% 40% 20% 0% 09/25/2022 08/21/2022 08/28/2022 09/04/2022 09/11/2022 09/18/2022 10/02/2022 10/09/2022 10/16/2022 Reporting Date (last 8 Weeks) Data Source: https://data.ct.gov

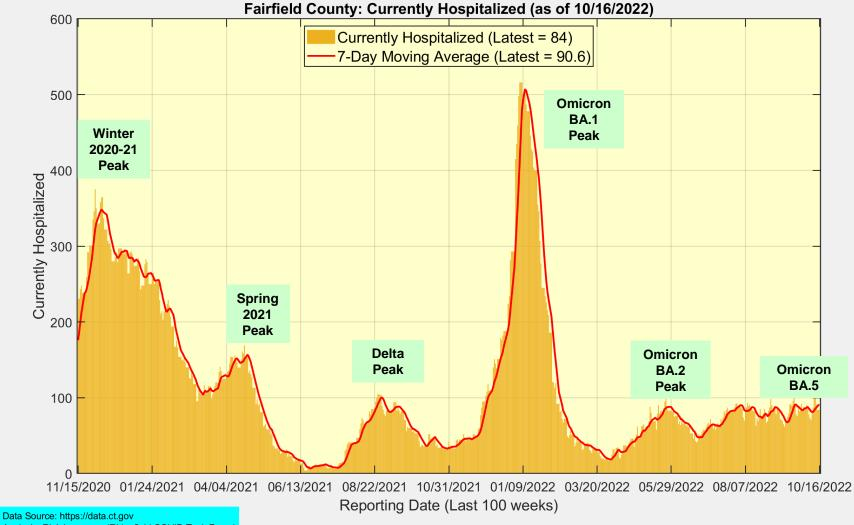


Fairfield County: New Case Rate



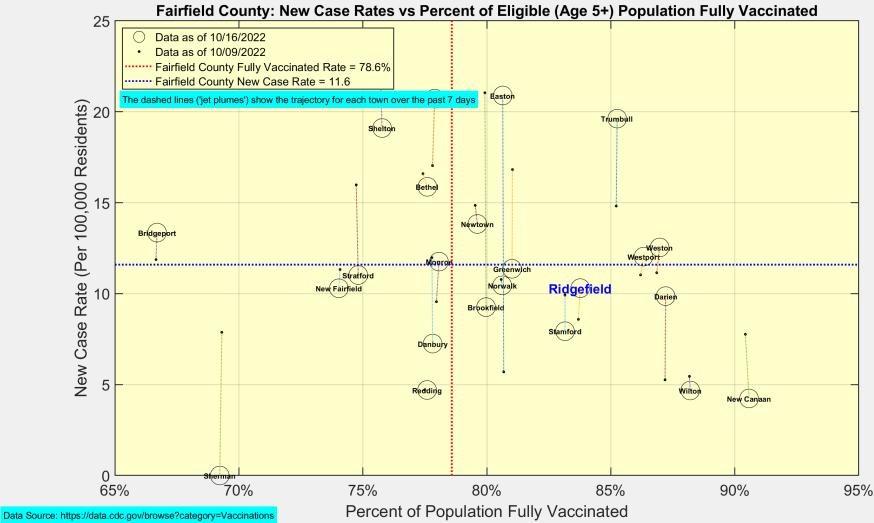


Fairfield County: Currently Hospitalized



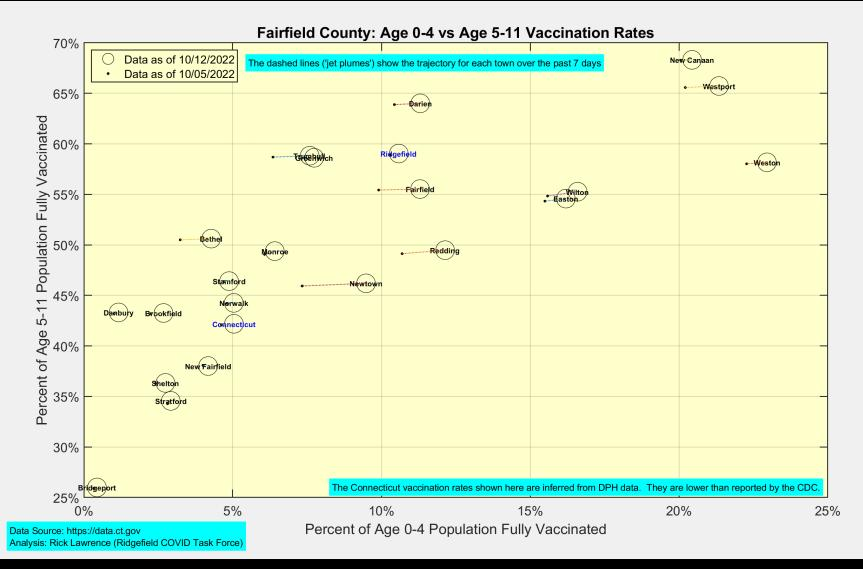


New Case Rates vs Vaccination Rates for Towns in Fairfield County



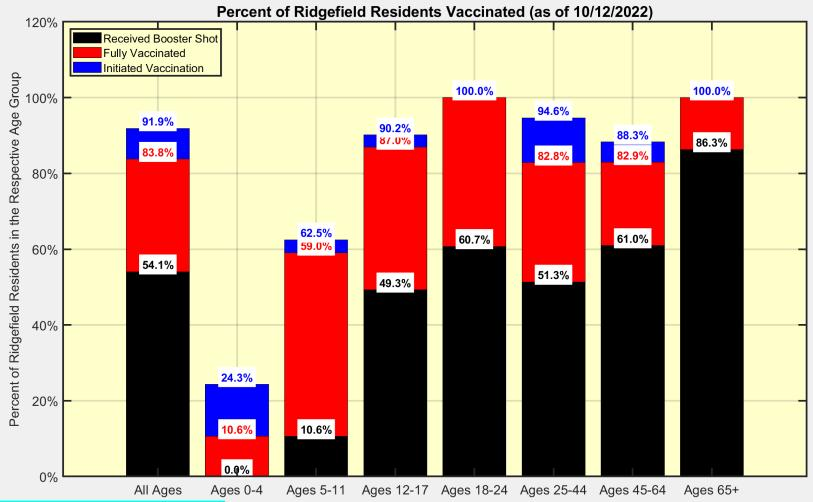


Child Vaccination Rates for Towns in Fairfield County





Latest Vaccination Rates for Ridgefield Residents



Data Source: https://data.ct.gov

