### **Ridgefield COVID Summary**

#### **Ridgefield COVID-19 Task Force**



#### **Data downloaded from**

https://data.ct.gov/browse?category=Health+and+Human+Services https://covid.cdc.gov/covid-data-tracker/#vaccinations

Friday, October 14, 2022

# **Ridgefield Summary**

Ridgefield	Thursday 10/13/2022	Wednesday 10/12/2022
Number of New Cases Reported	1	2
New Case Rate (per 100,000 Residents)	6.9	7.4
New Test Rate (per 100,000 Residents)	68.7	99.6
Test Positivity	10.0%	7.5%
Fairfield County	Thursday 10/13/2022	Wednesday 10/12/2022
Fairfield County  Number of New Cases Reported	<b>Thursday 10/13/2022</b> 134	Wednesday 10/12/2022 124
2	<u> </u>	• • •
Number of New Cases Reported	134	124
Number of New Cases Reported New Case Rate (per 100,000 Residents)	134 12.1	124 12.4

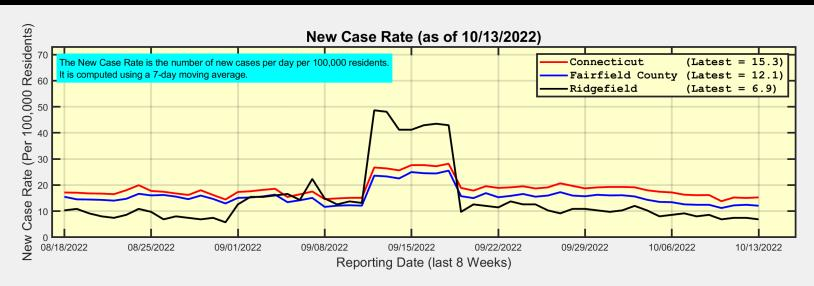
Data Source: https://data.ct.gov. This report reflects data reported to the State through Thursday 10/13/2022.

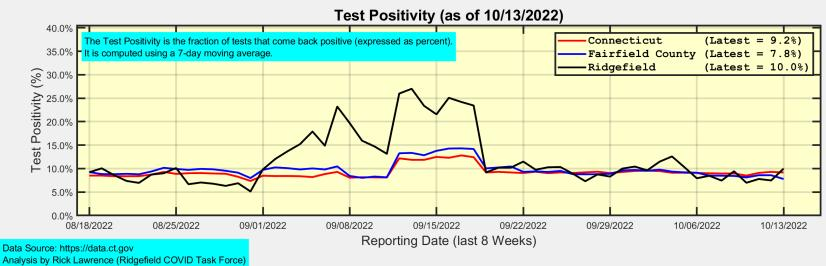
The New Case Rate, New Test Rate, and Test Positivity are computed using 7-day moving averages.

These data do not include Covid-19 tests administered at home and hence under-estimate the actual number of cases.

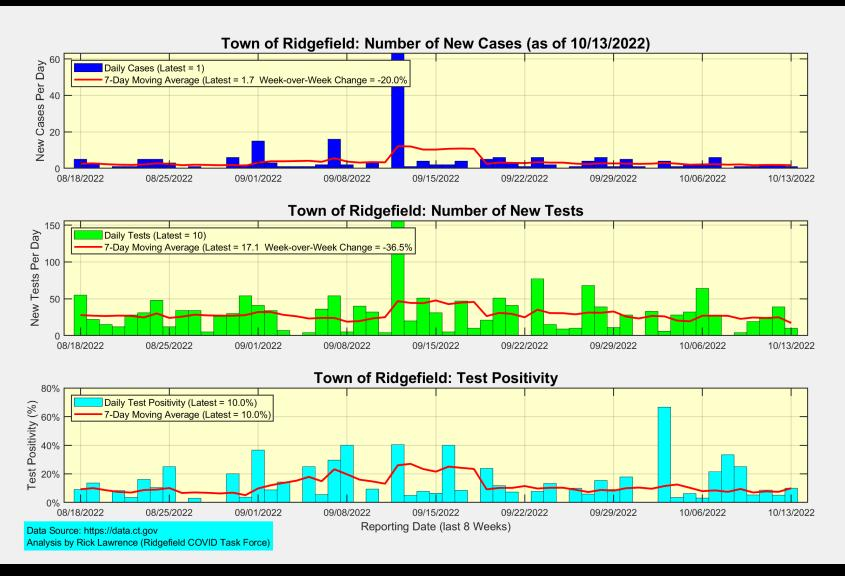


#### New Case Rates and Test Positivity for Connecticut, Fairfield County, and Ridgefield

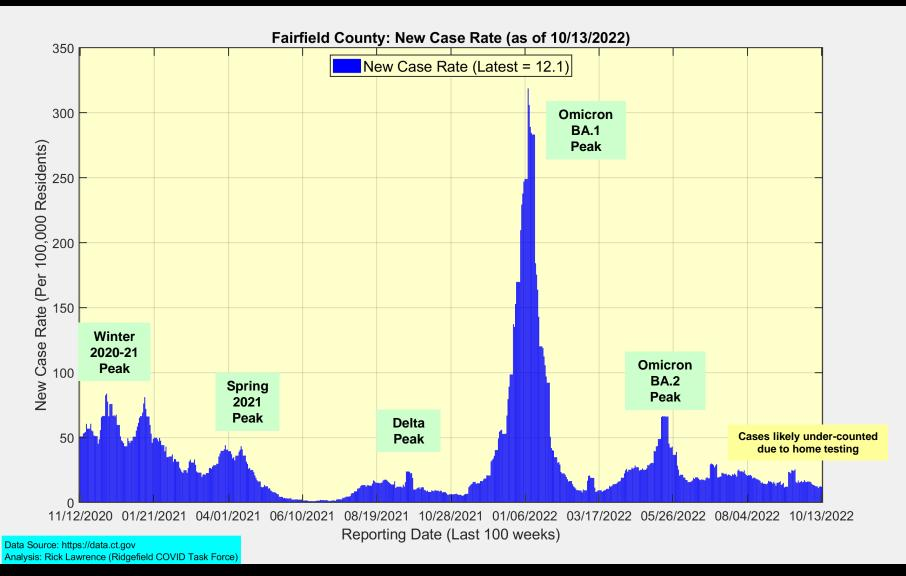




#### New Cases, New Tests, and Test Positivity for Ridgefield

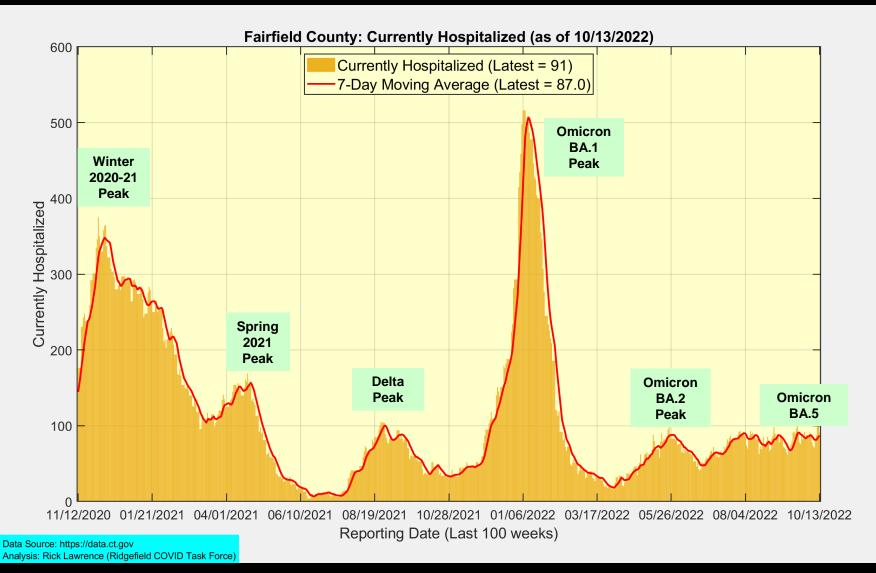


# **Fairfield County: New Case Rate**



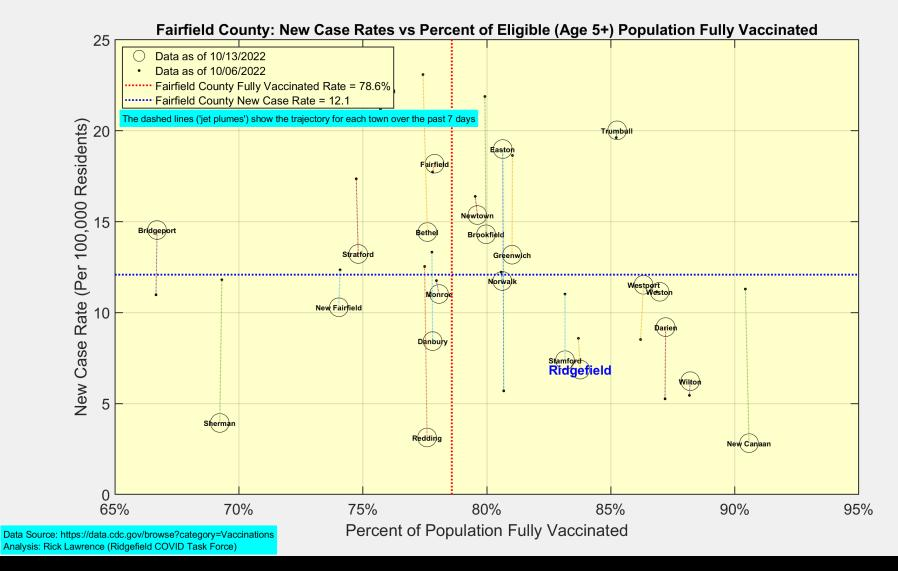


# **Fairfield County: Currently Hospitalized**



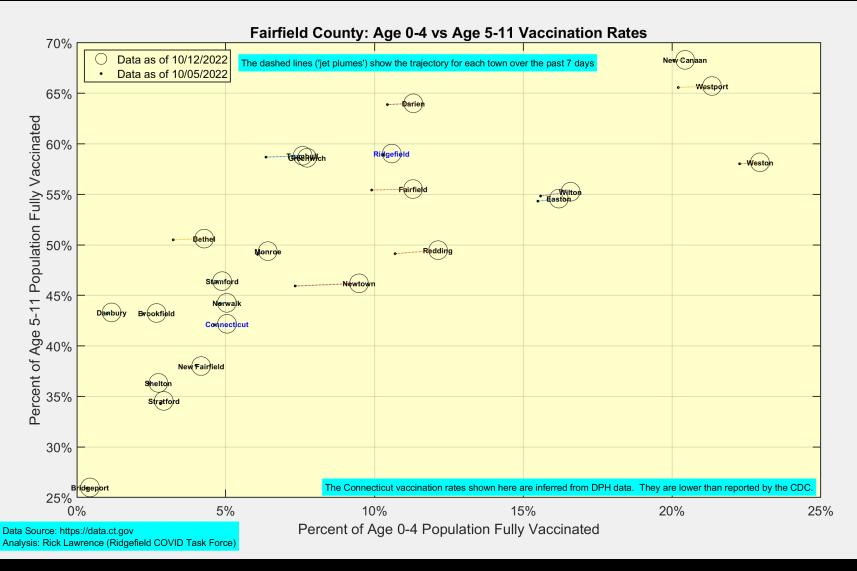


#### **New Case Rates vs Vaccination Rates for Towns in Fairfield County**



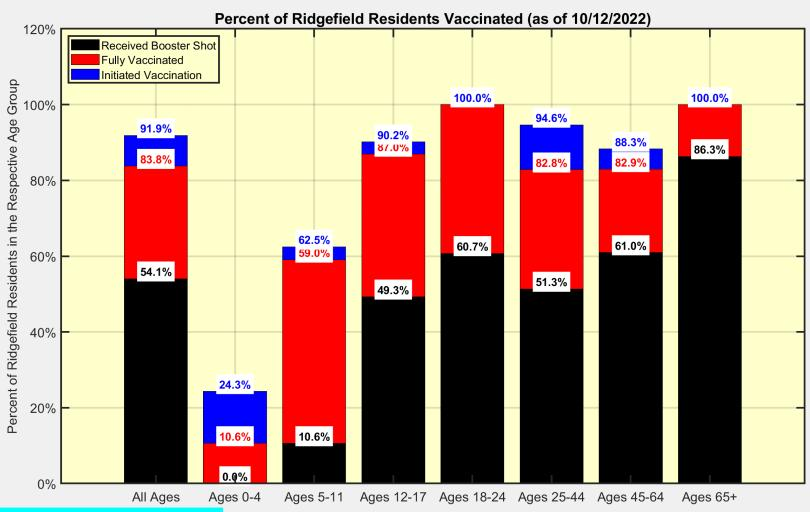


### **Child Vaccination Rates for Towns in Fairfield County**





# **Latest Vaccination Rates for Ridgefield Residents**



Data Source: https://data.ct.gov Analysis: Rick Lawrence (Ridgefield COVID Task Force)

