Ridgefield COVID Summary

Ridgefield COVID-19 Task Force



Data downloaded from https://data.ct.gov/browse?category=Health+and+Human+Services https://covid.cdc.gov/covid-data-tracker/#vaccinations

Wednesday, October 12, 2022

Ridgefield Summary

Ridgefield	Tuesday 10/11/2022	Monday 10/10/2022
Number of New Cases Reported	2	1
New Case Rate (per 100,000 Residents)	7.4	6.9
New Test Rate (per 100,000 Residents)	95.6	98.4
Test Positivity	7.8%	7.0%
Fairfield County	Tuesday 10/11/2022	Monday 10/10/2022
Fairfield County Number of New Cases Reported	Tuesday 10/11/2022 188	Monday 10/10/2022 82
Number of New Cases Reported	188	82
Number of New Cases Reported New Case Rate (per 100,000 Residents)	188 12.2	82 11.2

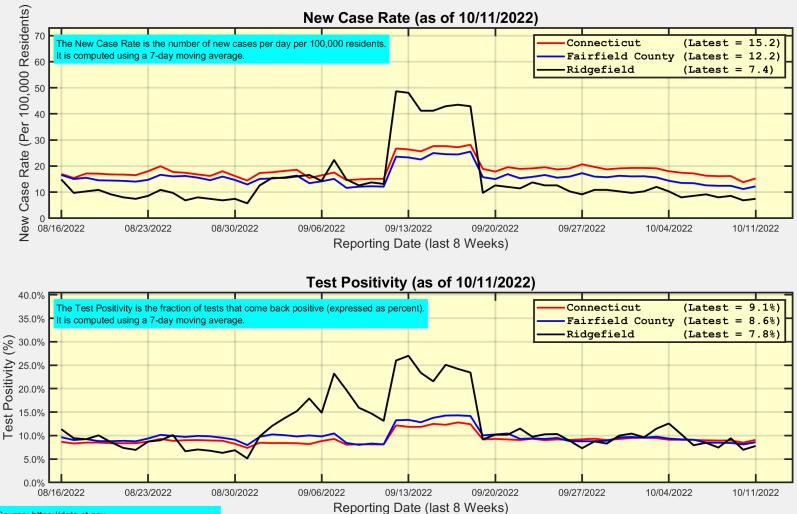
Data Source: https://data.ct.gov. This report reflects data reported to the State through Tuesday 10/11/2022.

The New Case Rate, New Test Rate, and Test Positivity are computed using 7-day moving averages.

These data do not include Covid-19 tests administered at home and hence under-estimate the actual number of cases.



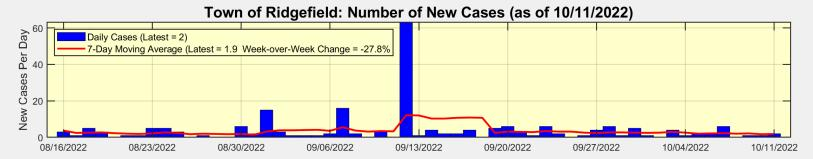
New Case Rates and Test Positivity for Connecticut, Fairfield County, and Ridgefield



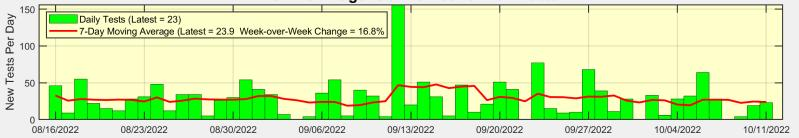
Data Source: https://data.ct.gov Analysis by Rick Lawrence (Ridgefield COVID Task Force)



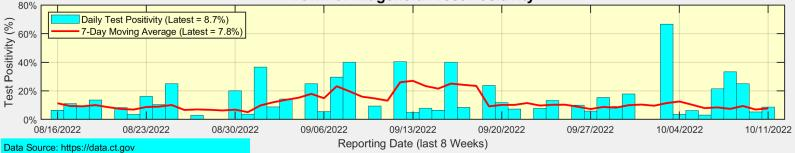
New Cases, New Tests, and Test Positivity for Ridgefield



Town of Ridgefield: Number of New Tests

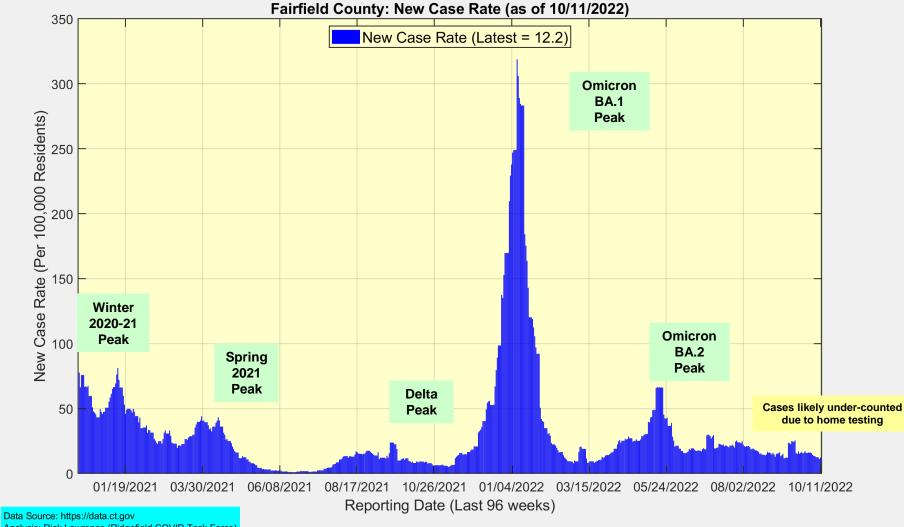






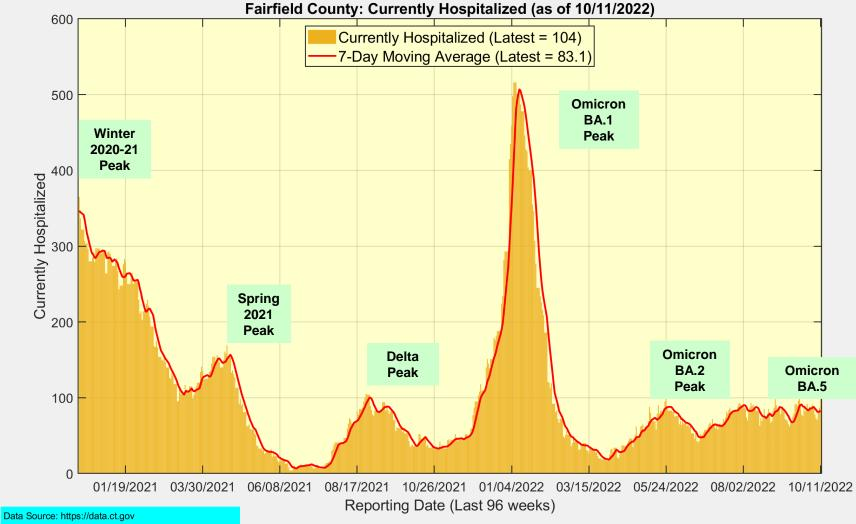


Fairfield County: New Case Rate



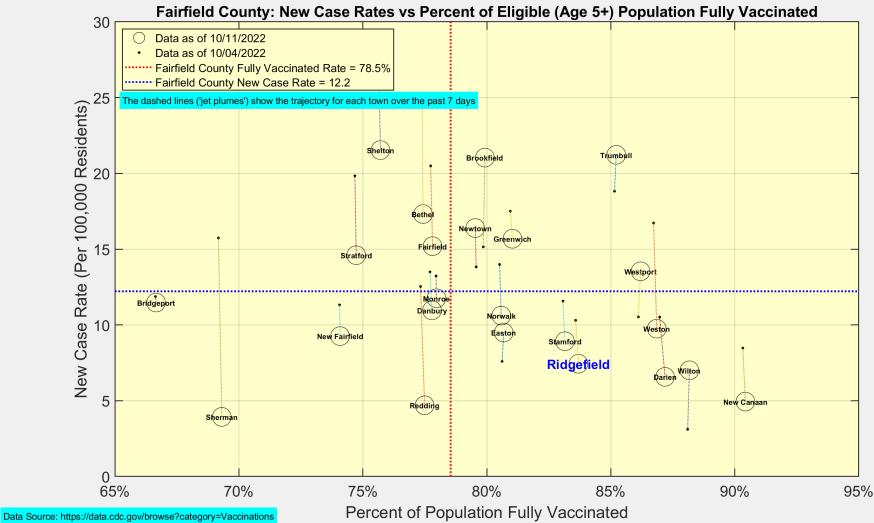


Fairfield County: Currently Hospitalized



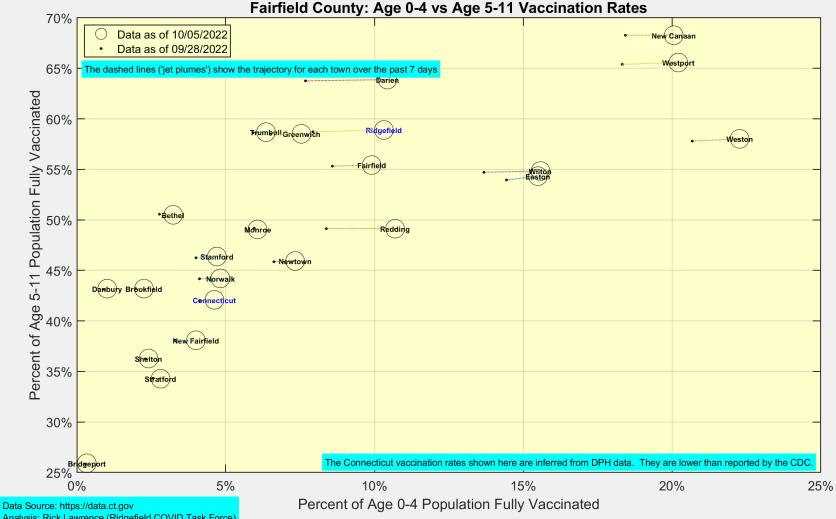


New Case Rates vs Vaccination Rates for Towns in Fairfield County



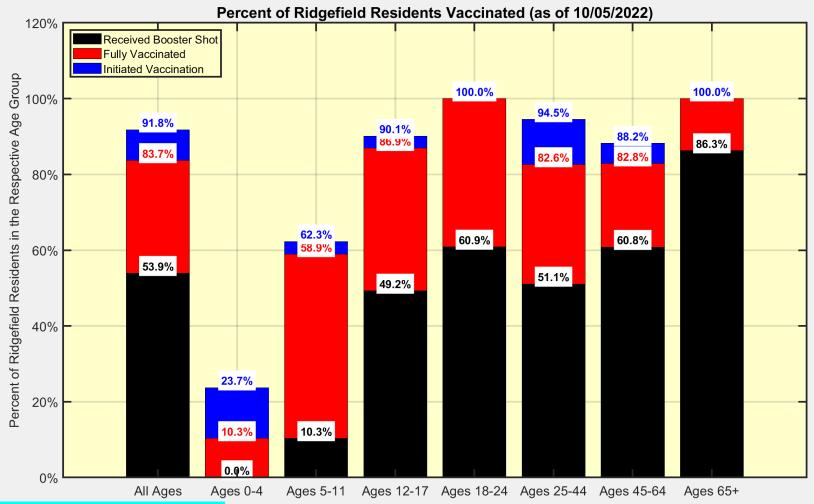


Child Vaccination Rates for Towns in Fairfield County





Latest Vaccination Rates for Ridgefield Residents



Data Source: https://data.ct.gov

