# **Ridgefield COVID Summary**

#### **Ridgefield COVID-19 Task Force**



#### **Data downloaded from**

https://data.ct.gov/browse?category=Health+and+Human+Services https://covid.cdc.gov/covid-data-tracker/#vaccinations

Tuesday, October 11, 2022

### **Ridgefield Summary**

Ridgefield	<b>Monday 10/10/2022</b>	Sunday 10/09/2022
Number of New Cases Reported	1	1
New Case Rate (per 100,000 Residents)	6.9	8.6
New Test Rate (per 100,000 Residents)	98.4	91.0
Test Positivity	7.0%	9.4%
Fairfield County	Monday 10/10/2022	Sunday 10/09/2022
Fairfield County  Number of New Cases Reported	Monday 10/10/2022 82	Sunday 10/09/2022 63
,	,	, , ,
Number of New Cases Reported	82	63
Number of New Cases Reported New Case Rate (per 100,000 Residents)	82 11.2	63 12.4

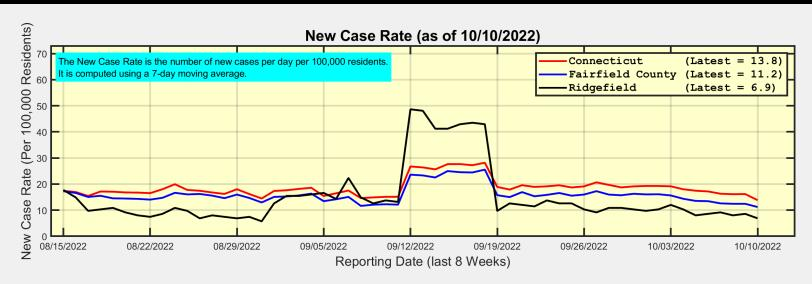
Data Source: https://data.ct.gov. This report reflects data reported to the State through Monday 10/10/2022.

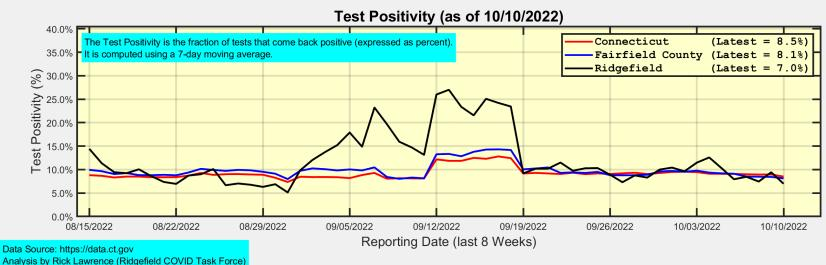
The New Case Rate, New Test Rate, and Test Positivity are computed using 7-day moving averages.

These data do not include Covid-19 tests administered at home and hence under-estimate the actual number of cases.



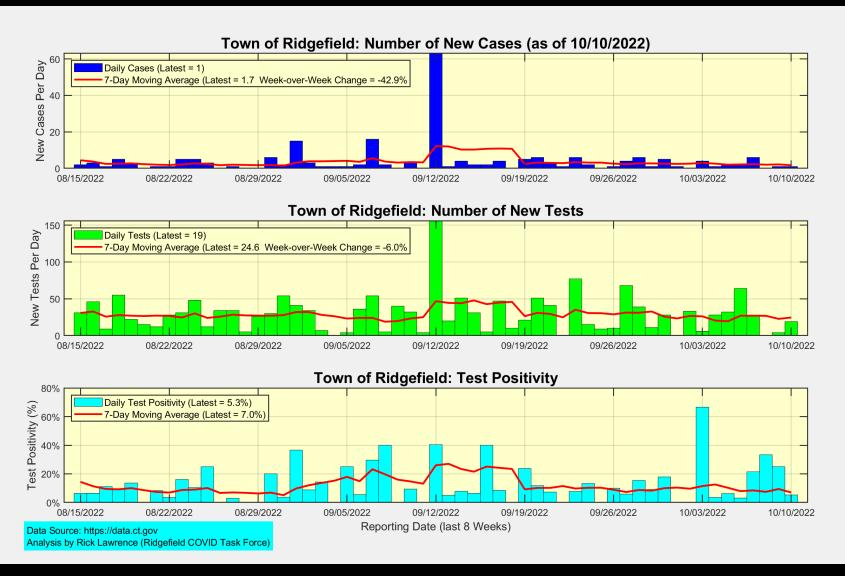
## New Case Rates and Test Positivity for Connecticut, Fairfield County, and Ridgefield



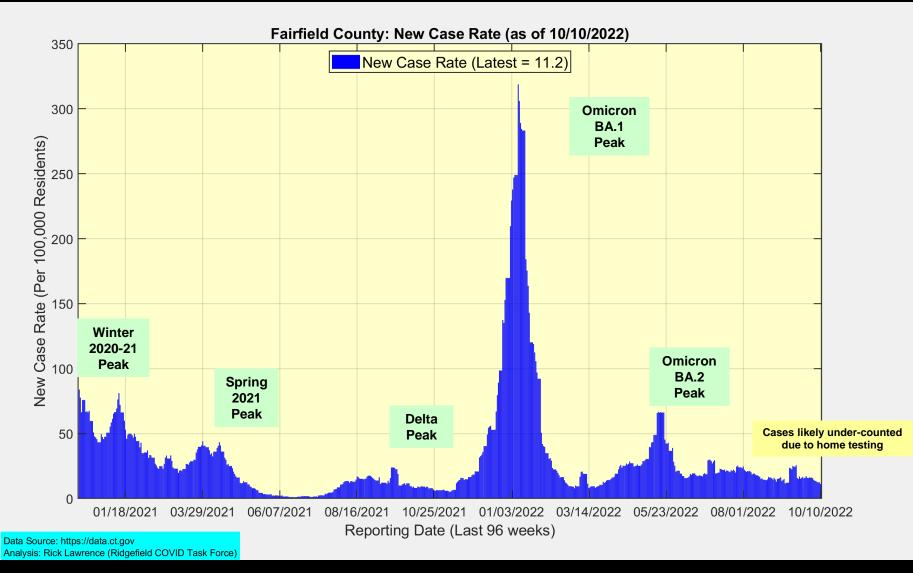




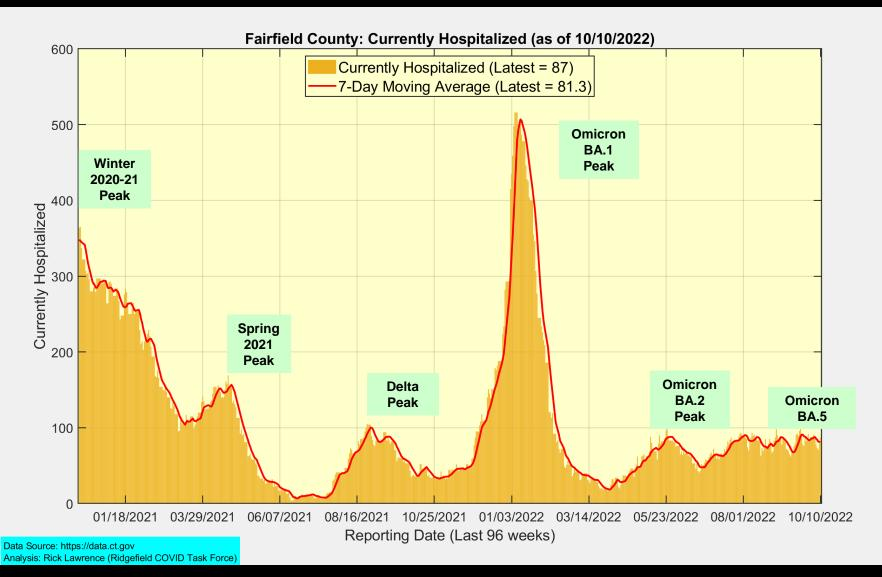
### New Cases, New Tests, and Test Positivity for Ridgefield



# **Fairfield County: New Case Rate**

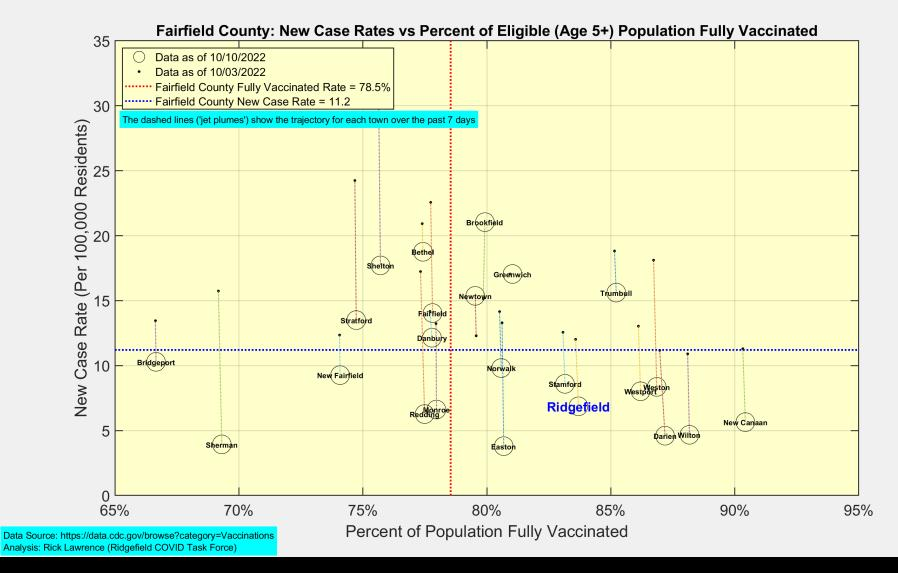


# **Fairfield County: Currently Hospitalized**

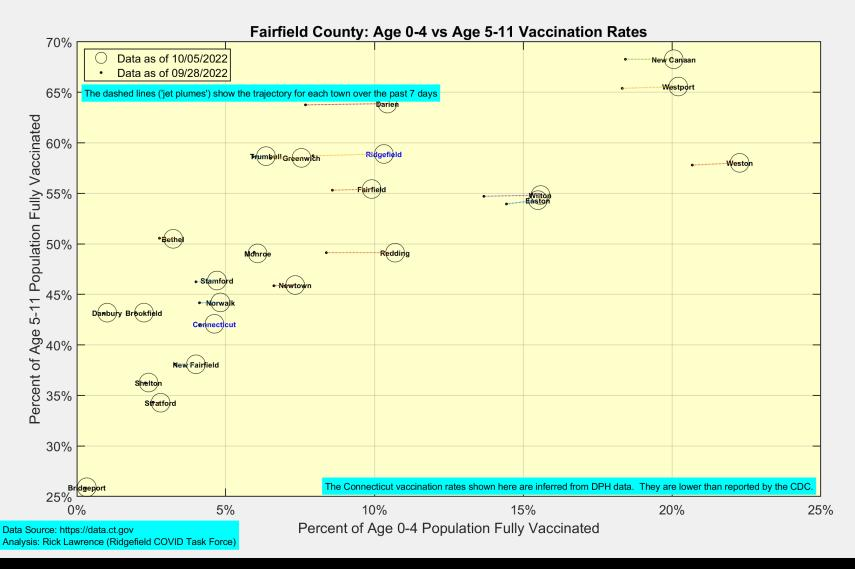




# **New Case Rates vs Vaccination Rates for Towns in Fairfield County**

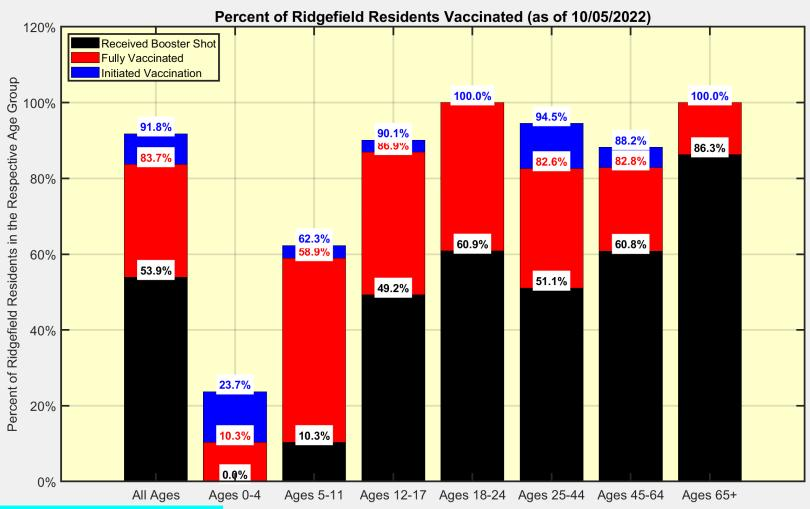


# **Child Vaccination Rates for Towns in Fairfield County**





# **Latest Vaccination Rates for Ridgefield Residents**



Data Source: https://data.ct.gov Analysis: Rick Lawrence (Ridgefield COVID Task Force)

