Ridgefield COVID Summary

Ridgefield COVID-19 Task Force



Data downloaded from https://data.ct.gov/browse?category=Health+and+Human+Services https://covid.cdc.gov/covid-data-tracker/#vaccinations

Monday, October 10, 2022

Ridgefield Summary

Ridgefield	Sunday 10/09/2022	Saturday 10/08/2022
Number of New Cases Reported	1	0
New Case Rate (per 100,000 Residents)	8.6	8.0
New Test Rate (per 100,000 Residents)	91.0	107.6
Test Positivity	9.4%	7.4%
Fairfield County	Sunday 10/09/2022	Saturday 10/08/2022
Fairfield County Number of New Cases Reported	Sunday 10/09/2022 63	Saturday 10/08/2022 81
-		
Number of New Cases Reported	63	81
Number of New Cases Reported New Case Rate (per 100,000 Residents)	63 12.4	81 12.4

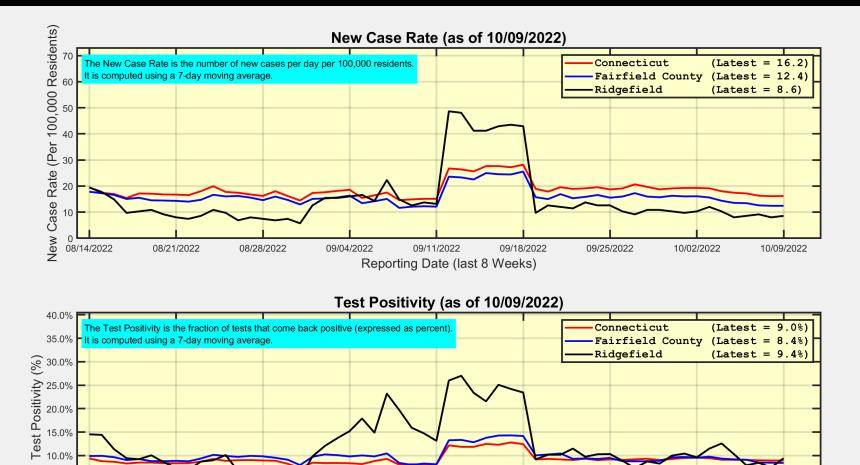
Data Source: https://data.ct.gov. This report reflects data reported to the State through Sunday 10/09/2022.

The New Case Rate, New Test Rate, and Test Positivity are computed using 7-day moving averages.

These data do not include Covid-19 tests administered at home and hence under-estimate the actual number of cases.



New Case Rates and Test Positivity for Connecticut, Fairfield County, and Ridgefield



09/11/2022

Reporting Date (last 8 Weeks)

Data Source: https://data.ct.gov Analysis by Rick Lawrence (Ridgefield COVID Task Force)

08/21/2022

08/28/2022

5.0%

08/14/2022



09/04/2022

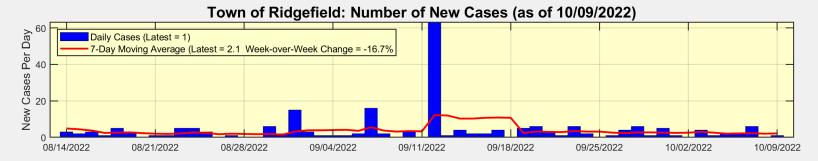
09/18/2022

09/25/2022

10/02/2022

10/09/2022

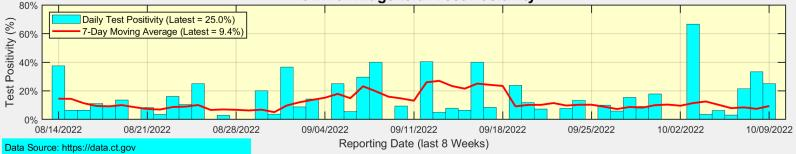
New Cases, New Tests, and Test Positivity for Ridgefield



Town of Ridgefield: Number of New Tests

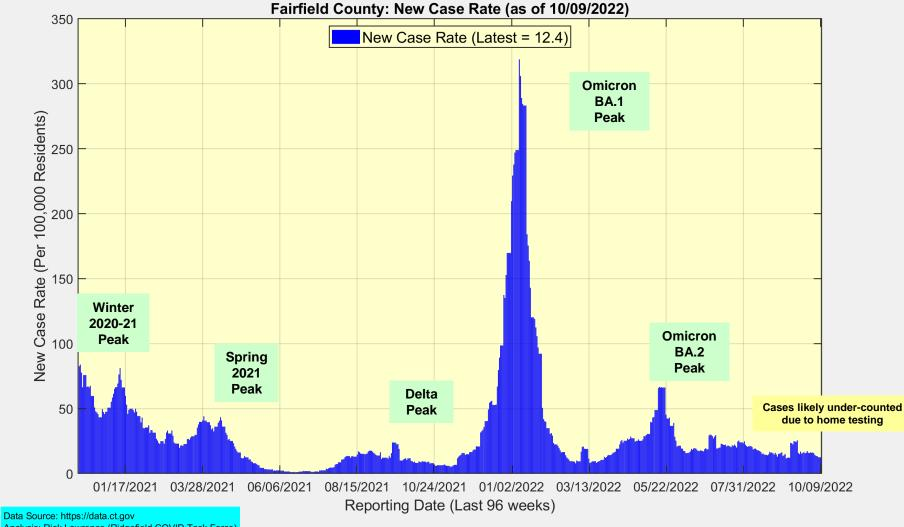






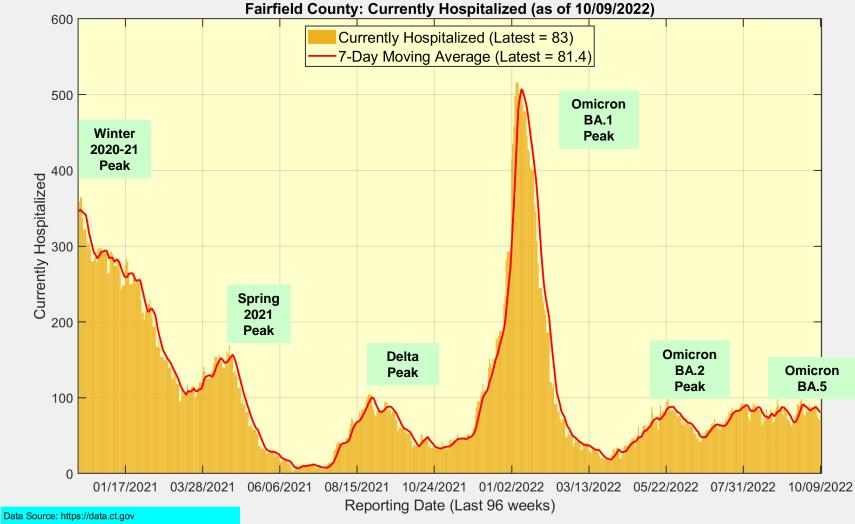


Fairfield County: New Case Rate



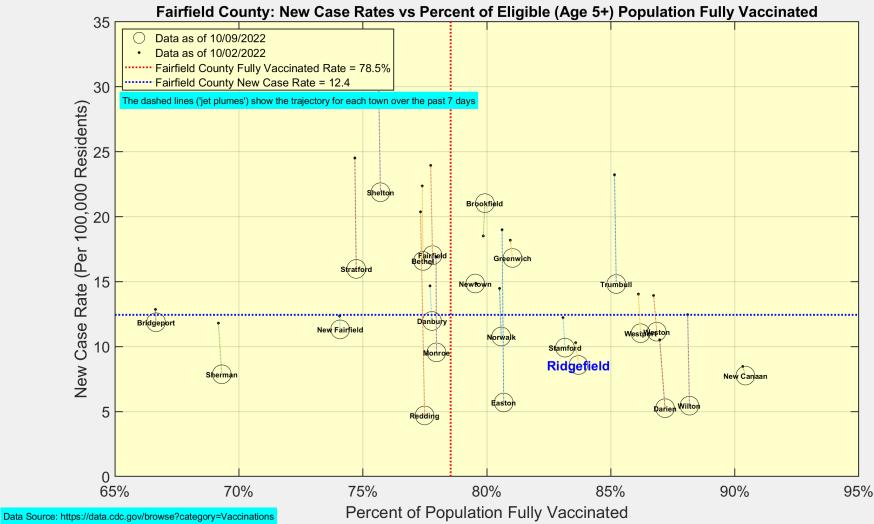


Fairfield County: Currently Hospitalized



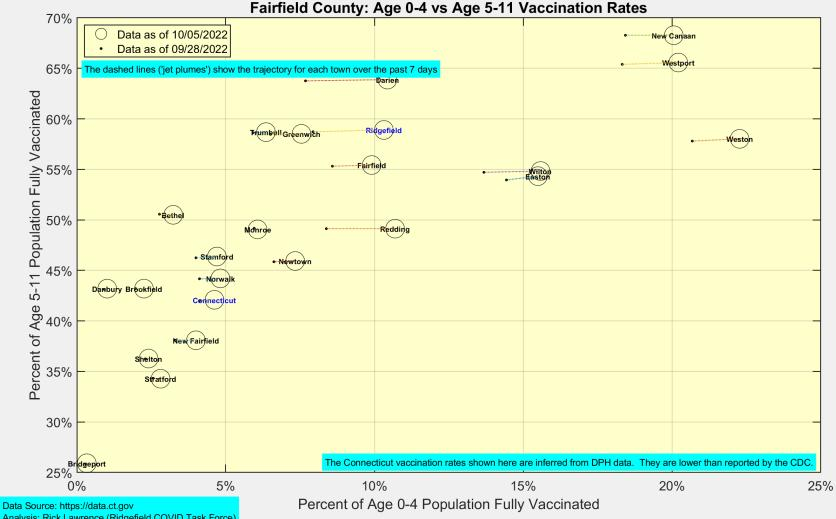


New Case Rates vs Vaccination Rates for Towns in Fairfield County



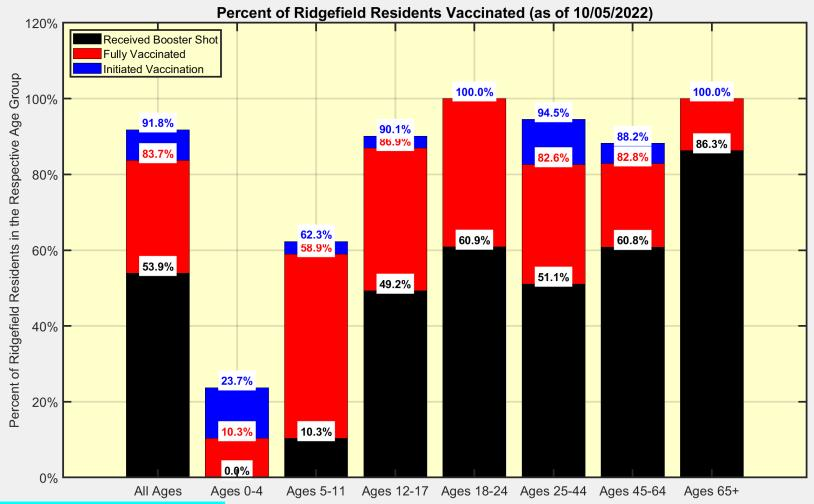


Child Vaccination Rates for Towns in Fairfield County





Latest Vaccination Rates for Ridgefield Residents



Data Source: https://data.ct.gov

