# **Connecticut Vaccination Summary**

#### **Ridgefield COVID-19 Task Force**



## **Data downloaded from**

https://covid.cdc.gov/covid-data-tracker/#vaccinations

Monday, February 22, 2021

## **Connecticut Vaccination Summary**

Monday, February 22, 2021

Connecticut ranks #5 among states in percent of population receiving at least one dose.

- 1 Connecticut ranks #6 in administered doses as percent of population.
- 2 Connecticut ranks #6 in delivered doses as percent of population.
- 3 Connecticut ranks #14 in administered doses as percent of delivered doses.



# **Connecticut and US Vaccination Summary**

Connecticut (as of Monday February 22, 2021)	Cumulative	Daily
Doses Delivered	984,275	16,194
Doses Administered	882,777	26,009
Percent of Population Who Have Received First Dose Only	9.22%	
Percent of Population Who Have Received Second Dose	7.77%	
Percent of Population Who Have Received At Least One Dose	16.99%	
Connecticut Rank Among 50 States and DC	5	

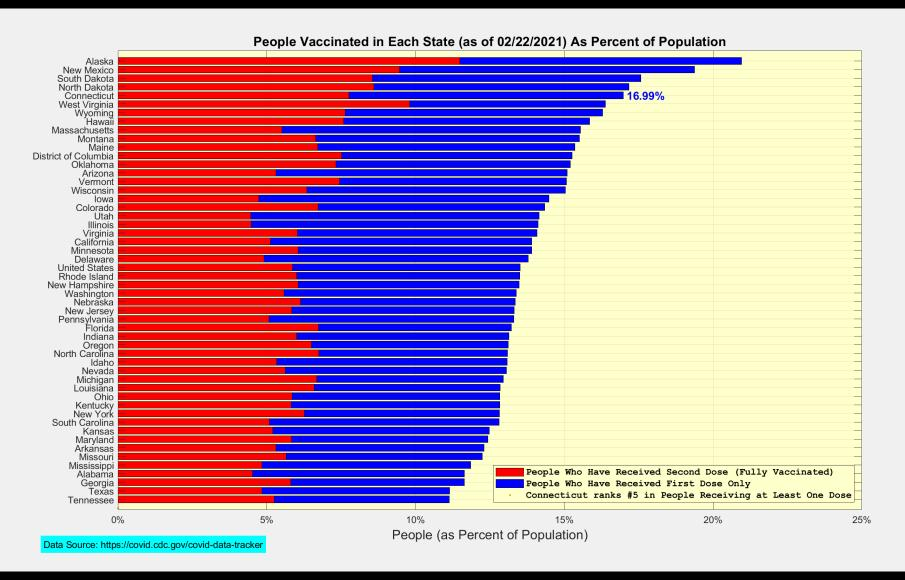
United States (as of Monday February 22, 2021)	Cumulative	Daily
Doses Delivered	75,205,940	643,518
Doses Administered	64,177,474	1,411,640
Percent of Population Who Have Received First Dose Only	7.64%	
Percent of Population Who Have Received Second Dose	5.87%	
Percent of Population Who Have Received At Least One Dose	13.52%	

Data Source: https://covid.cdc.gov/covid-data-tracker/#vaccinations.

The Daily numbers are the most recent 7-day moving averages.

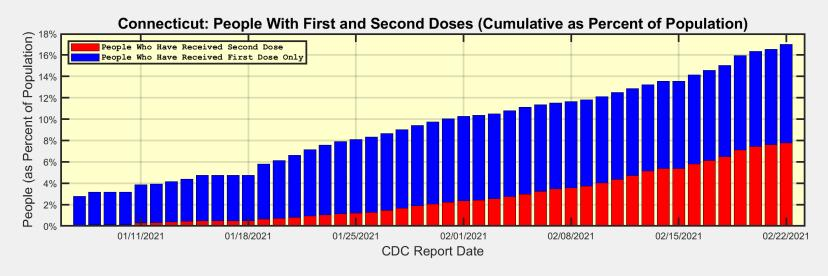


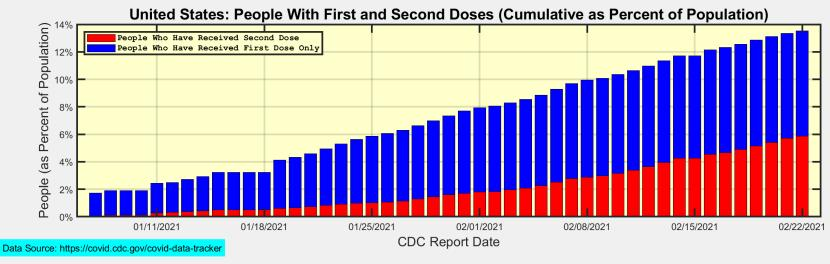
## People Vaccinated in Each State as Percent of Population





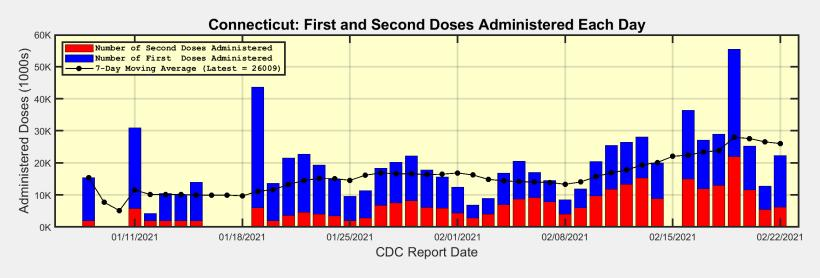
#### **People who have received First and Second Doses (Cumulative)**

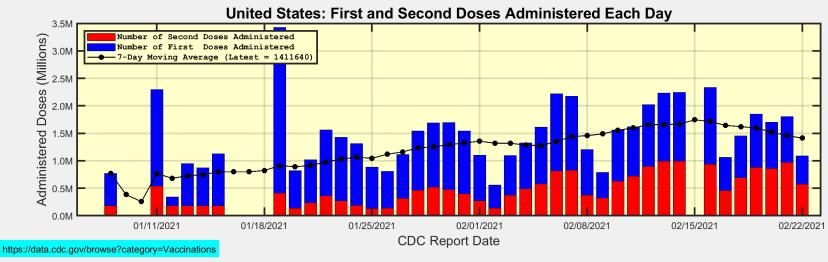






## First and Second Doses Administered Each Day







# When might Connecticut Reach Herd Immunity?

